

BookMyShow (E-Commerce)

BookMyShow is India's biggest online movie and events ticketing brand. The website caters to ticket sales for movies, events, etc via the online platform.

All Pages

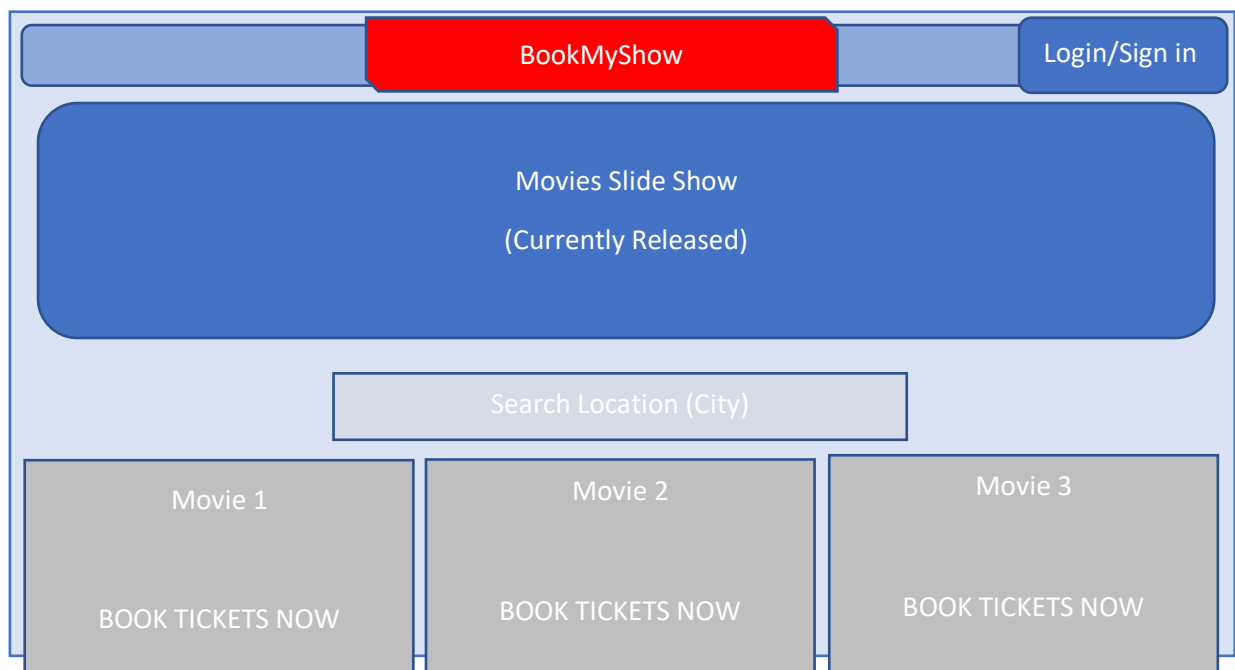
1) Home Page

Navigation bar (on top)

- Company name (BookMyShow)
- Avatar button (login/signup)

Body ()

- Slide Show of Current Movies
- Location selection (City)
- Select movie ()



2) Page 2

Body () Navigation Bar (on Top)

- Select Date

Body ()

- Select Theatre
- Select Show Timings

The UI mockup consists of a yellow rectangular container. At the top, there is a rounded rectangle containing four grey buttons labeled 'DAY 1', 'DAY 2', 'DAY 3', and 'DAY 4'. Below this, there are three stacked grey rectangular boxes. Each box contains the text 'Theatre 1', 'Theatre 2', and 'Theatre 3' respectively, followed by the text 'Timing: 00:00, 00:00, 00:00'.

3) Theatre Template

- Select Type of Seats (Classic/Prime)
- Select No. of Seats
- Select Seat Position (View template and then select)
- Display the grand total (which user has to pay)

The UI mockup is a dark grey rectangular area. At the top, there is a blue button labeled 'Select Seat type'. Below this is a light blue trapezoidal shape labeled 'Screen'. Under the screen is a grid of 18 blue square buttons arranged in three rows of six. To the right of the grid is an orange rounded rectangle labeled 'Total amount'.

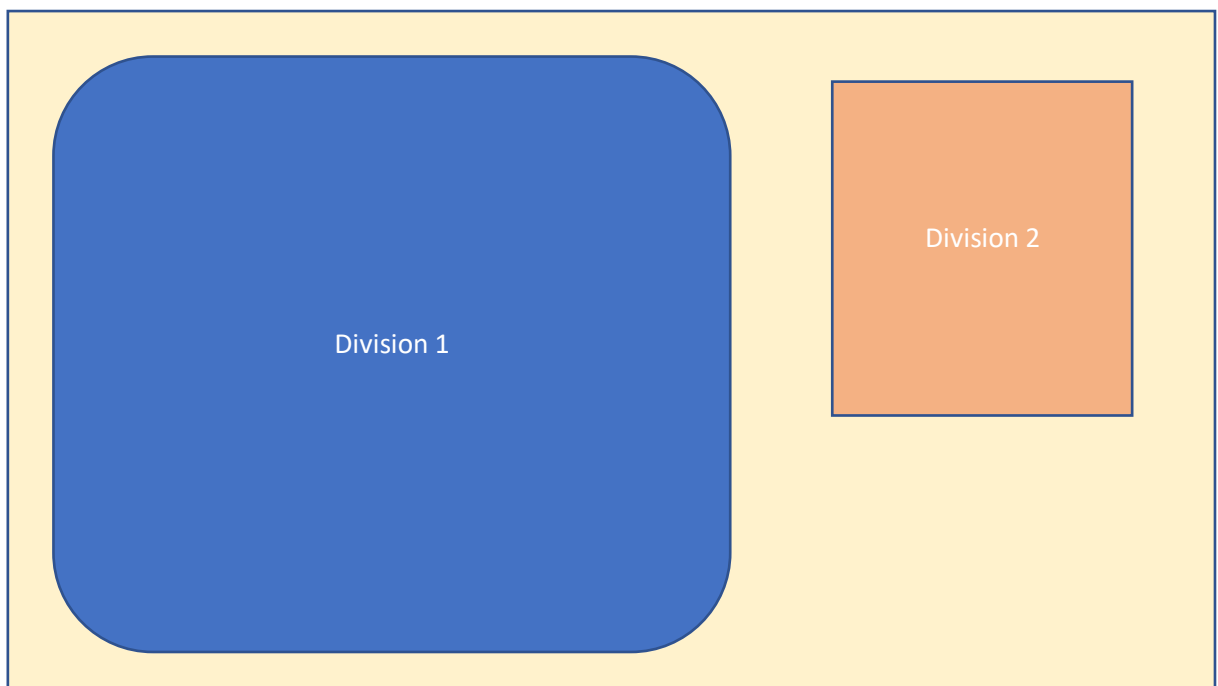
4) Payment gateway

Division 1

- Form (Full Name & E-mail)
- Card Accepted (eg. Visa, MasterCard, etc)
- Card Number (eg. 1111-2222-3333-4444)
- Month of Expiry
- Year of Expiry
- CVV (eg. 123)

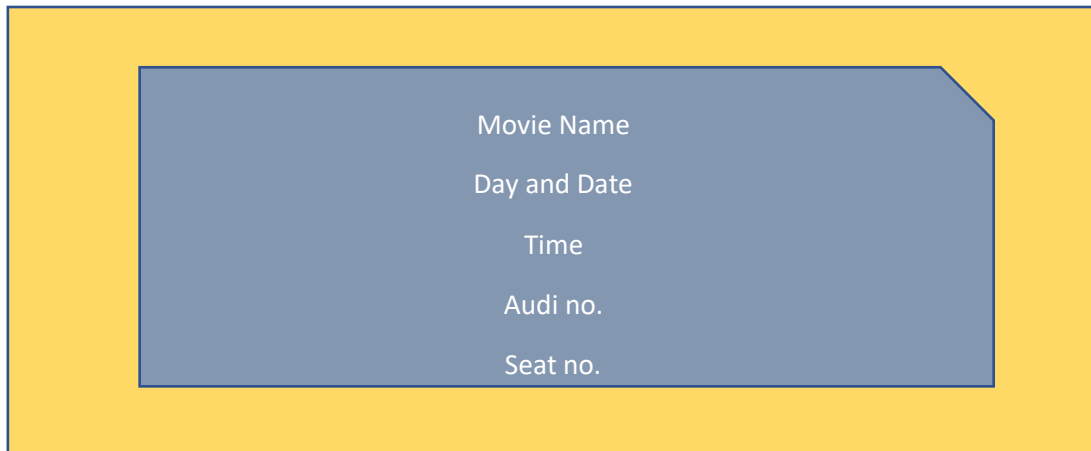
Division 2

- Cart
- No. of Tickets
- Grand Total
- Discount offers if available
- Pay (Final Payment)



5) Ticket Generated

- View Ticket (with all the details)



Technologies used

Frontend:

- HTML
- CSS
- bootstrap
- Reactjs

Backend:

- Nodejs,expressjs
- Json web tokens

Database:

- mongoDB

version-controller:

- GITHUB

Text-editor:

- Visual-studio code

