

OVERVIEW

1K

Total Claims

52,75K

Average Claim Amount

24,7%

Fraud Rate

1,3K

Average Premium

7,4M

Injury Claims

7,4M

Property claims

incident_date

2015/01/01 2015/03/01



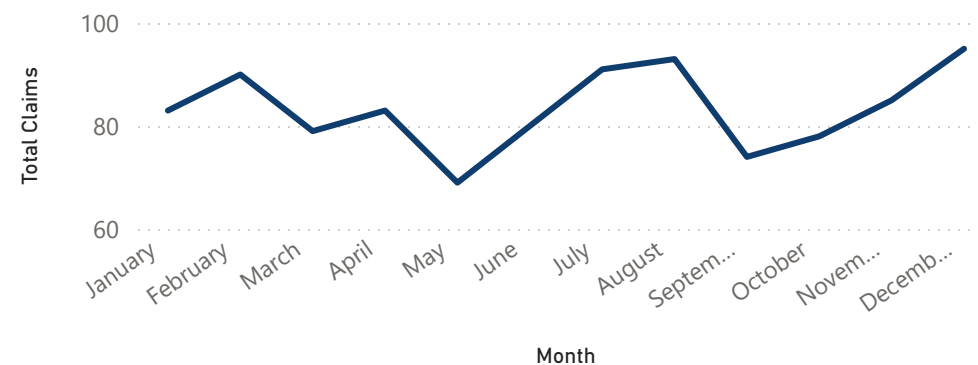
incident_type

- ☐ Multi-vehicle Collision
- ☐ Parked Car
- ☐ Single Vehicle Collision
- ☐ Vehicle Theft

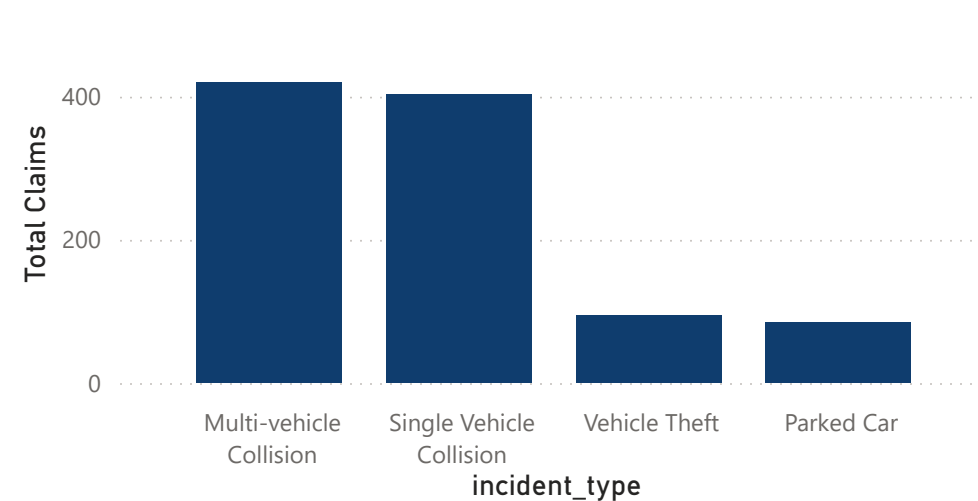
incident_state

- ☐ NC
- ☐ NY
- ☐ OH
- ☐ PA
- ☐ SC
- ☐ VA
- ☐ WV

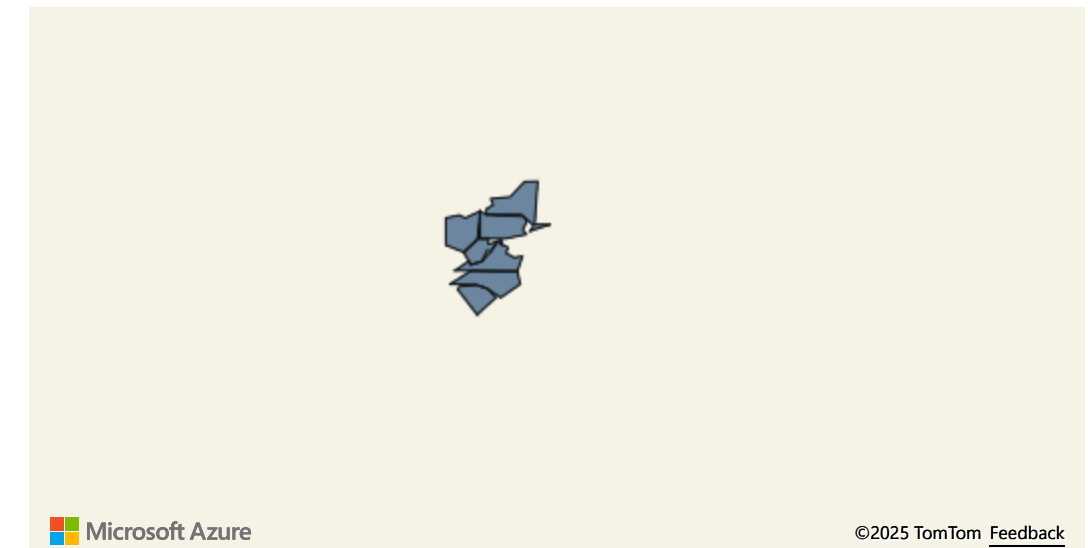
Total Claims by Month



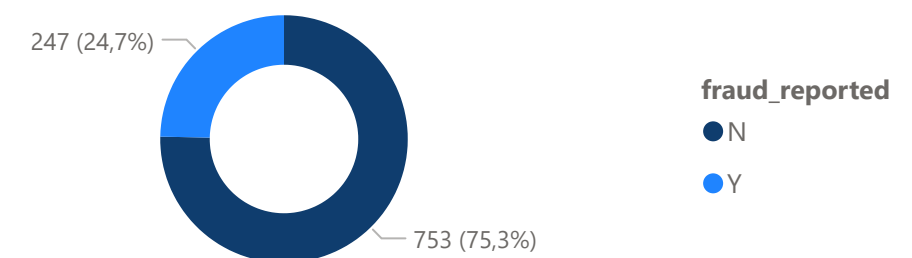
Total Claims by incident_type



incident_state



Total Claims by fraud_reported



CLAIMS ANALYSIS

52,75M

Sum of total_claim_am...

7391K

Sum of property_claim

7428K

Sum of injury_claim

52,75K

Average Claim Amount

incident_date

2015/01/01 2015/03/01



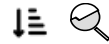
incident_type

- ☐ Multi-vehicle Collision
- ☐ Parked Car
- ☐ Single Vehicle Collision
- ☐ Vehicle Theft

incident_type, collision_type

- ☒ Multi-vehicle Collision
- ☒ Parked Car
- ☒ Single Vehicle Collision
- ☒ Vehicle Theft

Total Claims by incident_type and insured_sex

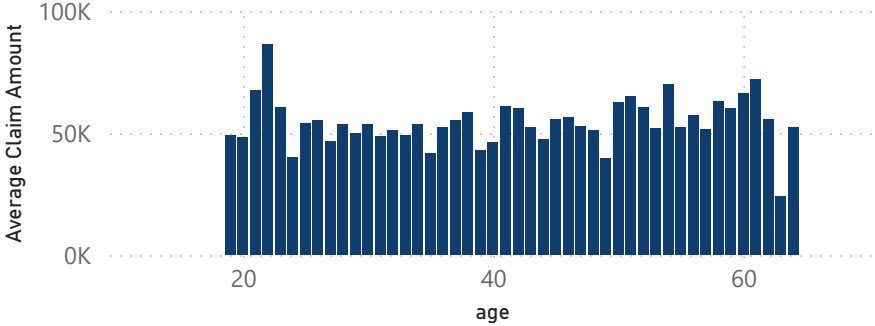


insured_sex	incident_type			
	Multi-vehicle Collision	Single Vehicle Collision	Vehicle Theft	Parked Car
MALE	196	181	50	36
FEMALE	223	222	44	48

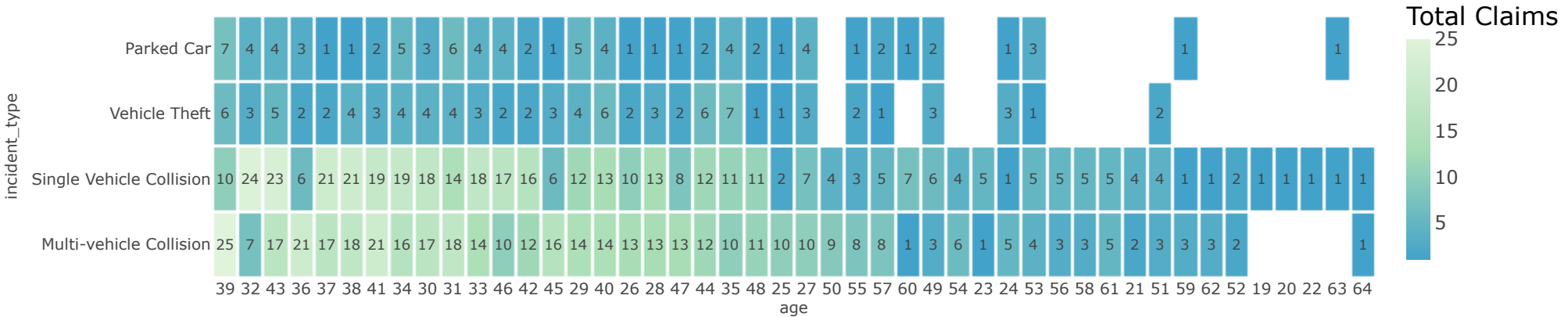
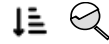
Total Claims



Average Claim Amount by age



Total Claims by age and incident_type



Affordability

incident_state

NC

NY

OH

PA

SC

VA

WV

Year and Month

▼

○ 2015

>

○ January

>

○ February

>

○ March

>

○ April

>

○ May

>

○ June

>

○ July

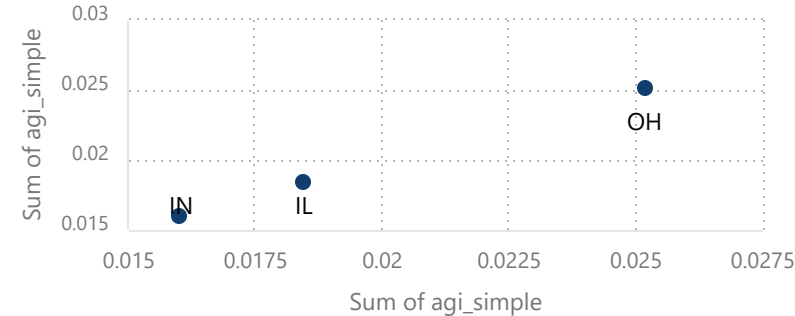
% in Top Decile

8,70

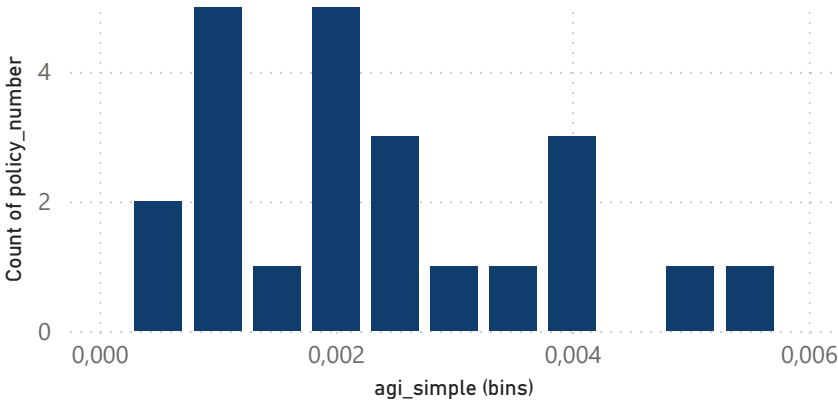
Average AGI

0,06

Sum of agi_simple and Sum of agi_simple by policy_state

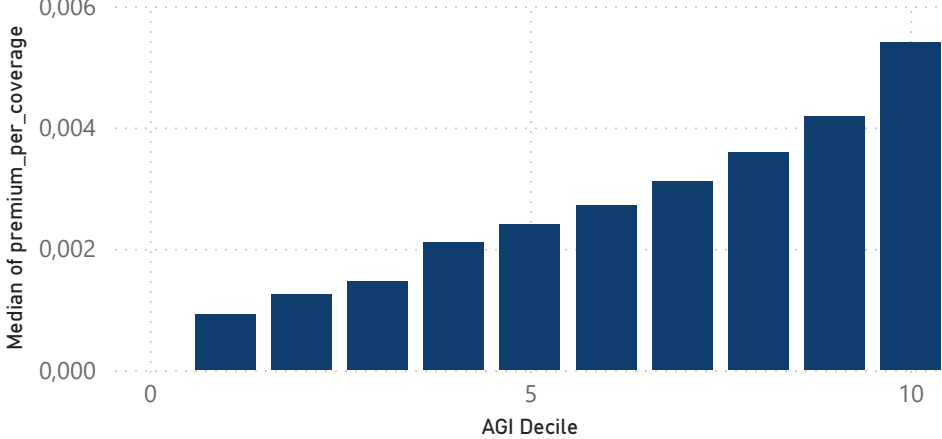


Count of policy_number by agi_simple (bins)



policy_state	policy_number	AGi Simple	Annual policy premium	Policy deductible
OH	116645	0,00	1 255,62	2000
IL	227811	0,00	1 415,74	2000
OH	430794	0,00	1 486,04	2000
IL	476923	0,00	1 219,04	2000
IN	533941	0,00	1 618,65	2000
IL	594783	0,00	1 299,18	500
OH	699044	0,00	1 266,92	2000
OH	783494	0,01	1 537,07	500
IN	914815	0,01	1 706,79	500
IL	992145	0,00	1 075,18	2000
Total		0,00	13 880,23	15500

Median of premium_per_coverage by AGI Decile



Incident-Type Severity

Year, Quarter, Month, Day

- ^ 2015
- Qtr 1
- Qtr 2
- Qtr 3
- Qtr 4

incident_state

NC

NY

OH

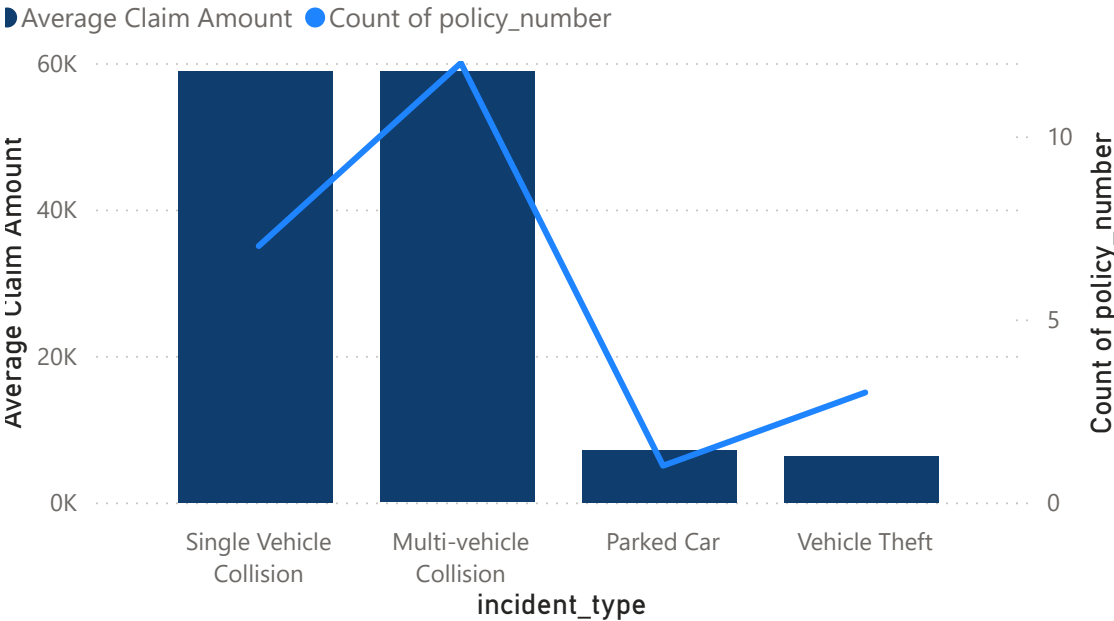
PA

SC

VA

WV

Average Claim Amount and Count of policy_number by incident_type



⚠ This visual type is being retired soon. Upgrade now to avoid... Upgrade map


Sum of total_claim_amount by policy_state and incident_type



incident_type	Average Claim Amount	Median of total_claim_amount	Min of total_claim_amount	Max of total_claim_amount
Multi-vehicle Collision	58 840,00	61 285,00	36 700,00	79 750,00
Parked Car	7 110,00	7 110,00	7 110,00	7 110,00
Single Vehicle Collision	58 917,14	53 640,00	43 230,00	82 170,00
Vehicle Theft	6 370,00	6 930,00	5 100,00	7 080,00
Total	49 770,43	51 570,00	5 100,00	82 170,00

Build visuals with your data

Select or drag fields from the **Data** pane onto the report canvas.



Build visuals with your data

Select or drag fields from the **Data** pane onto the report canvas.

