

Total Matches	Total Runs	Total Balls	Season	Team
835	261K	199K	All	All



Toss Deision

Team	bat	field
SRH	48	57
RR	34	58
RCB	27	69
PBKS	26	59
MI	45	66
LSG	2	5
KKR	33	70
GT	4	6
DC	33	72
CSK	52	53

Average Score by Teams by Innings

● M Avg1stInnScore

● M Avg2ndInnScore

Comparison of Team Win

Runs Scored by Team

Extra Runs

Extras by Teams



striker

RG Sharma

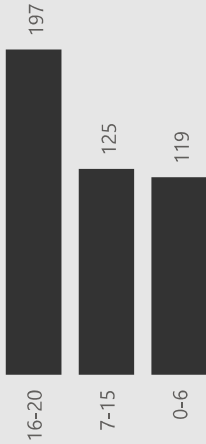
RG Sharma

205	5678	27.70
Innings	Runs	Average
132.05	109	37
StrikeRate	Highest Score	50's
1	486	226
100's	4's	6's

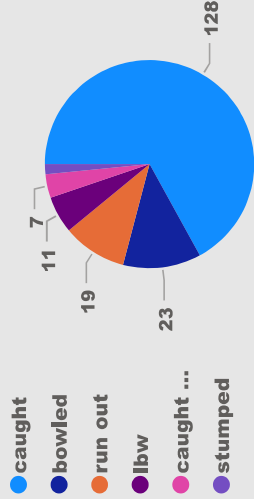
Innings

1	2
---	---

StrikeRate by Overs




Wicket Type



Parameter

- ☒ Matches
- ☐ Runs
- ☐ Average
- ☐ Strike Rate
- ☐ Highest Score
- ☐ 4's
- ☐ 6's
- ☐ 50's



Matches by Year

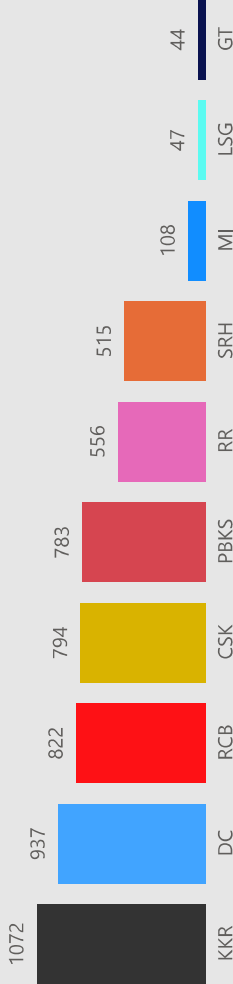
Has a strike rate of over **132.05** in death overs.

Plays with a dot ball percentage of **38.40**

Scores **58.05** % of his runs by Boundaries

Has scored most Runs **1072** against **KKR** with highest score of **109**

Runs Scored Against Teams



Bowler		Select all	CSK	DC	GT	KKR	LSG	MI	PBKS	RCB	RR	SRH
DJ Bravo	>	>										
DJ Bravo	Economy Rate by Overs Bins											
138	Bowls 12.31 % Dot Balls in Death Overs											
Matches	Has Taken 3 or more Wickets 0 Times											
2828	Takes 63.91 % of his Wickets in Death Overs											
Balls	Has Best Economy Rate 5.75 Against GT											
3784												
Runs												
133												
Wickets	Wickets by Dismissal Kind											
21.26	<div>caught and ... 8</div> <div>bowled 14</div> <div>run out 22</div> <div>caught 131</div>											
StrikeRate	Wickets by Team											
8.03	<div>24</div> <div>23</div> <div>23</div> <div>22</div> <div>22</div> <div>21</div> <div>15</div> <div>4</div> <div>3</div> <div>2</div> <div>SRH</div> <div>DC</div> <div>PBKS</div> <div>KKR</div> <div>MI</div> <div>RCB</div> <div>RR</div> <div>GT</div> <div>CSK</div> <div>LSG</div>											
Economy	Matches by Year											
28.45	<div>Category</div> <div>Matches</div> <div>Wickets</div> <div>Economy</div> <div>Bowling Strike ...</div> <div>Bowling Average</div>											
Average	<div>0</div> <div>5Wkts</div>											
	<div>9</div> <div>11</div> <div>10</div> <div>5</div> <div>16</div> <div>16</div> <div>16</div> <div>12</div> <div>11</div> <div>10</div> <div>2008</div> <div>2010</div> <div>2014</div> <div>2016</div> <div>2018</div> <div>2020</div> <div>2022</div>											