

Blinkit

India's Last Minute App

Filter Panel

Outlet Location

All

Outlet Size

All

Item Type

All

Clear all slicers

\$1.20M

TOTAL SALES



\$141

AVG SALES



8523

NO OF ITEMS



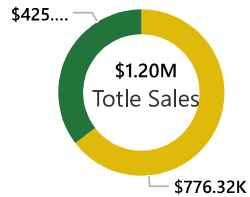
3.9

AVG RATINGS



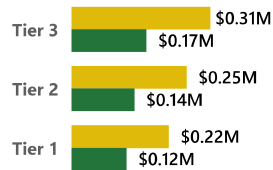
FAT CONTENT

Low Fat Regular



FAT BY OUTLET

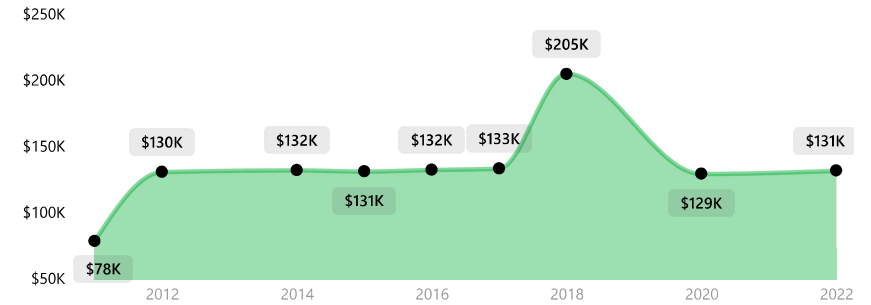
Low Fat Regular



ITEM TYPE

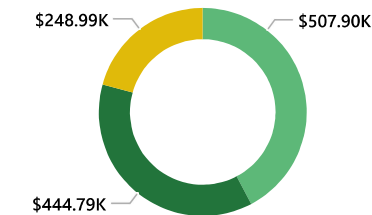


Outlet Establishment Year

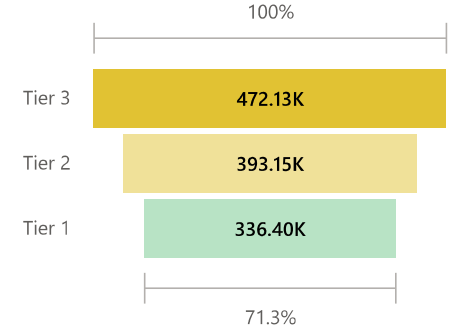


OUTLET SIZE

Medium Small High



OUTLET LOCATION



OUTLET TYPE

Outlet Type	Total Sales	No of Items	Avg Sales	Avg Rating	Item Visibility
Supermarket Type1	\$787.55K	5577	\$141	3.9	338.65
Grocery Store	\$151.94K	1083	\$140	3.9	113.57
Supermarket Type2	\$131.48K	928	\$142	3.9	56.62
Supermarket Type3	\$130.71K	935	\$140	3.9	54.80