

Credit Card Transaction Report

Revenue

57M

Transaction
Amt

46M

Total
Interest

8M

Transaction
Count

667K

card_category	Sum of Revenue	Sum of total_trans_amt	Sum of interest_earned
---------------	----------------	------------------------	------------------------

Blue	47188612	37840749	6614173
------	----------	----------	---------

Gold	2533682	2091362	384755
------	---------	---------	--------

Platinum	1135608	953314	161629
----------	---------	--------	--------

Silver	5659109	4647596	821923
--------	---------	---------	--------

Total	56517011	45533021	7982480
-------	----------	----------	---------

Q4

Q3

Q2

Q1

Week_Start_Date

All

F

M

Gold

Silver

Blue

Platinum

Lower Mid

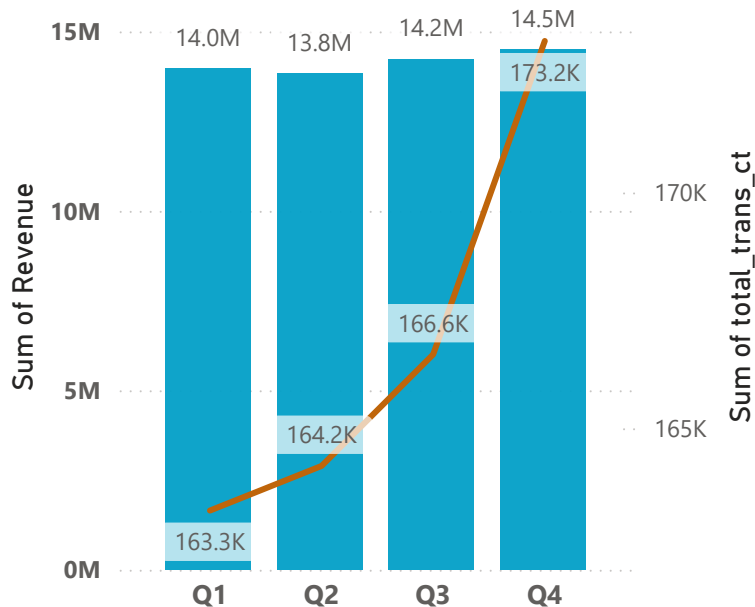
Higher Mid

Low

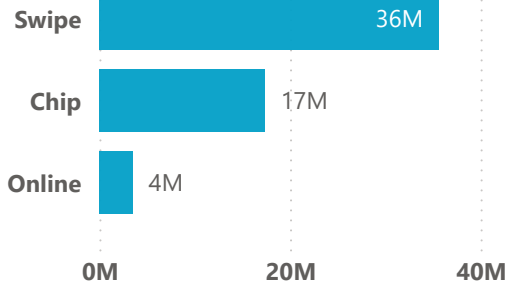
High

QTR Revenue and Total Trans Count

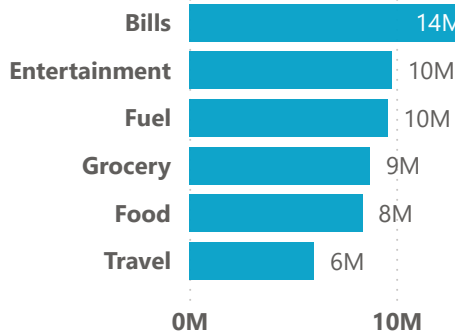
Sum of Revenue Sum of total_trans_ct



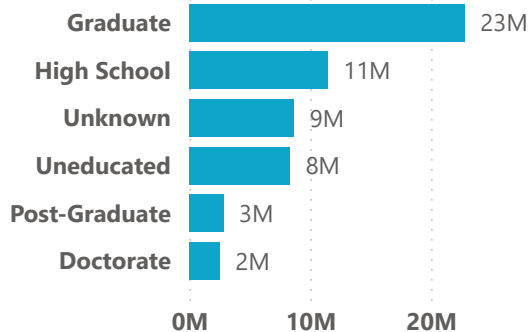
Revenue by Use chip



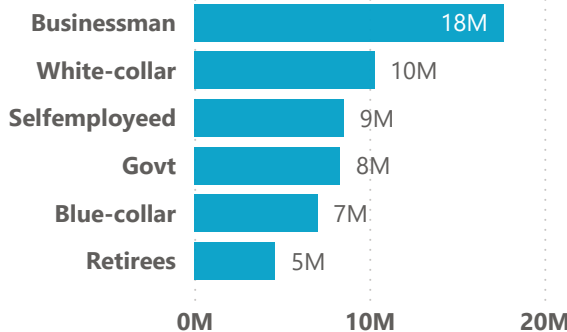
Revenue by Expenditure Type



Revenue by Education Level



Revenue by Customer Job



Revenue by Card Type

