

Super Market Sales Report

ELECTRONICS

FASHION

FOOD AND BEVRAGES

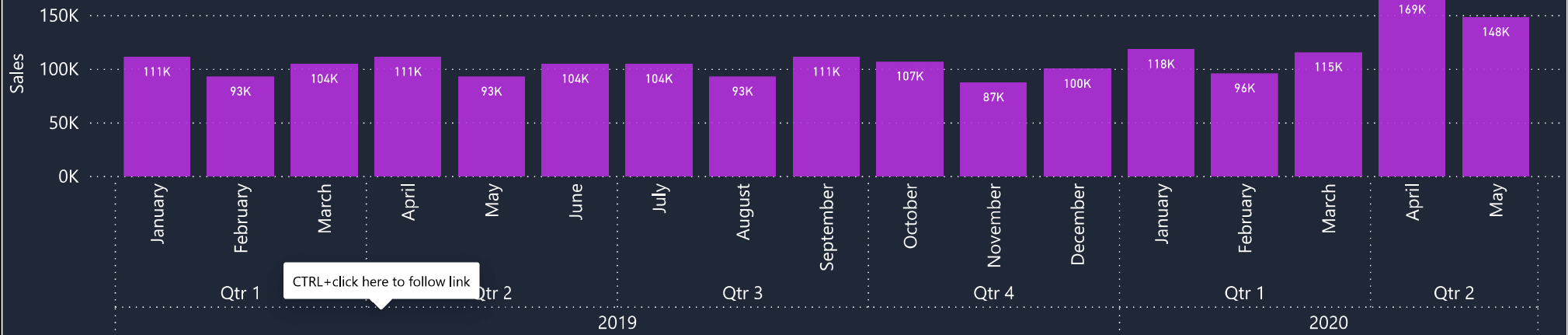
HEALTH AND BEAUTY

HOME AND LIFESTYLE

SPORTS AND TRAVEL

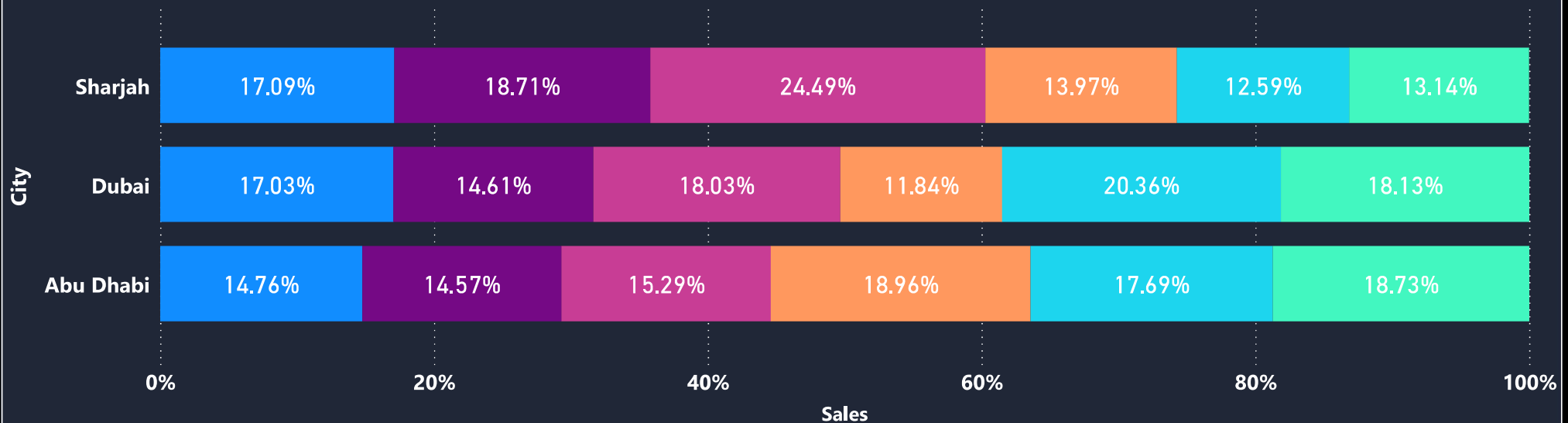
SUMMARY

Sales by Year, Quarter and Month



Sales by City and Product Line

Product Line ● Electronic accessories ● Fashion accessories ● Food and beverages ● Health and beauty ● Home and lifestyle ● Sports and travel

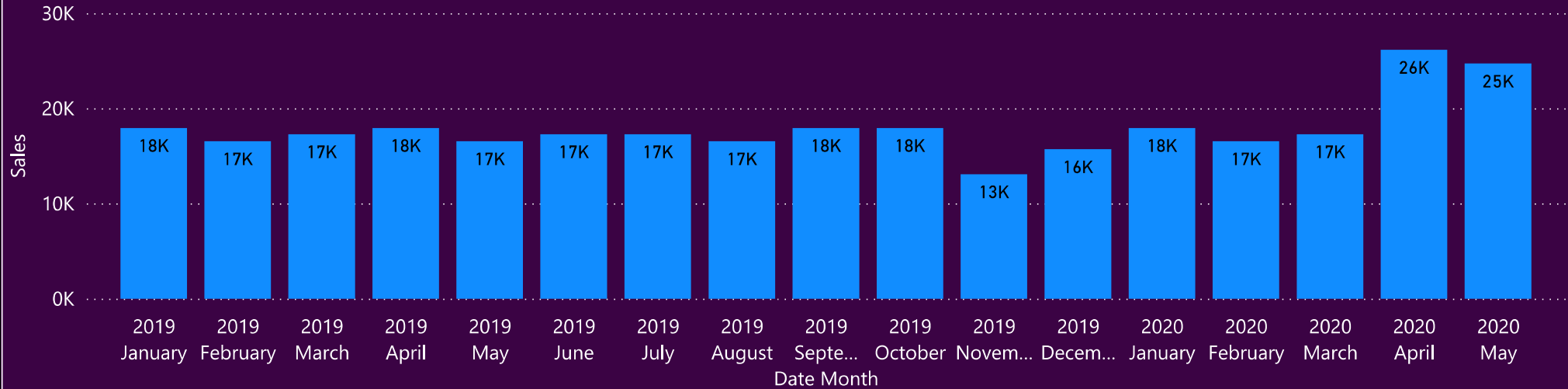




Electronics Accessories

Sales by Year, Month and Product Line

Product Line • Electronic accessories



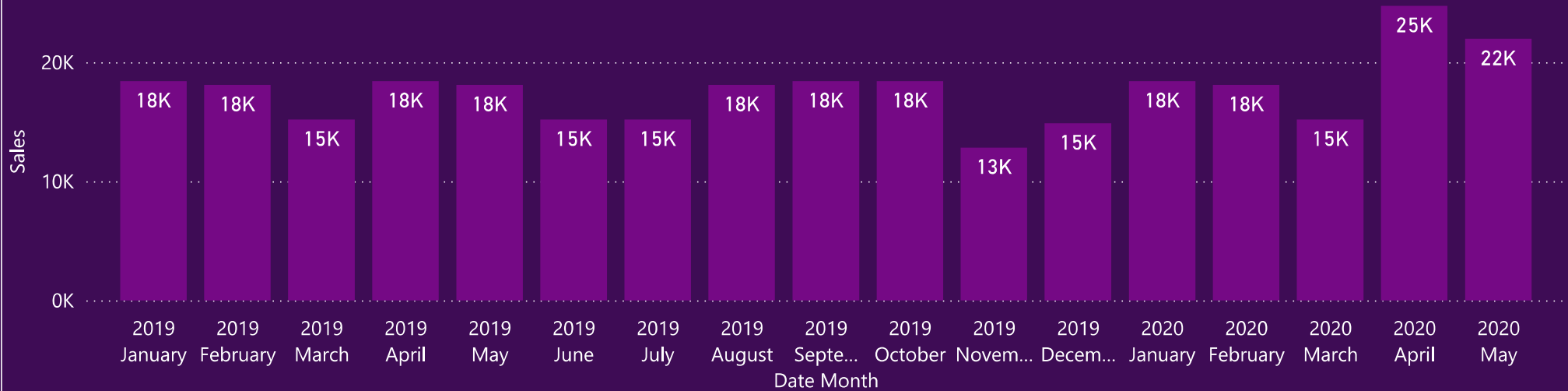
Date	City	Gender	Product Line	Payment Method	Sum of Quantity	Sum of Sales	Sum of Tax 5%	SalesIncGS
Tuesday, January 01, 2019	Abu Dhabi	Female	Electronic accessories	Cash	10	214.30	10.72	225.0
Friday, February 01, 2019	Abu Dhabi	Female	Electronic accessories	Cash	26	1,692.01	84.60	1,776.6
Friday, March 01, 2019	Abu Dhabi	Female	Electronic accessories	Cash	13	671.90	33.60	705.5
Monday, April 01, 2019	Abu Dhabi	Female	Electronic accessories	Cash	10	214.30	10.72	225.0
Wednesday, May 01, 2019	Abu Dhabi	Female	Electronic accessories	Cash	26	1,692.01	84.60	1,776.6
Saturday, June 01, 2019	Abu Dhabi	Female	Electronic accessories	Cash	13	671.90	33.60	705.5
Monday, July 01, 2019	Abu Dhabi	Female	Electronic accessories	Cash	13	671.90	33.60	705.5
Thursday, August 01, 2019	Abu Dhabi	Female	Electronic accessories	Cash	26	1,692.01	84.60	1,776.6
Sunday, September 01, 2019	Abu Dhabi	Female	Electronic accessories	Cash	10	214.30	10.72	225.0
Tuesday, October 01, 2019	Abu Dhabi	Female	Electronic accessories	Cash	10	214.30	10.72	225.0
Friday, November 01, 2019	Abu Dhabi	Female	Electronic accessories	Cash	13	671.90	33.60	705.5
Total					5733	304,544.64	15,227.23	319,771.8



Fashion

Sales by Year, Month and Product Line

Product Line ● Fashion accessories



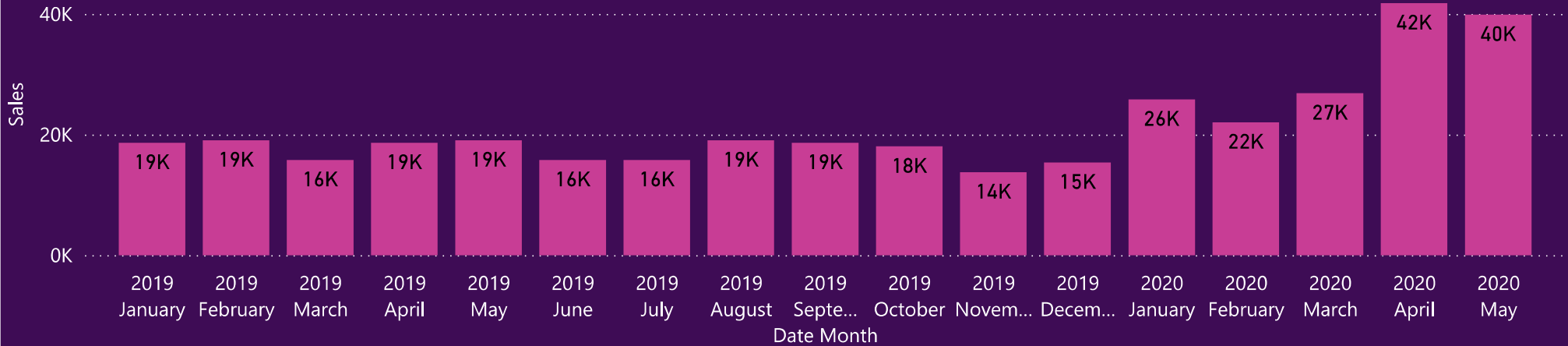
Date	City	Gender	Product Line	Payment Method	Sum of Quantity	Sum of Sales	Sum of Tax 5%	SalesIncGST
Tuesday, January 01, 2019	Abu Dhabi	Female	Fashion accessories	Cash	4	274.84	13.74	288.58
Friday, February 01, 2019	Abu Dhabi	Female	Fashion accessories	Cash	7	291.88	14.59	306.47
Friday, March 01, 2019	Abu Dhabi	Female	Fashion accessories	Cash	4	153.20	7.66	160.86
Monday, April 01, 2019	Abu Dhabi	Female	Fashion accessories	Cash	4	274.84	13.74	288.58
Wednesday, May 01, 2019	Abu Dhabi	Female	Fashion accessories	Cash	7	291.88	14.59	306.47
Saturday, June 01, 2019	Abu Dhabi	Female	Fashion accessories	Cash	4	153.20	7.66	160.86
Monday, July 01, 2019	Abu Dhabi	Female	Fashion accessories	Cash	4	153.20	7.66	160.86
Thursday, August 01, 2019	Abu Dhabi	Female	Fashion accessories	Cash	7	291.88	14.59	306.47
Sunday, September 01, 2019	Abu Dhabi	Female	Fashion accessories	Cash	4	274.84	13.74	288.58
Tuesday, October 01, 2019	Abu Dhabi	Female	Fashion accessories	Cash	4	274.84	13.74	288.58
Friday, November 01, 2019	Abu Dhabi	Female	Fashion accessories	Cash	4	153.20	7.66	160.86
Total					5246	299,731.64	14,986.58	314,718.22



Food and Beverages

Sales by Year, Month and Product Line

Product Line ● Food and beverages



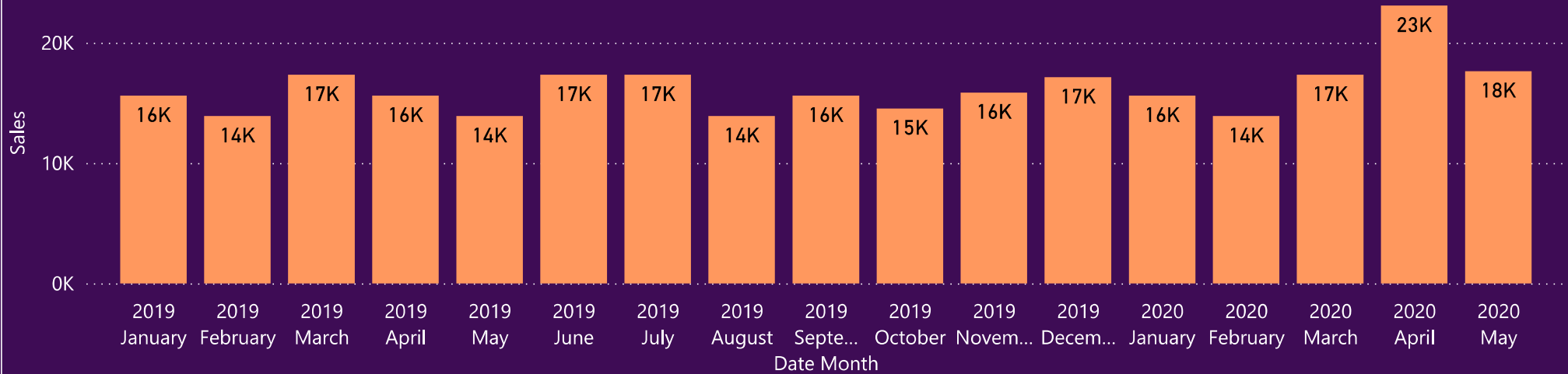
Date	City	Gender	Product Line	Payment Method	Sum of Quantity	Sum of Sales	Sum of Tax 5%	SalesIncGST
Tuesday, January 01, 2019	Abu Dhabi	Female	Food and beverages	Cash	12	903.76	45.19	948.95
Friday, March 01, 2019	Abu Dhabi	Female	Food and beverages	Cash	5	88.15	4.41	92.56
Monday, April 01, 2019	Abu Dhabi	Female	Food and beverages	Cash	12	903.76	45.19	948.95
Saturday, June 01, 2019	Abu Dhabi	Female	Food and beverages	Cash	5	88.15	4.41	92.56
Monday, July 01, 2019	Abu Dhabi	Female	Food and beverages	Cash	5	88.15	4.41	92.56
Sunday, September 01, 2019	Abu Dhabi	Female	Food and beverages	Cash	12	903.76	45.19	948.95
Tuesday, October 01, 2019	Abu Dhabi	Female	Food and beverages	Cash	12	903.76	45.19	948.95
Friday, November 01, 2019	Abu Dhabi	Female	Food and beverages	Cash	5	88.15	4.41	92.56
Sunday, December 01, 2019	Abu Dhabi	Female	Food and beverages	Cash	5	88.15	4.41	92.56
Wednesday, January 01, 2020	Abu Dhabi	Female	Food and beverages	Cash	14	1,061.52	53.08	1,114.60
Sunday, March 01, 2020	Abu Dhabi	Female	Food and beverages	Cash	10	176.30	8.82	185.12
Total					6462	363,989.92	18,199.50	382,189.42



Health and Beauty

Sales by Year, Month and Product Line

Product Line ● Health and beauty



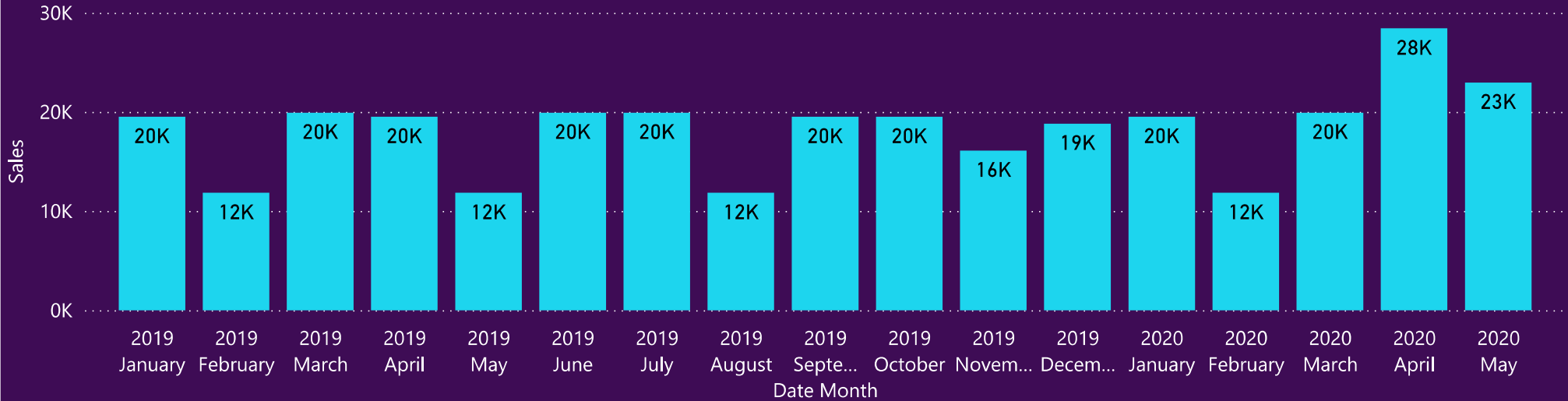
Date	City	Gender	Product Line	Payment Method	Sum of Quantity	Sum of Sales	Sum of Tax 5%	SalesIncGST
Friday, February 01, 2019	Abu Dhabi	Female	Health and beauty	Cash	7	538.30	26.92	565.22
Wednesday, May 01, 2019	Abu Dhabi	Female	Health and beauty	Cash	7	538.30	26.92	565.22
Thursday, August 01, 2019	Abu Dhabi	Female	Health and beauty	Cash	7	538.30	26.92	565.22
Saturday, February 01, 2020	Abu Dhabi	Female	Health and beauty	Cash	7	538.30	26.92	565.22
Tuesday, January 01, 2019	Abu Dhabi	Female	Health and beauty	Cash	17	694.71	34.74	729.45
Friday, February 01, 2019	Abu Dhabi	Female	Health and beauty	Cash	24	1,742.91	87.15	1,830.06
Monday, April 01, 2019	Abu Dhabi	Female	Health and beauty	Cash	17	694.71	34.74	729.45
Wednesday, May 01, 2019	Abu Dhabi	Female	Health and beauty	Cash	24	1,742.91	87.15	1,830.06
Thursday, August 01, 2019	Abu Dhabi	Female	Health and beauty	Cash	24	1,742.91	87.15	1,830.06
Sunday, September 01, 2019	Abu Dhabi	Female	Health and beauty	Cash	17	694.71	34.74	729.45
Tuesday, October 01, 2019	Abu Dhabi	Female	Health and beauty	Cash	17	694.71	34.74	729.45
Total					5095	275,673.91	13,783.70	289,457.61



Home and Lifestyle

Sales by Year, Month and Product Line

Product Line ● Home and lifestyle



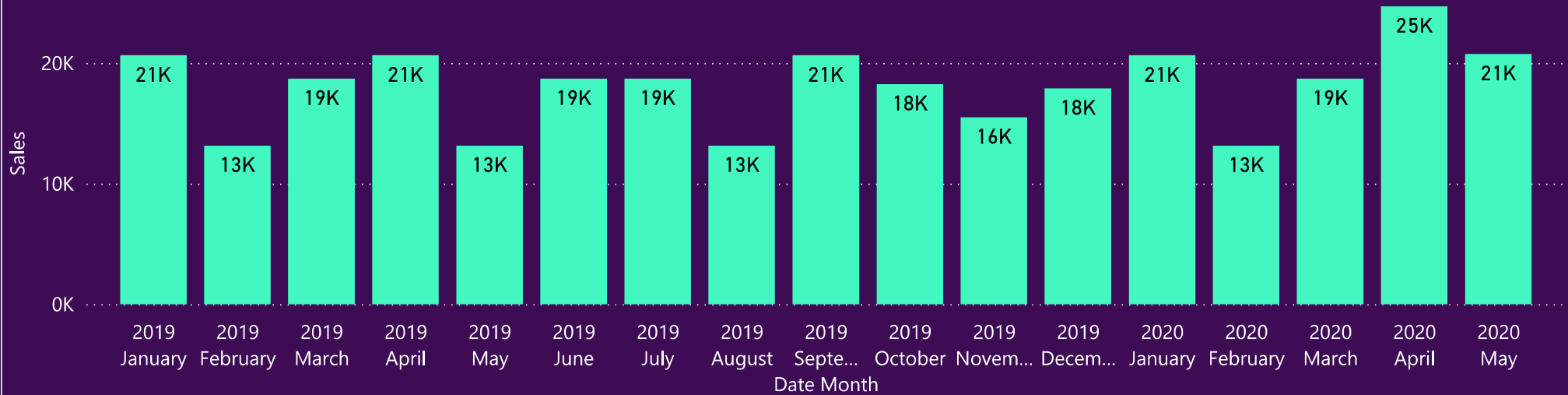
Date	City	Gender	Product Line	Payment Method	Sum of Quantity	Sum of Sales	Sum of Tax 5%	SalesIncGST
Friday, March 01, 2019	Abu Dhabi	Female	Home and lifestyle	Cash	16	1,160.77	58.04	1,218.81
Saturday, June 01, 2019	Abu Dhabi	Female	Home and lifestyle	Cash	16	1,160.77	58.04	1,218.81
Monday, July 01, 2019	Abu Dhabi	Female	Home and lifestyle	Cash	16	1,160.77	58.04	1,218.81
Friday, November 01, 2019	Abu Dhabi	Female	Home and lifestyle	Cash	16	1,160.77	58.04	1,218.81
Sunday, December 01, 2019	Abu Dhabi	Female	Home and lifestyle	Cash	16	1,160.77	58.04	1,218.81
Sunday, March 01, 2020	Abu Dhabi	Female	Home and lifestyle	Cash	16	1,160.77	58.04	1,218.81
Wednesday, April 01, 2020	Abu Dhabi	Female	Home and lifestyle	Cash	16	1,160.77	58.04	1,218.81
Friday, May 01, 2020	Abu Dhabi	Female	Home and lifestyle	Cash	16	1,160.77	58.04	1,218.81
Tuesday, January 01, 2019	Abu Dhabi	Female	Home and lifestyle	Cash	7	357.49	17.87	375.36
Friday, February 01, 2019	Abu Dhabi	Female	Home and lifestyle	Cash	6	98.22	4.91	103.13
Monday, April 01, 2019	Abu Dhabi	Female	Home and lifestyle	Cash	7	357.49	17.87	375.36
Total					5537	311,029.36	15,551.47	326,580.83



Sports and Travel

Sales by Year, Month and Product Line

Product Line ● Sports and travel

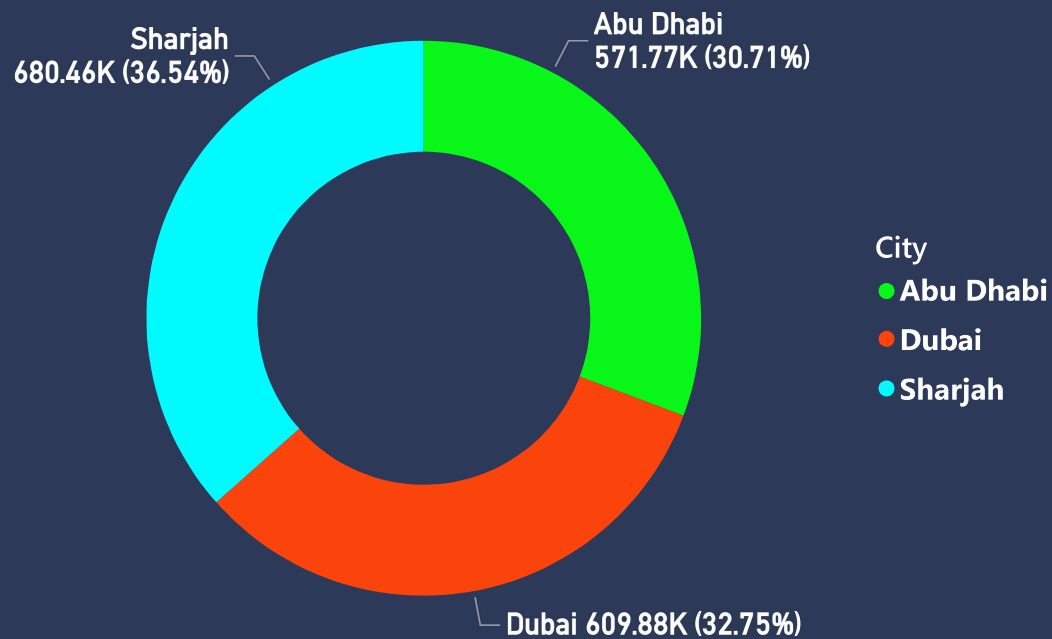


Date	City	Gender	Product Line	Payment Method	Sum of Quantity	Sum of Sales	Sum of Tax 5%	SalesIncGST	G
Friday, February 01, 2019	Sharjah	Male	Sports and travel	Cash	1	10.17	0.51	10.68	
Wednesday, May 01, 2019	Sharjah	Male	Sports and travel	Cash	1	10.17	0.51	10.68	
Thursday, August 01, 2019	Sharjah	Male	Sports and travel	Cash	1	10.17	0.51	10.68	
Saturday, February 01, 2020	Sharjah	Male	Sports and travel	Cash	1	10.17	0.51	10.68	
Tuesday, January 01, 2019	Dubai	Male	Sports and travel	Ewallet	2	25.52	1.28	26.80	
Monday, April 01, 2019	Dubai	Male	Sports and travel	Ewallet	2	25.52	1.28	26.80	
Sunday, September 01, 2019	Dubai	Male	Sports and travel	Ewallet	2	25.52	1.28	26.80	
Tuesday, October 01, 2019	Dubai	Male	Sports and travel	Ewallet	2	25.52	1.28	26.80	
Wednesday, January 01, 2020	Dubai	Male	Sports and travel	Ewallet	2	25.52	1.28	26.80	
Friday, March 01, 2019	Sharjah	Female	Sports and travel	Credit card	2	28.78	1.44	30.22	
Saturday, June 01, 2019	Sharjah	Female	Sports and travel	Credit card	2	28.78	1.44	30.22	
Total					5381	307,133.08	15,356.65	322,489.73	



Summary

City by Sale



Quality by Product Line

Customer Type

Gender

Payment Method

Product Line

City