

Data Vizualisation on SampleSuperstore

Title Page	Technology has the highest sales & profit	Statewise Sales & Profit	Regionwise Sales & Profit	California has the highest Sales & Profit while Texas has the lowest	Category wise Sales & Profit of Texas and Ohio	Sub-Category wise Sales & Profit of Texas and Ohio	Texas gives the highest discount because of which it has great loss	Tables has the highest loss & Copiers has the highest profit	Tables has good amount of selling but then to it bears great losses	D i s ..
------------	---	--------------------------	---------------------------	--	--	--	---	--	---	-------------------



The Sparks Foundation

GRIP
(Graduate Rotational Internship Program)

Task 3 :
Exploratory Data Analysis - Retail
On dataset 'SampleSuperstore'

By
Neeraj Kukreja
(Data Science & Business Analytics Intern)
At Sparks Foundation

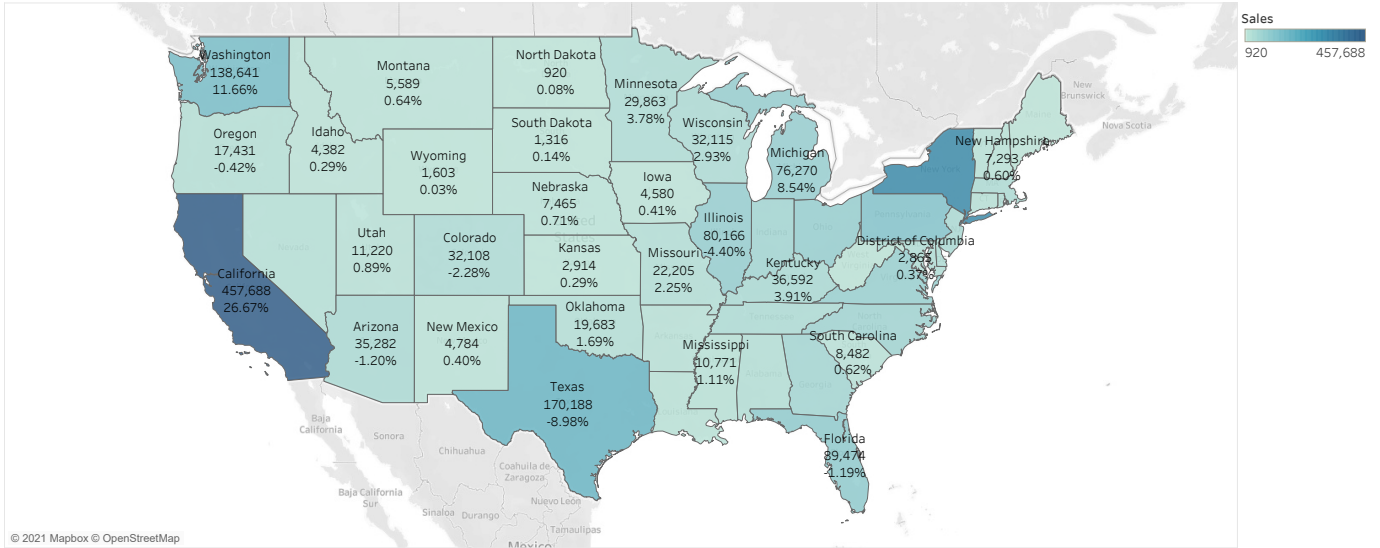
Data Vizualisation on SampleSuperstore

Title Page	Technology has the highest sales & profit	Statewise Sales & Profit	Regionwise Sales & Profit	California has the highest Sales & Profit while Texas has the lowest	Category wise Sales & Profit of Texas and Ohio	Sub-Category wise Sales & Profit of Texas and Ohio	Texas gives the highest discount because of which it has great loss	Tables has the highest loss & Copiers has the highest profit	Tables has good amount of selling but then to it bears great losses	D
------------	---	--------------------------	---------------------------	--	--	--	---	--	---	---

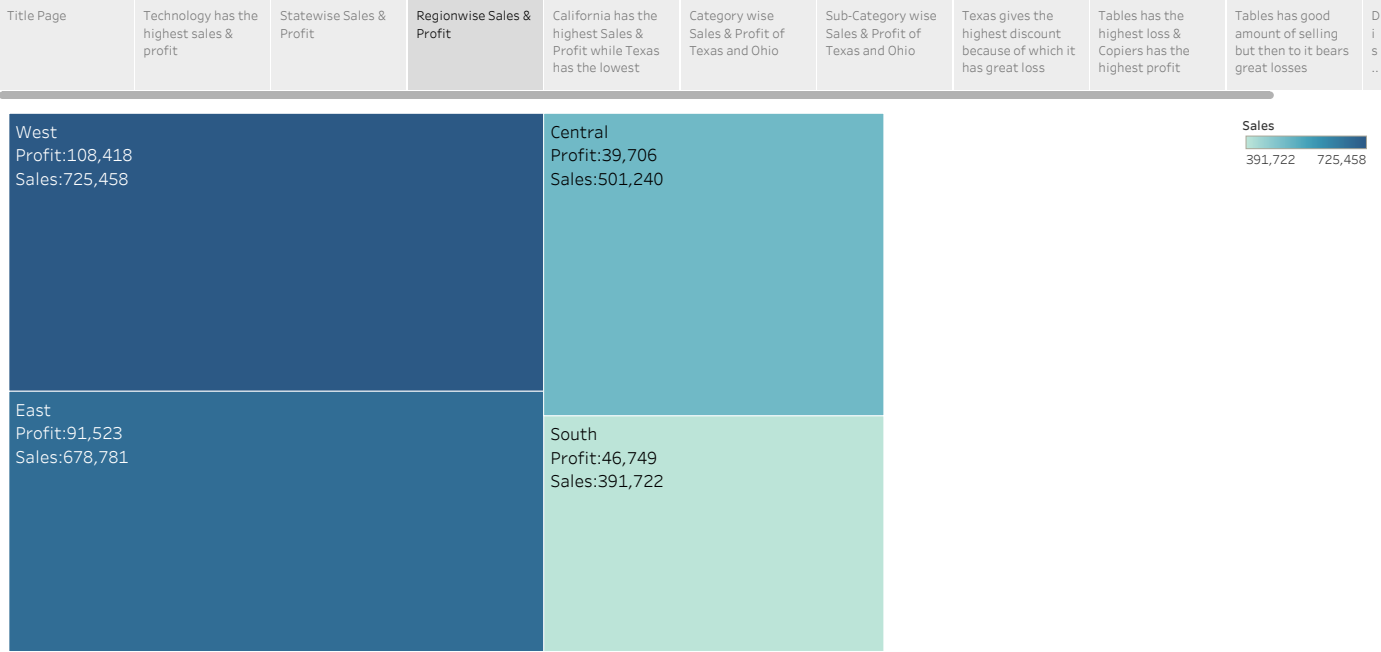


Data Visualisation on SampleSuperstore

Title Page	Technology has the highest sales & profit	Statewise Sales & Profit	Regionwise Sales & Profit	California has the highest Sales & Profit while Texas has the lowest	Category wise Sales & Profit of Texas and Ohio	Sub-Category wise Sales & Profit of Texas and Ohio	Texas gives the highest discount because of which it has great loss	Tables has the highest loss & Copiers has the highest profit	Tables has good amount of selling but then to it bears great losses	D i s ...
------------	---	--------------------------	---------------------------	--	--	--	---	--	---	--------------------

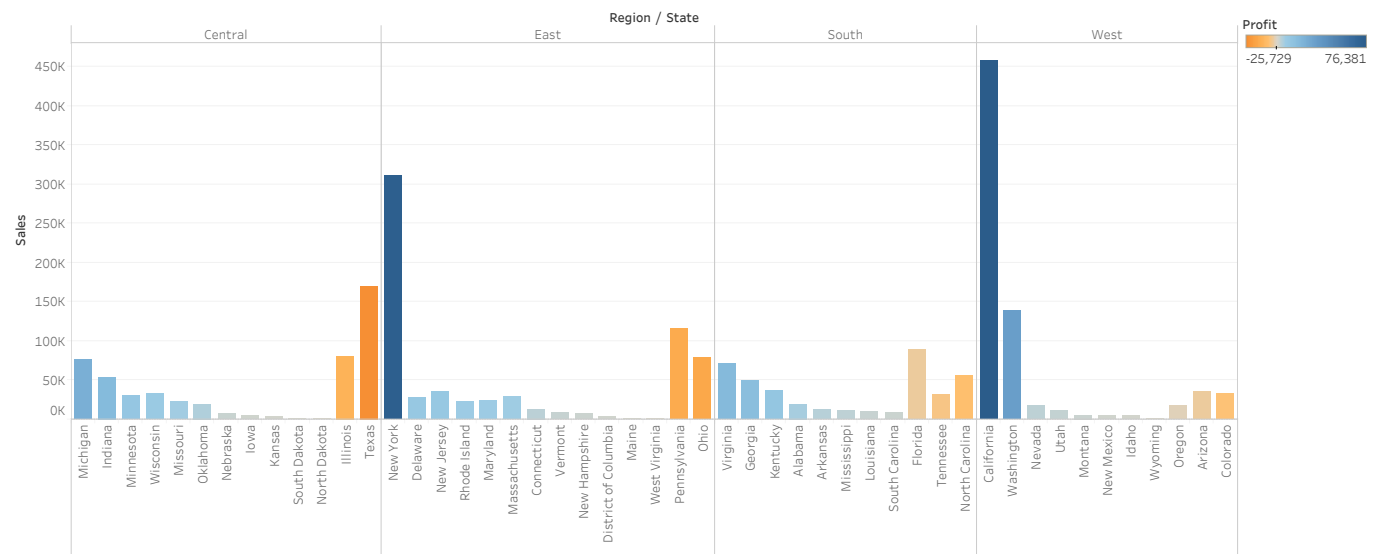


Data Visualisation on SampleSuperstore



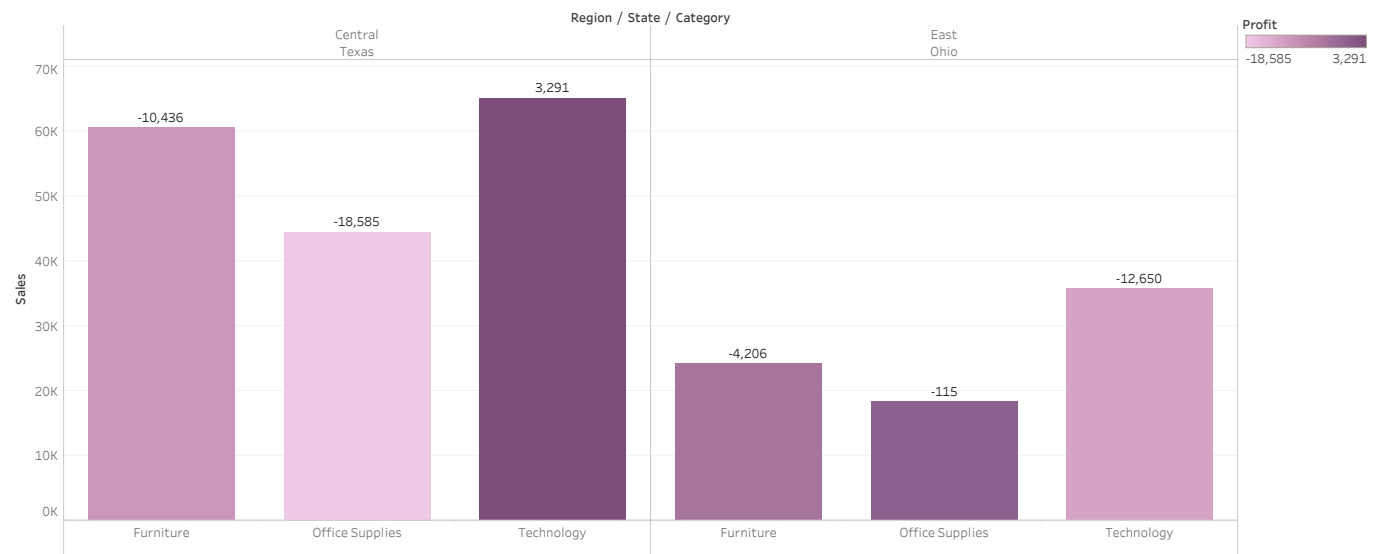
Data Visualisation on SampleSuperstore

Title Page	Technology has the highest sales & profit	Statewise Sales & Profit	Regionwise Sales & Profit	California has the highest Sales & Profit while Texas has the lowest	Category wise Sales & Profit of Texas and Ohio	Sub-Category wise Sales & Profit of Texas and Ohio	Texas gives the highest discount because of which it has great loss	Tables has the highest loss & Copiers has the highest profit	Tables has good amount of selling but then to it bears great losses	D i s ...
------------	---	--------------------------	---------------------------	--	--	--	---	--	---	--------------------



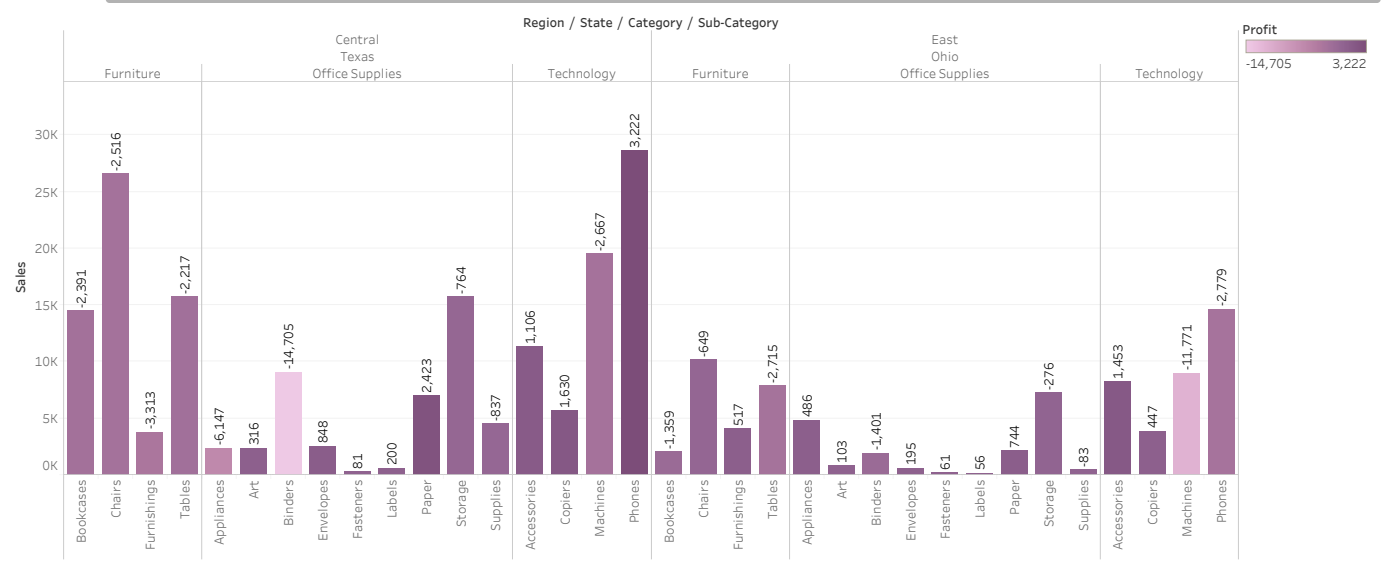
Data Visualisation on SampleSuperstore

Title Page	Technology has the highest sales & profit	Statewise Sales & Profit	Regionwise Sales & Profit	California has the highest Sales & Profit while Texas has the lowest	Category wise Sales & Profit of Texas and Ohio	Sub-Category wise Sales & Profit of Texas and Ohio	Texas gives the highest discount because of which it has great loss	Tables has the highest loss & Copiers has the highest profit	Tables has good amount of selling but then to it bears great losses	Discount might be one of the reason wh..
------------	---	--------------------------	---------------------------	--	--	--	---	--	---	--



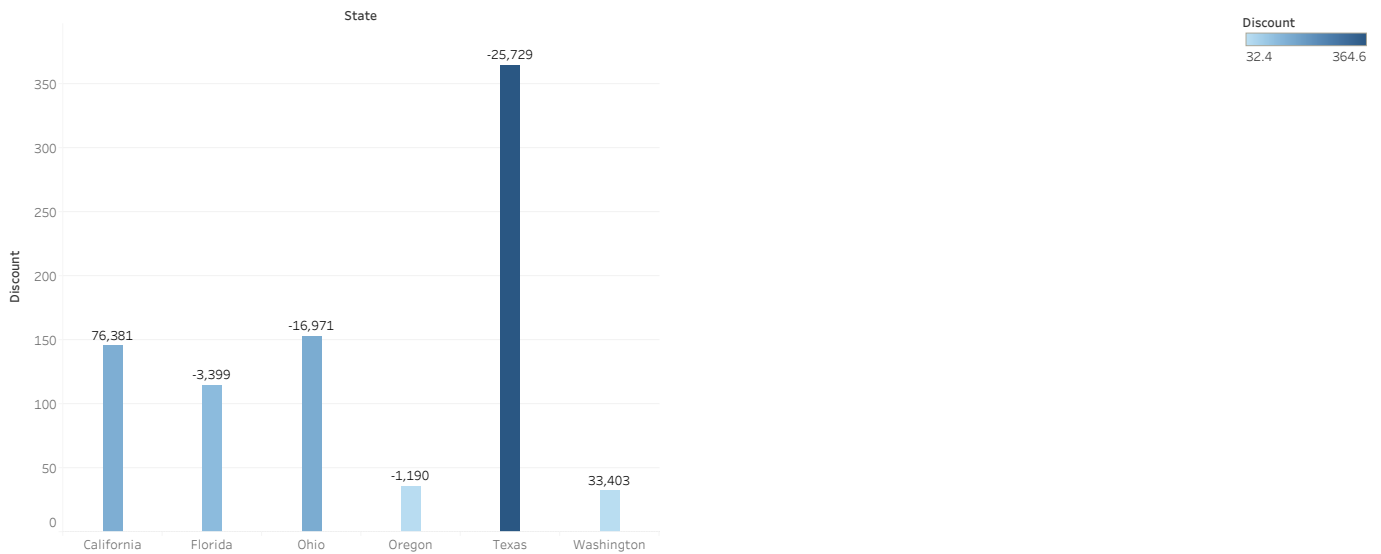
Data Visualisation on SampleSuperstore

Technology has the highest sales & profit	Statewise Sales & Profit	Regionwise Sales & Profit	California has the highest Sales & Profit while Texas has the lowest	Category wise Sales & Profit of Texas and Ohio	Sub-Category wise Sales & Profit of Texas and Ohio	Texas gives the highest discount because of which it has great loss	Tables has the highest loss & Copiers has the highest profit	Tables has good amount of selling but then to it bears great losses	Discount might be one of the reason why table has great losses
---	--------------------------	---------------------------	--	--	--	---	--	---	--



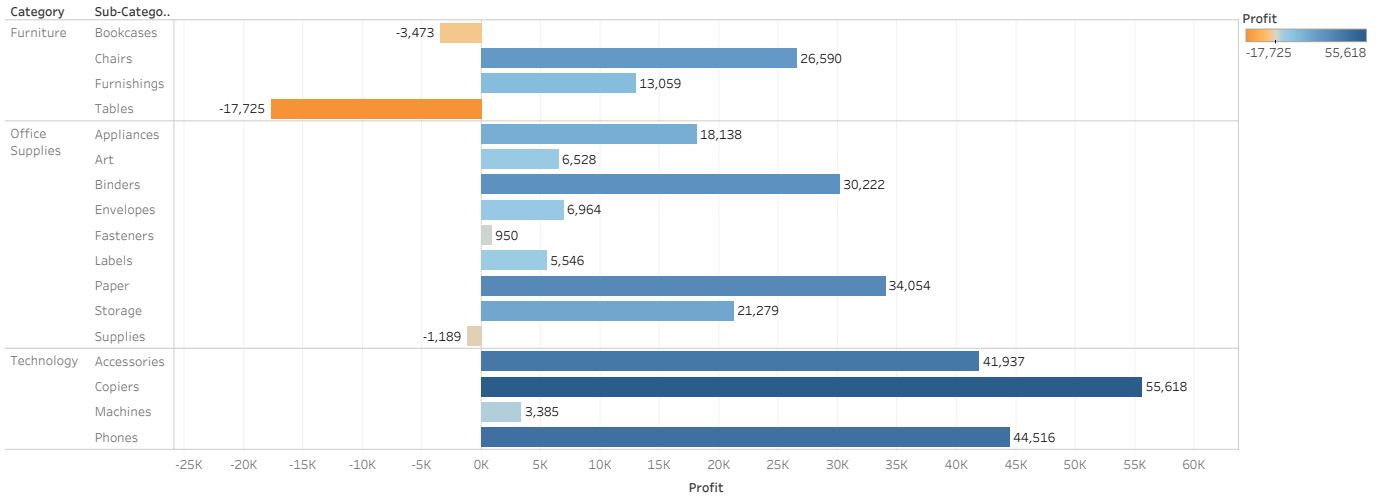
Data Vizualisation on SampleSuperstore

T it le ...	Technology has the highest sales & profit	Statewise Sales & Profit	Regionwise Sales & Profit	California has the highest Sales & Profit while Texas has the lowest	Category wise Sales & Profit of Texas and Ohio	Sub-Category wise Sales & Profit of Texas and Ohio	Texas gives the highest discount because of which it has great loss	Tables has the highest loss & Copiers has the highest profit	Tables has good amount of selling but then to it bears great losses	Discount might be one of the reason why table has great losses
----------------------	---	--------------------------	---------------------------	--	--	--	---	--	---	--

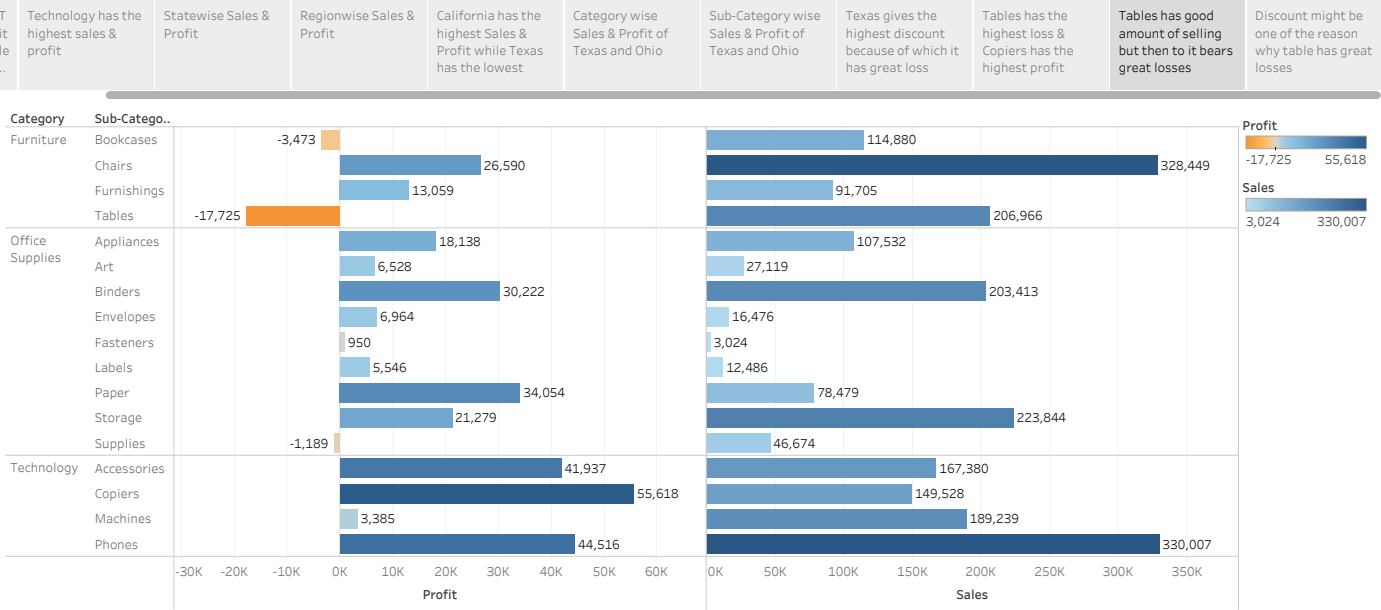


Data Visualisation on SampleSuperstore

T it le ...	Technology has the highest sales & profit	Statewise Sales & Profit	Regionwise Sales & Profit	California has the highest Sales & Profit while Texas has the lowest	Category wise Sales & Profit of Texas and Ohio	Sub-Category wise Sales & Profit of Texas and Ohio	Texas gives the highest discount because of which it has great loss	Tables has the highest loss & Copiers has the highest profit	Tables has good amount of selling but then to it bears great losses	Discount might be one of the reason why table has great losses
----------------------	---	--------------------------	---------------------------	--	--	--	---	--	---	--



Data Visualisation on SampleSuperstore



Data Visualisation on SampleSuperstore

