



Uber Trip Analysis | Overview Analysis

Date

01-06-2024

30-06-2024

City

All

Overview Analysis

Time Analysis

Details



103.7K

Total Bookings

\$1.55M

Total Booking Value

\$14.98

Average Booking Value

349K miles

Total Trip Distance

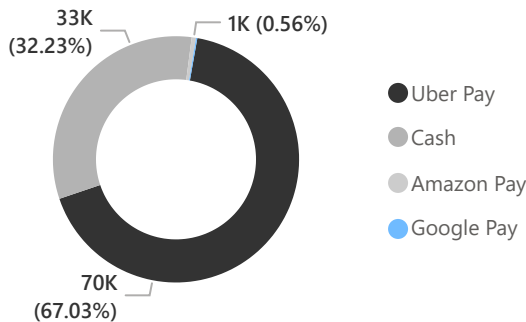
3 miles

Average Trip Distance

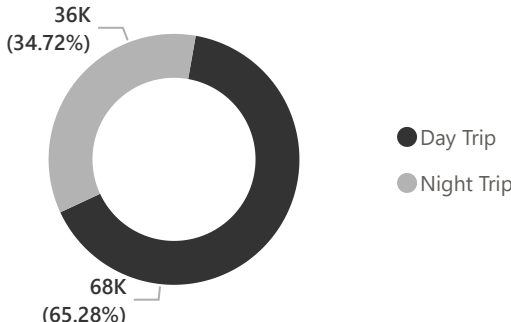
16min

Average Trip Time

Total Bookings by Payment Type



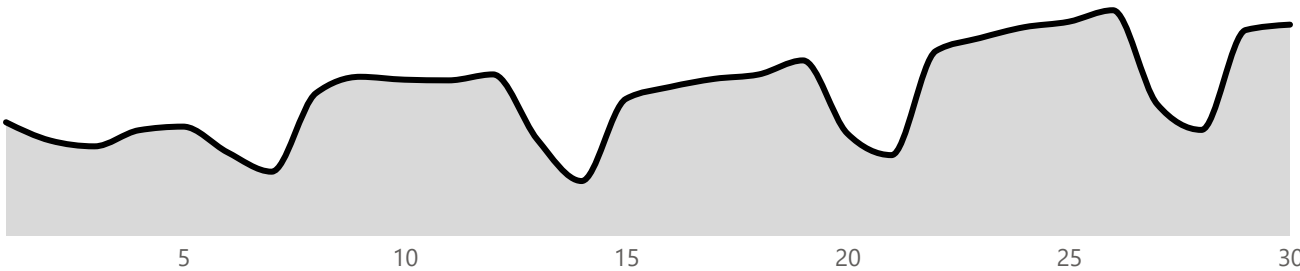
Total Bookings by Trip (Day/Night)



Vehicle Type Analysis

	Vehicle	Total Bookings	Total Booking Value	Average Booking Value	Total Trip Distance
	UberXL	16698	\$2,49,424	\$15	55,721
	UberX	38744	\$5,83,880	\$15	1,31,496
	Uber Green	14498	\$2,16,181	\$15	48,778
	Uber Comfort	17078	\$2,53,995	\$15	56,790
	Uber Black	16710	\$2,50,192	\$15	56,149

Total Bookings by Day



Location Analysis

Most Frequent Pickup Point
Penn Station/Madison Sq West

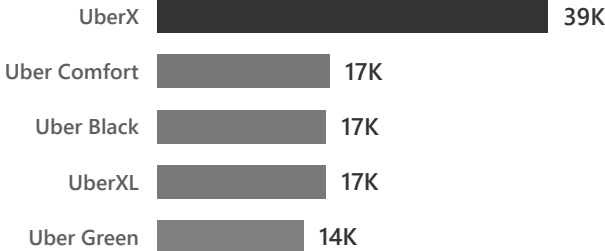
Most Frequent Dropoff Point
Upper East Side North

Farthest Trip
Pickup:Lower East Side -> Drop-off:Crown Heights North (144.1 miles)

Total Bookings by Location



Most Preferred Vehicle for Location Pickup





Uber Trip Analysis | Time Analysis

Date

01-06-2024

30-06-2024

City

All

Overview Analysis

Time Analysis

Details



103.7K

Total Bookings



\$1.55M

Total Booking Value



\$14.98

Average Booking Value



349K miles

Total Trip Distance



3 miles

Average Trip Distance



16min

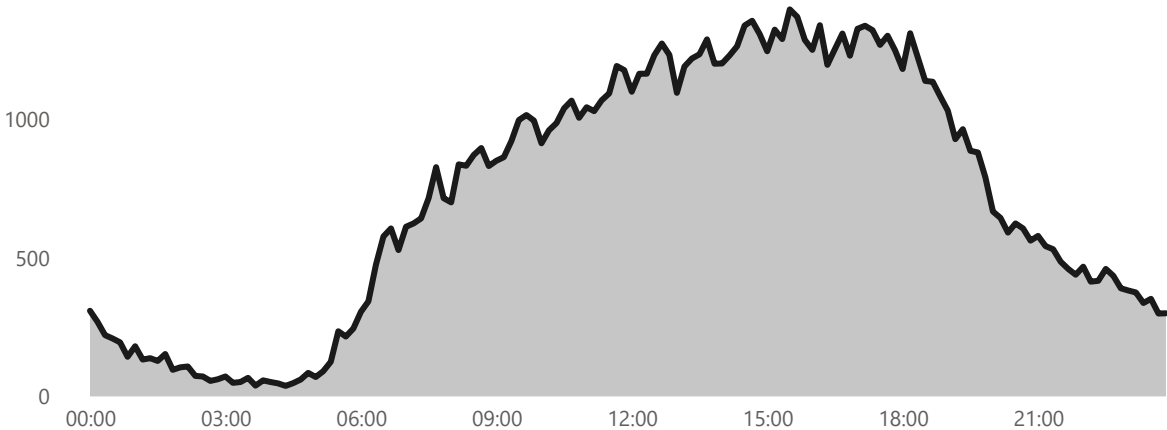
Average Trip Time

Total Bookings

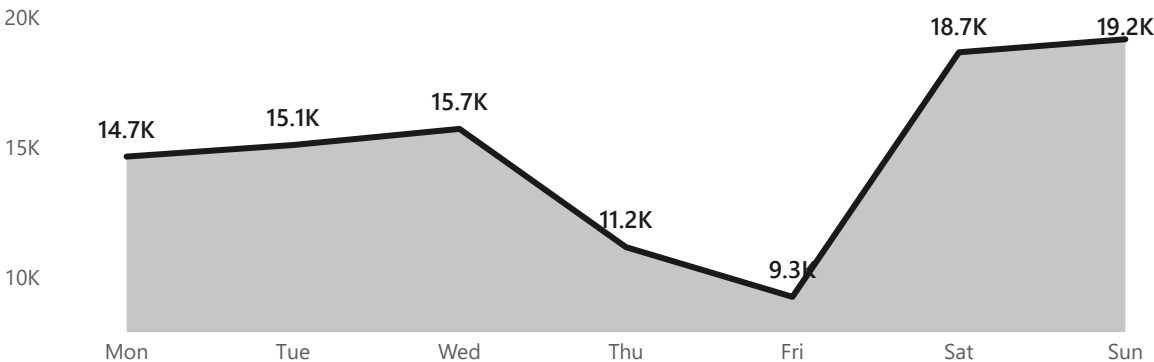
Total Booking Value

Total Trip Distance

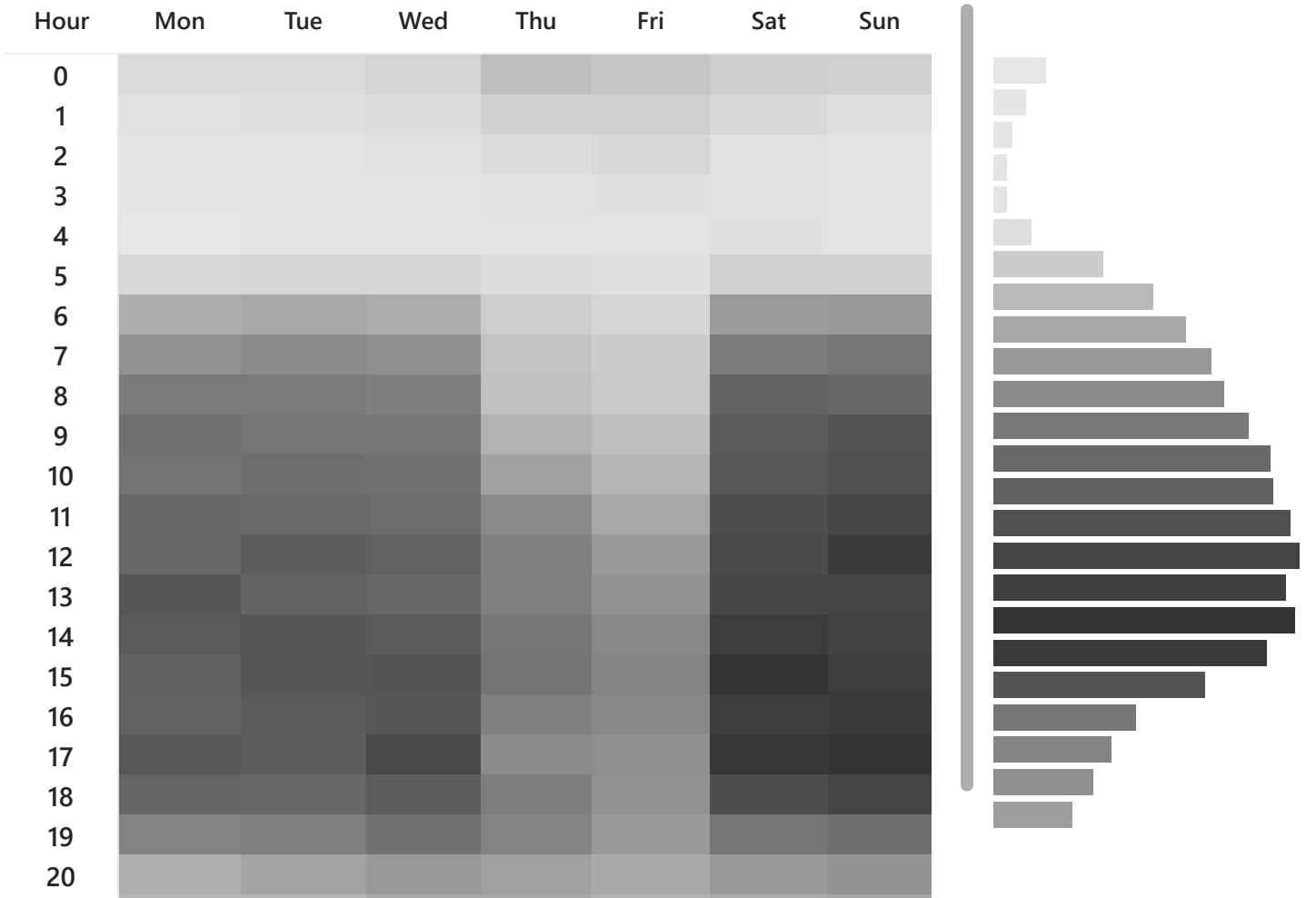
Total Bookings by Pickup Time



Total Bookings by Day Name



Total Bookings by Hour & Day





Uber Trip Analysis | Details



Overview Analysis

Time Analysis

Details



Trip ID	Pickup Date	Pickup Hour	Vehicle	Payment Type	No of Passengers	Trip Distance	Booking Value	Pickup Location	Total Bookings
1	01 June 2024	00:42:50	UberX	Uber Pay	1	5.60	\$21.50	East Village	1.0
2	01 June 2024	00:06:29	Uber Black	Cash	1	1.72	\$8.00	Lincoln Square East	1.0
3	01 June 2024	00:08:05	Uber Black	Cash	1	3.41	\$13.00	Sutton Place/Turtle Bay North	1.0
4	01 June 2024	00:28:20	UberX	Cash	1	1.81	\$9.00	Prospect-Lefferts Gardens	1.0
5	01 June 2024	00:38:05	Uber Black	Cash	1	1.89	\$8.00	Garment District	1.0
6	01 June 2024	00:06:00	UberX	Cash	6	3.29	\$14.00	Central Harlem	1.0
7	01 June 2024	00:40:41	UberX	Cash	2	2.05	\$8.50	Lincoln Square East	1.0
8	01 June 2024	00:32:01	Uber Comfort	Cash	2	3.54	\$12.50	Clinton East	1.0
9	01 June 2024	00:20:27	Uber Green	Cash	1	1.10	\$5.50	Clinton East	1.0
10	01 June 2024	00:54:40	UberX	Uber Pay	2	1.90	\$11.55	Lenox Hill East	1.0
11	01 June 2024	00:18:51	UberXL	Uber Pay	1	6.66	\$28.45	Clinton East	1.0
12	01 June 2024	00:17:18	Uber Comfort	Uber Pay	2	13.12	\$36.50	Kips Bay	1.0
13	01 June 2024	00:00:31	Uber Green	Cash	1	12.59	\$37.00	JFK Airport	1.0
14	01 June 2024	00:21:51	UberXL	Cash	1	1.10	\$5.50	Clinton East	1.0
15	01 June 2024	00:29:31	UberX	Cash	1	9.00	\$27.00	Morningside Heights	1.0
16	01 June 2024	00:46:55	Uber Black	Uber Pay	1	2.12	\$10.36	Kips Bay	1.0
17	01 June 2024	00:46:26	UberXL	Uber Pay	1	3.00	\$13.00	Midtown North	1.0
18	01 June 2024	00:14:47	Uber Comfort	Uber Pay	1	3.10	\$14.55	Greenwich Village South	1.0
19	01 June 2024	00:42:52	UberXL	Uber Pay	1	5.63	\$21.28	East Williamsburg	1.0
20	01 June 2024	00:20:49	Uber Green	Uber Pay	1	1.53	\$8.56	Clinton East	1.0
21	01 June 2024	00:44:00	Uber Comfort	Cash	1	1.70	\$8.50	Fort Greene	1.0
22	01 June 2024	00:04:52	UberXL	Uber Pay	1	5.80	\$25.50	Penn Station/Madison Sq West	1.0
23	01 June 2024	00:50:26	Uber Comfort	Uber Pay	1	2.50	\$10.50	Penn Station/Madison Sq West	1.0
24	01 June 2024	00:03:50	Uber Comfort	Uber Pay	1	4.59	\$21.16	Clinton East	1.0
26	01 June 2024	00:02:46	UberX	Cash	1	1.08	\$7.00	East Village	1.0
27	01 June 2024	00:11:35	Uber Green	Cash	1	1.90	\$7.00	Clinton East	1.0
28	01 June 2024	00:42:11	UberX	Uber Pay	1	8.18	\$22.16	Kips Bay	1.0
Total					146478	3,48,933.81	\$15,53,672.81		103728.0