

9648

Total Transaction

899.90...

Sum of Total Sales

0.42

Average of Operating M...

332.13...

Sum of Operating Profit

2.48M

Sum of Units Sold

45.22

Average of Price per Unit

Region

Midwest		
Northeast	Southeast	

Product

Men's Apparel	Women's Apparel
Men's Athletic Footwear	Women's Athletic Footwear
Men's Street Footwear	Women's Street Footwear

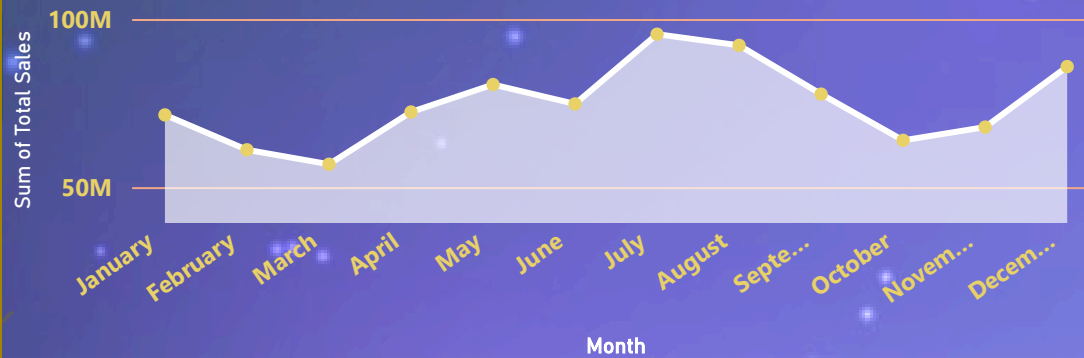
Year

2020
2021

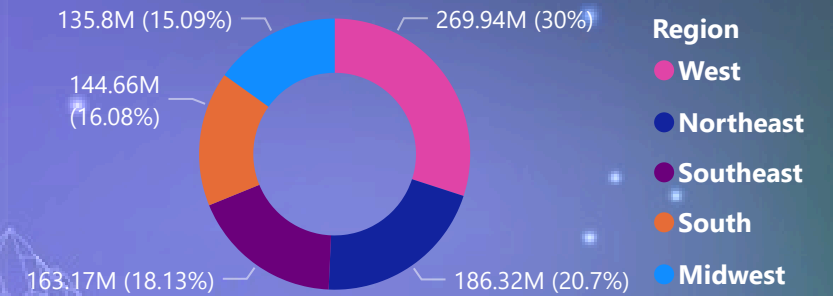
Quarter

Qtr 1	Qtr 2	Qtr 3	Qtr 4
-------	-------	-------	-------

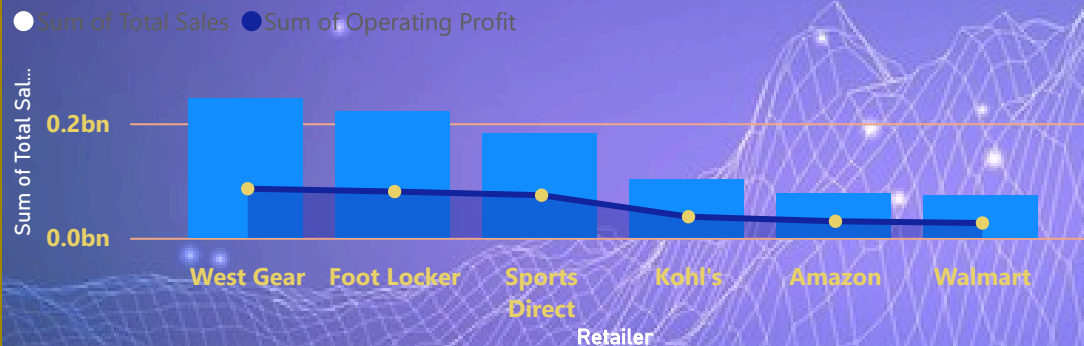
Sum of Total Sales by Month



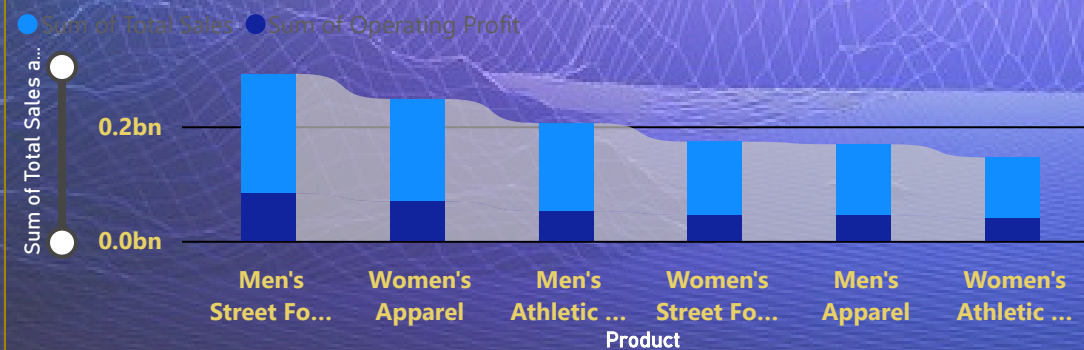
Sum of Total Sales by Region




Sum of Total Sales and Sum of Operating Profit by Retailer



Sum of Total Sales and Sum of Operating Profit by Product



Sum of Total Sales and Sum of Operating Profit by Sales Method



Sum of Total Sales and Sum of Operating Profit by City

