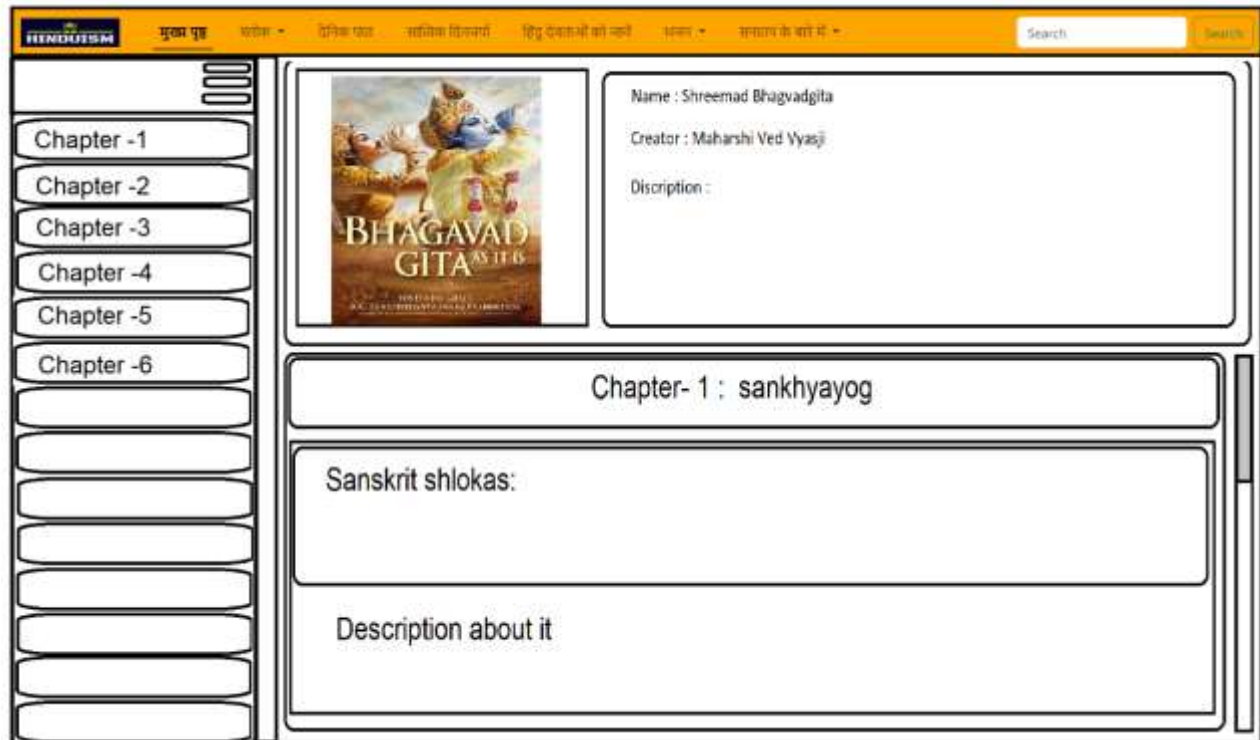




1) This is the Book Page of the site Where the User will read the book.



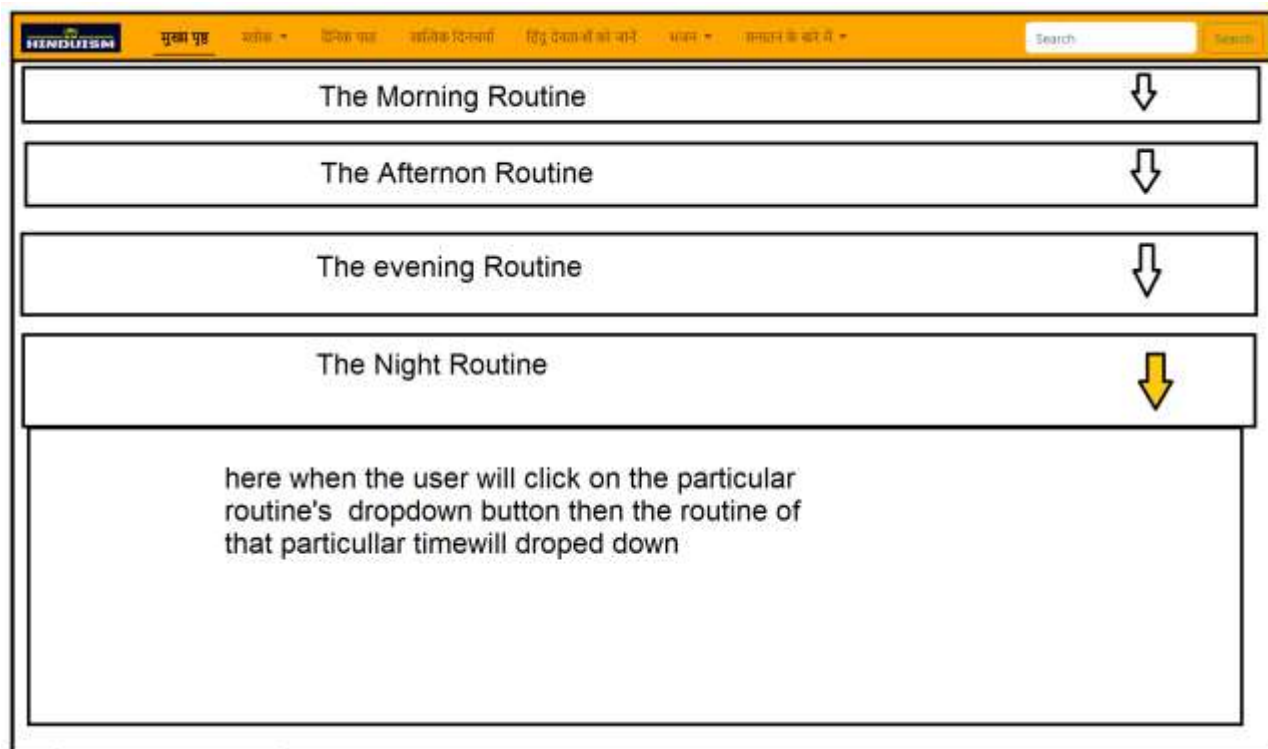
2) This is the Look After opening the menu from side.

 मुख्य पृष्ठ सर्जक दैनिक पाठ सामयिक विवरण हिंदू देवताओं को पढ़ें भजन संस्कृत के बारे में		<input type="text" value="Search"/> <input type="button" value="Search"/>
Shloks: <div> <div>Morning Shlokas</div> <div>Night Shlokas</div> <div>Shlokas Before Eating</div> <div>Shlokas Before Studying</div> <div>Other Shlokas</div> </div>	<div>Title :Other Shlokas</div> <div>Shlok</div> <div>Explanation & Reason Why to read this at that time</div>	

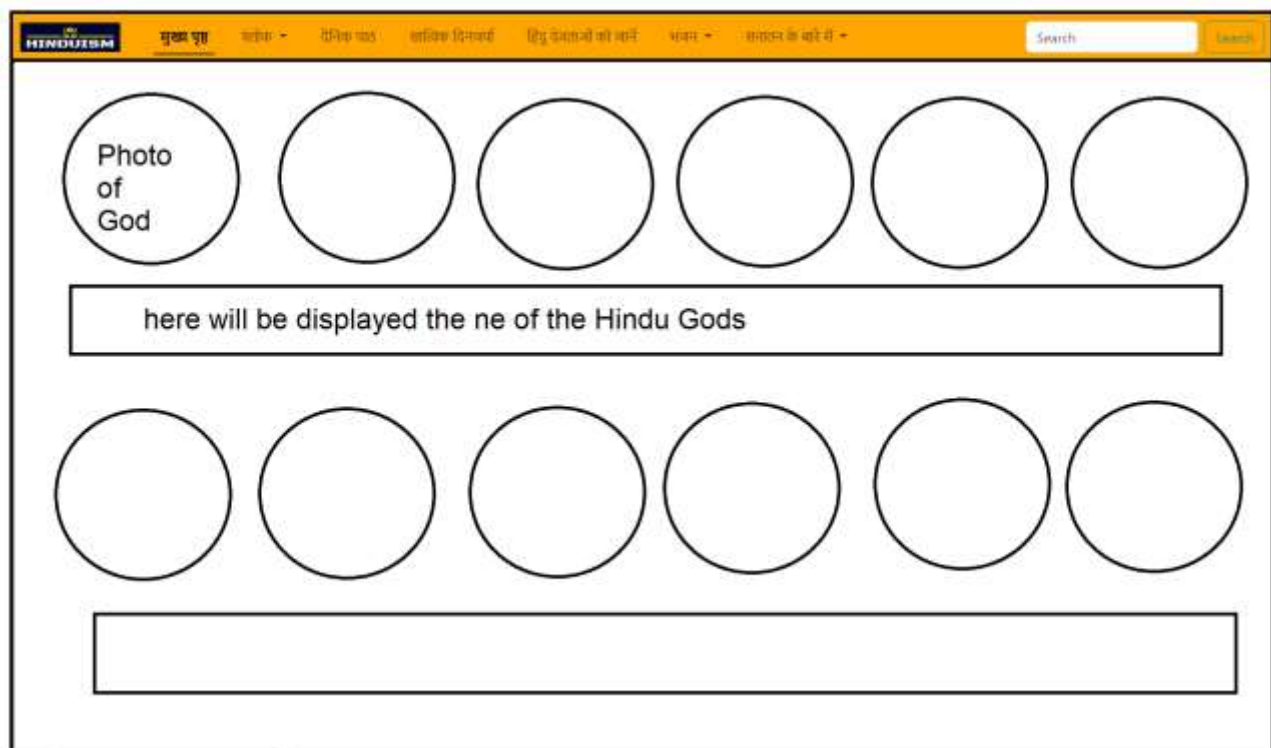
3) This is the page of Option of Shlok

 मुख्य पृष्ठ सर्जक दैनिक पाठ सामयिक विवरण हिंदू देवताओं को पढ़ें भजन संस्कृत के बारे में		<input type="text" value="Search"/> <input type="button" value="Search"/>
<div>Daily Lesson</div> <div> <div>Here Will be the Shlok or Paragraph from the Hindu religious Book with the link of that book on ur site</div> <div>Read Book</div> </div> <div> <div>Here Will be the Question About the upper paragraph or shlok where user can answer it</div> </div>		

4) This is the page of option Daily lesson (Dainik Path)



5) This is the page for daily routine option of site



[मुख्य पृष्ठ](#)
[भक्तिक](#)
[दैनिक पाठ](#)
[साप्ताहिक दिनपत्र](#)
[हिंदू देवताओं की जानकारी](#)
[भजन](#)
[संस्कृत के बारे में](#)

Here the Unique Avtar will be displayed in the circle which will be move in the round shape like earth and other planates are moving and user can click on it and go at that particular avtar of hindu god

The list of Related book about the god

Information about the God

6) This upper 2 pages are about the Know our Gods.

[मुख्य पृष्ठ](#)
[भक्तिक](#)
[दैनिक पाठ](#)
[साप्ताहिक दिनपत्र](#)
[हिंदू देवताओं की जानकारी](#)
[भजन](#)
[संस्कृत के बारे में](#)

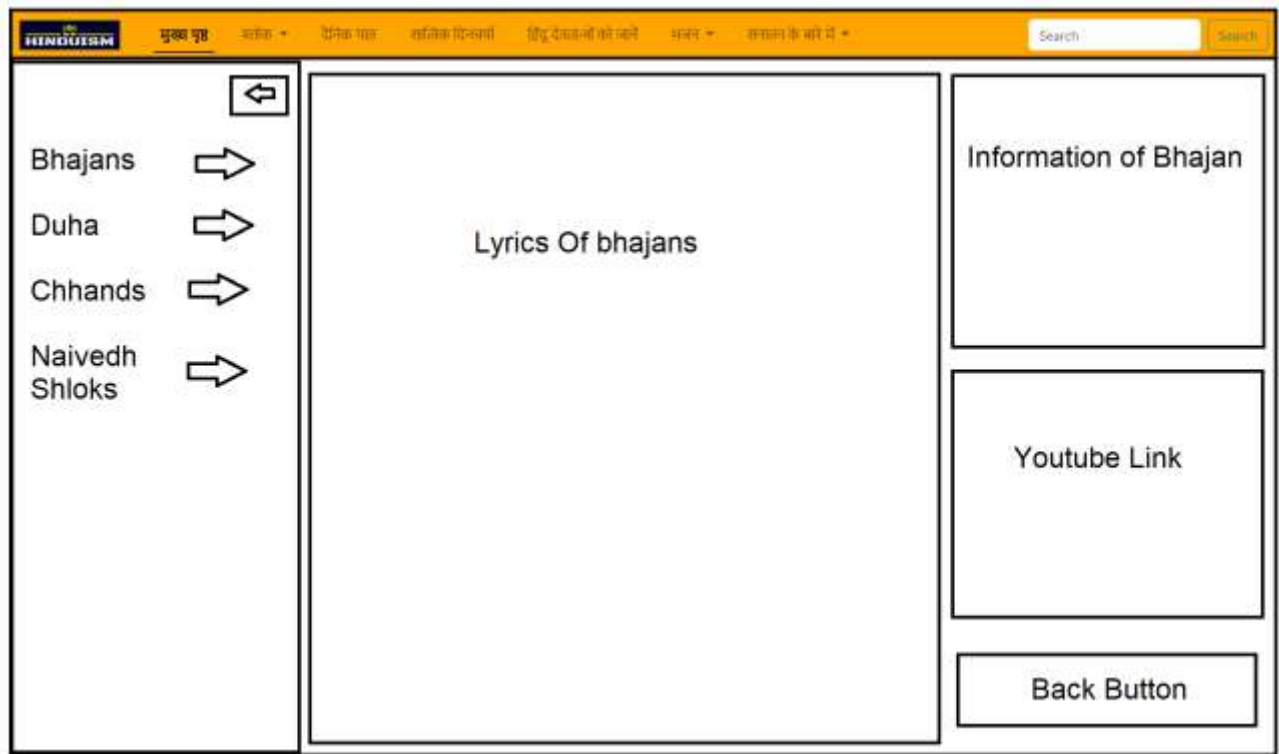
Name of the Bhajan

Bhajans →

Duha →

Chhands →

Naivedh Shloks →



7) This Pages Is all about the Bhajan Options