

HR ANALYTICS DASHBOARD



Total Employees

1470




Total Attrition

237




Attrition Rate

0.16



Active Employees

1233



Average Age

37

Female

Divorced

Single

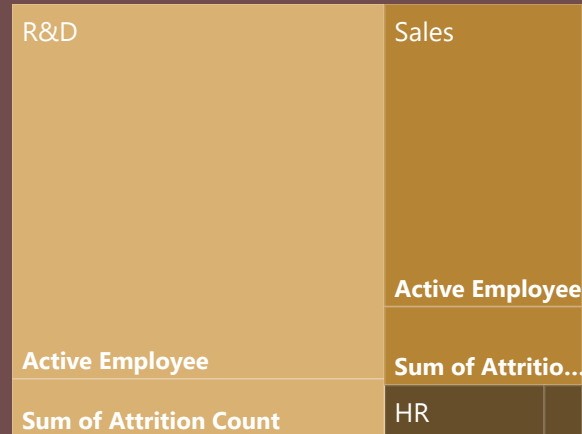
Male

Married

Average of Monthly Income by Job Role

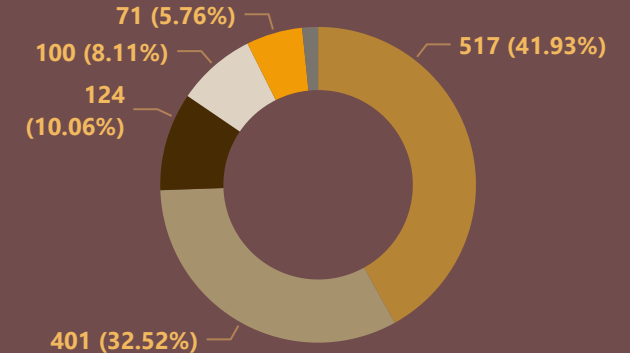


Sum of Attrition Count and Active Employee by Department



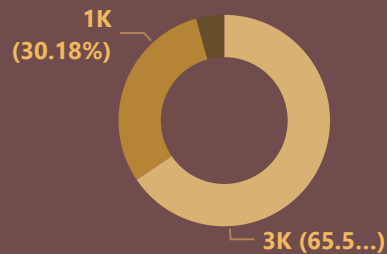
Active Employee by Education Field

Education ... ● Life Sciences ● Medical ● Marketing

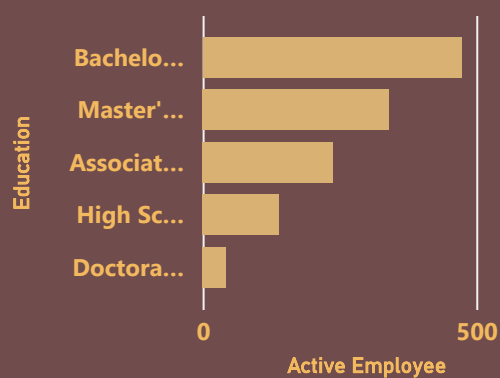


Sum of Performance Rating by Department

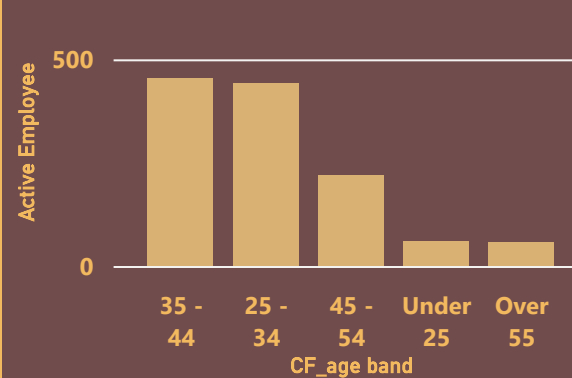
Dep... ● R&D ● Sales ● HR



Active Employee by Education



Active Employee by CF_age band



Job Satisfaction Rate

Job Role	1	2	3	4	Total
Sales Representative	5	11	18	16	50
Sales Executive	53	45	73	98	269
Research Scientist	41	43	75	86	245
Research Director	15	15	26	22	78
Manufacturing Director	24	30	45	36	135
Manager	20	19	26	32	97
Total	223	234	369	407	1233