

ProductCate...

Drink

Food

Total Revenue

\$17.91M

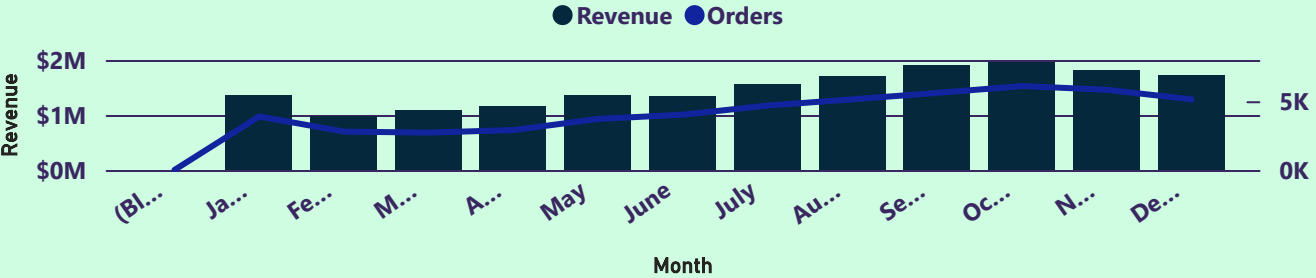
ATP

\$340.7

Total Orders

52.6K

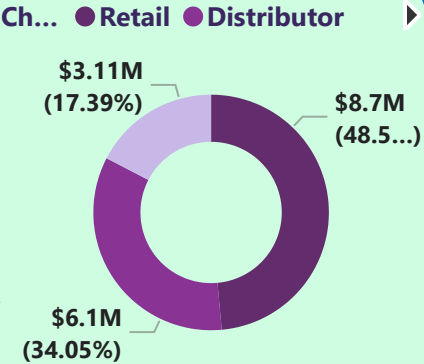
Revenue and Orders by Month



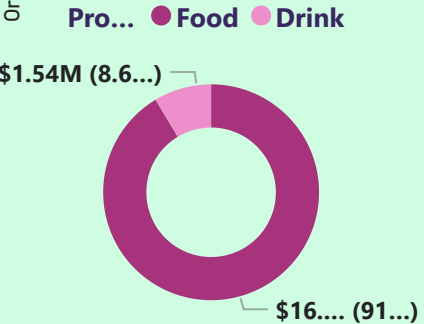
Revenue and Orders by Quarter



Revenue by Channel

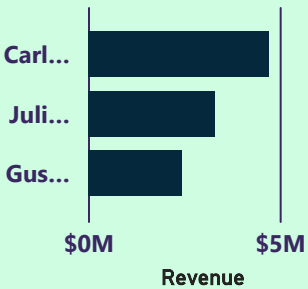


Revenue by ProductCategory



| Salesperson | Orders | Revenue | Average Ticket Price |
|------------------|----------|------------------|----------------------|
| Julieta Gomes | 99.00 | \$26,053.51 | \$263.17 |
| Estevan Souza | 1455.00 | \$3,49,897.22 | \$240.48 |
| Isabella Sousa | 1772.00 | \$8,70,301.84 | \$491.14 |
| Kaua Araujo | 2429.00 | \$8,21,424.61 | \$338.17 |
| Gustavo Barros | 2497.00 | \$6,64,172.30 | \$265.99 |
| Mateus Costa | 2767.00 | \$7,85,240.57 | \$283.79 |
| Julia Silva | 2973.00 | \$6,52,072.53 | \$219.33 |
| Leonardo Cardoso | 5901.00 | \$16,07,711.70 | \$272.45 |
| Felipe Goncalves | 6285.00 | \$16,76,337.10 | \$266.72 |
| Gustavo Gomes | 6790.00 | \$24,47,136.24 | \$360.40 |
| Carla Ferreira | 9570.00 | \$47,07,402.55 | \$491.89 |
| Julio Lima | 10022.00 | \$33,01,482.32 | \$329.42 |
| Total | 52560.00 | \$1,79,09,232.49 | \$340.74 |

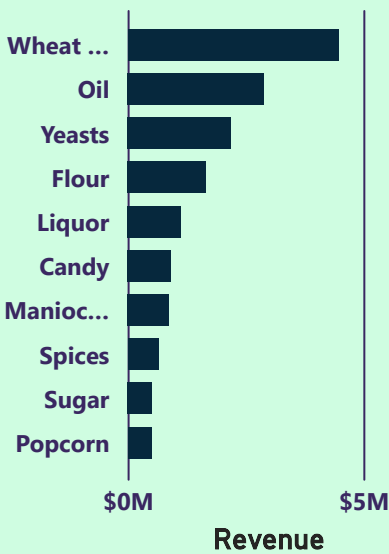
Revenue by Salesperson



Orders by Salesperson



Revenue by ProductGroup



Orders by ProductCategory

