

Credit Card Transaction Report

card_category	Sum of Revenue	Sum of total_trans_amt	Sum of interest_earned
Blue	47188612	37840749	66,14,172.62
Gold	2533682	2091362	3,84,755.16
Platinum	1135608	953314	1,61,629.05
Silver	5659109	4647596	8,21,922.98
Total	56517011	45533021	79,82,479.81

Revenue

57M

Total interests

46M

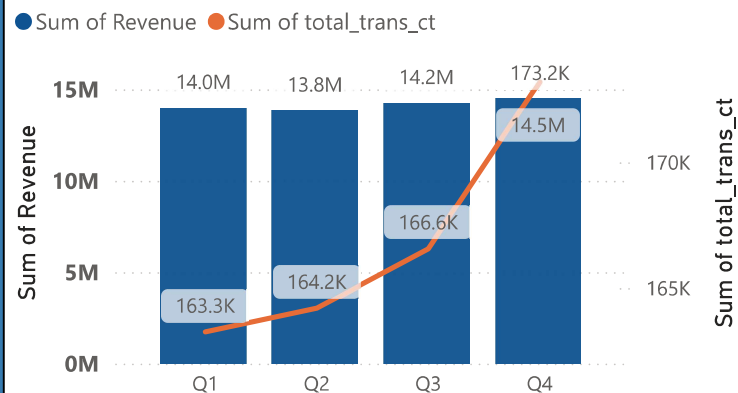
Amount

8M

Count

667K

QTR Revenue and Sum of total trans count



week_start_date

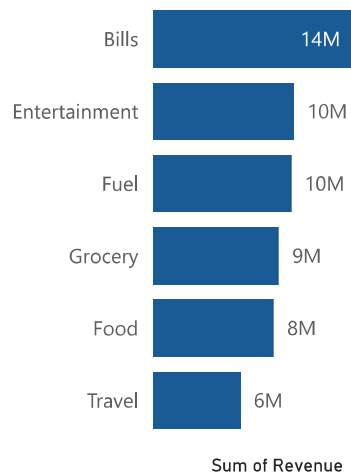
All

Q4 Q3 Q2 Q1

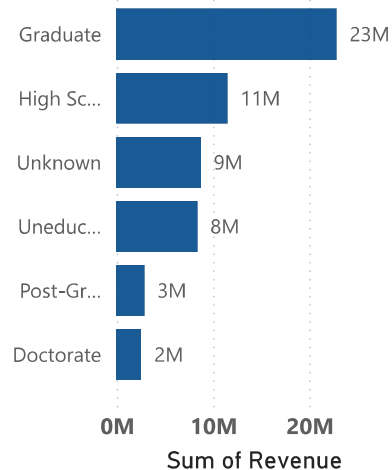
F M

Gold Silver Blue Platinum

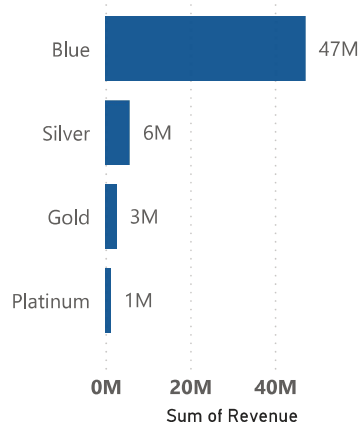
Revenue by expenditure Type



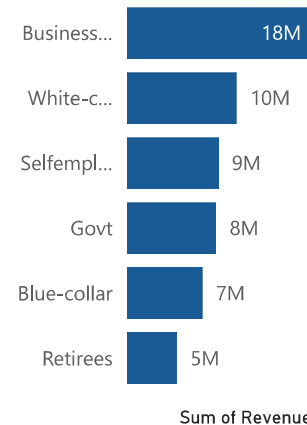
Revenue by Education Level



Revenue by Card Category



Revenue by Customers Job



Revenue by Use Chip

