

# ELECTRIC VEHICLE DATA ANALYSIS



Total vehicles  
1,50,413

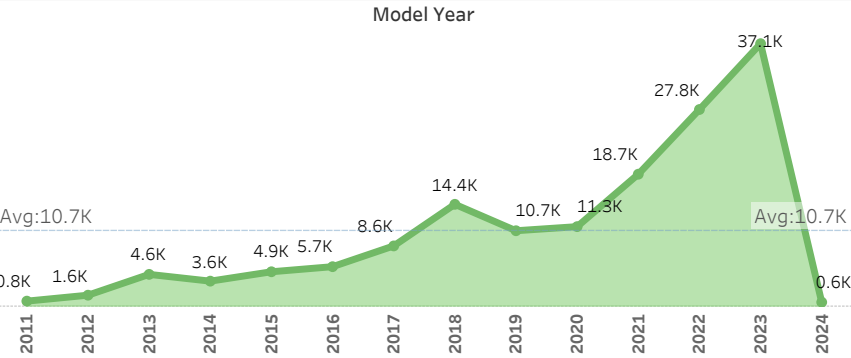
Average electric range  
67.83Miles

Total BEV vehicles  
1,16,745  
% of Total : 77.6%

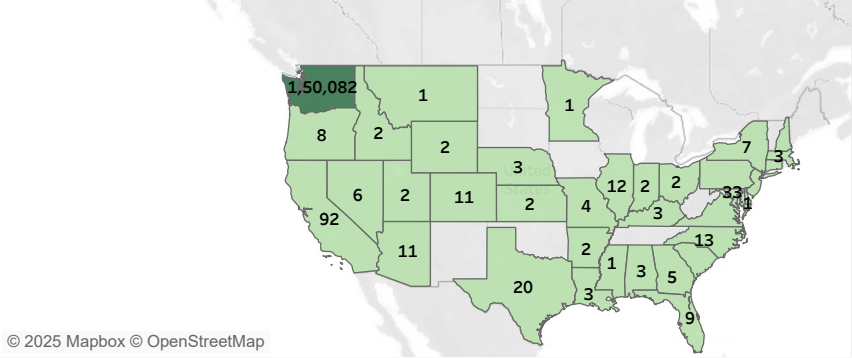
Total PHEV vehicles  
33,668  
% of Total : 22.4%

EV Type  
All

Total Vehicle by Model Year



Total Vehicle by State

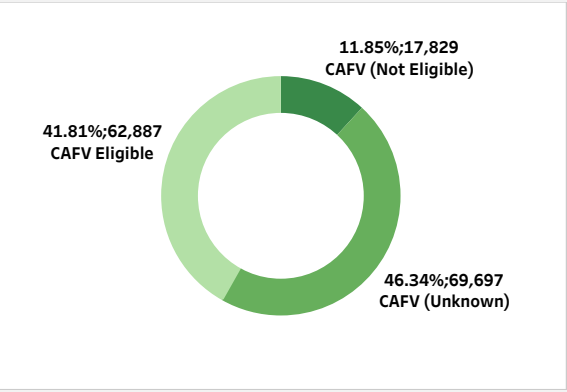


Model  
All

Total Vehicles by Model

Model	Make	EV Type	Total Ve..	% of Tot..
MODEL Y	TESLA	BEV	28,501	18.95%
MODEL 3	TESLA	BEV	27,708	18.42%
LEAF	NISSAN	BEV	13,187	8.77%
MODEL S	TESLA	BEV	7,609	5.06%
BOLT EV	CHEVROLET	BEV	5,732	3.81%
MODEL X	TESLA	BEV	5,114	3.40%
VOLT	CHEVROLET	PHEV	4,890	3.25%
ID.4	VOLKSWAGEN	BEV	2,999	1.99%
NIRO	KIA	BEV	1,854	1.23%
		PHEV	1,022	0.68%
PACIFICA	CHRYSLER	PHEV	2,642	1.76%
WRANGLER	JEEP	PHEV	2,626	1.75%
MUSTANG ..	FORD	BEV	2,619	1.74%
BRAND NEW TOYOTA	TOYOTA	BEV	2,535	1.68%

Total vehicle by CAVT Eliogibility



Top 10 Total Vehicles Make

Top N	10
TESLA	68,939 ;52.70%
NISSAN	13,497 ;10.32%
CHEVROLET	12,024 ;9.19%
FORD	7,601 ;5.81%
BMW	6,439 ;4.92%
KIA	6,198 ;4.74%
TOYOTA	5,219 ;3.99%
VOLKSWAGEN	4,074 ;3.11%
VOLVO	3,536 ;2.70%
JEEP	3,289 ;2.51%

State  
All