

HR ATTRITION DASHBOARD

How employees left organization

Attrition by Gender

Male

882

Female

588

Total Emp's
1470

Attrition Rate
16.1%

Total Attrition
237

Avg Age
37

Avg Salary
6.5K

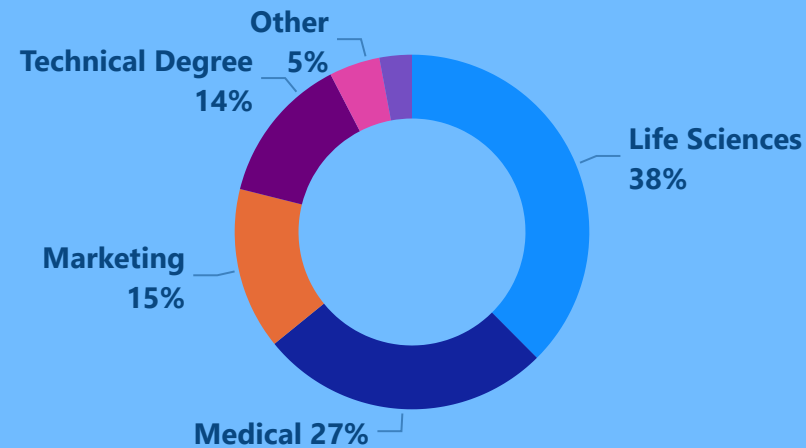
Avg Year's
7.0

Department

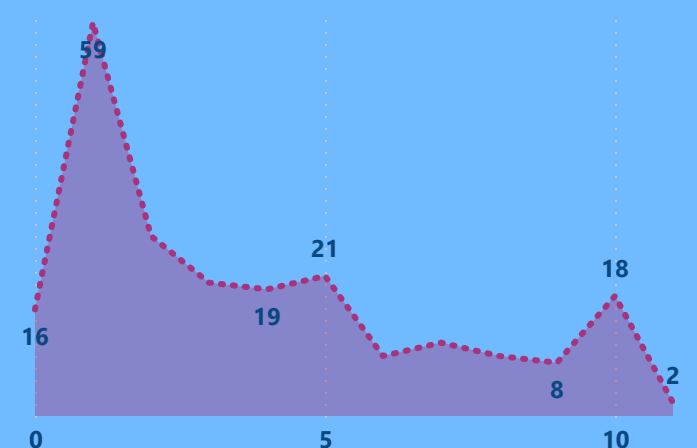
- ☐ Human Resources
- ☐ Research & Development
- ☐ Sales

JobRole	1	2	3	4	Total
Healthcare Representative	2	2	1	4	9
Human Resources	5	2	3	2	12
Laboratory Technician	20	8	21	13	62
Manager	1	2	1	1	5
Manufacturing Director	2	2	4	2	10
Research Director	0	1	1	0	2
Research Scientist	13	10	15	9	47
Sales Executive	16	9	18	14	57
Sales Representative	7	10	9	7	33
Total	66	46	73	52	237

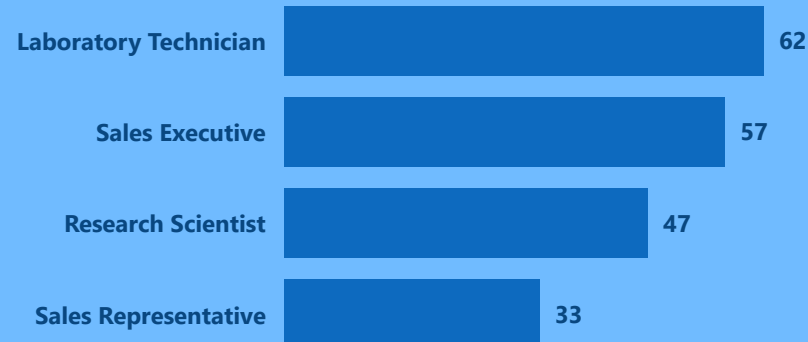
Attrition By Education



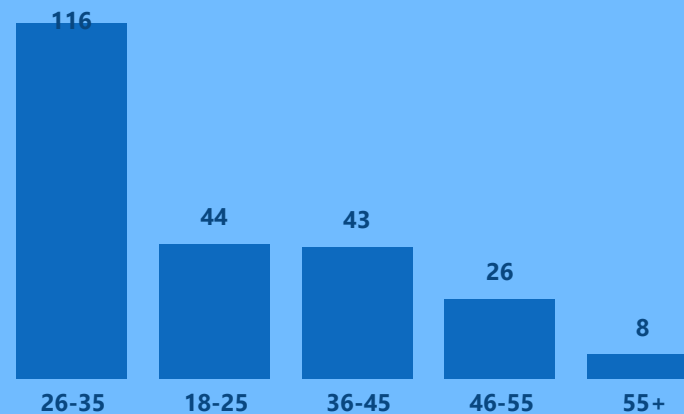
Attrition By Years At Company



Attrition By Job Role



Attrition By Age



Attrition By Salary

