

# blinkit

India's Last Minute App

## Filter Panel

Outlet Location Type

All

Outlet Size

All

Item Type

All

\$1.20M

TOTAL SALES



\$141

AVG SALES



8523

NO OF ITEMS



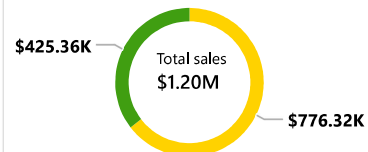
3.9

AVG RATING



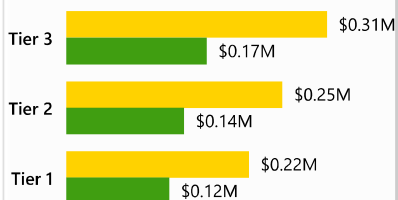
### FAT CONTENT

Low Fat Regular

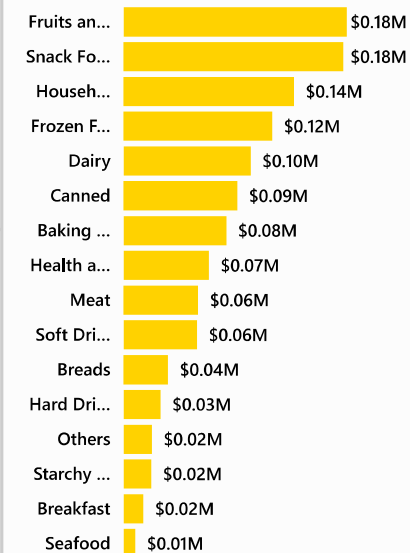


### FAT BY OUTLET

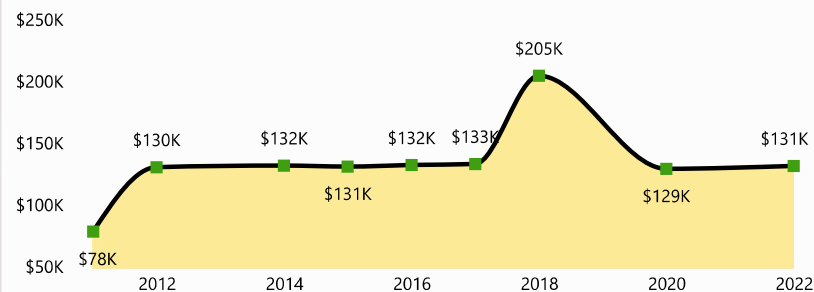
Low Fat Regular



### ITEM TYPE

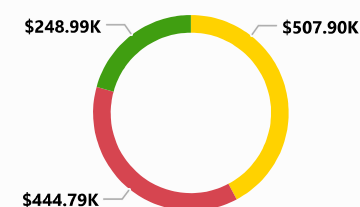


### OUTLET ESTABLISHMENT

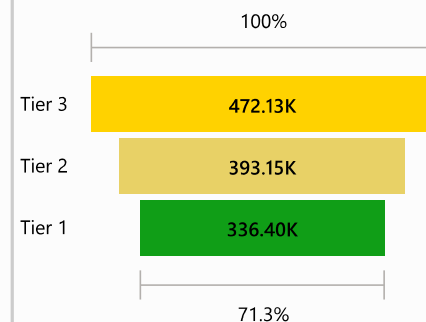


### OUTLET SIZE

Medium Small High



### OUTLET LOCATION



### OUTLET TYPE

Outlet Type	Total Sales	No of Items	Avg sales	Avg rating	Item Visibility
Supermarket Type1	787,549.89	5577	\$141	3.92	338.65
Grocery Store	151,939.15	1083	\$140	3.93	113.57
Supermarket Type2	131,477.78	928	\$142	3.93	56.62
Supermarket Type3	130,714.67	935	\$140	3.91	54.80