

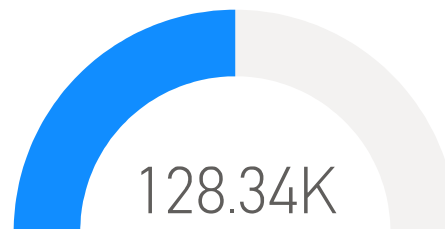
1.14M

Sum of Sales

128.34K

Sum of Profit

Sum of Profit and First Product Name



0.00K

256.69K

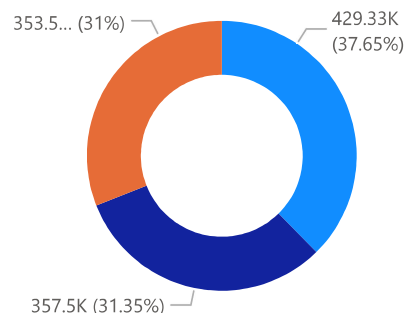
784.83

Sum of Discount

Region

- Central
- East
- South
- West

Sum of Sales, Sum of Profit and Sum of Quantity by Category

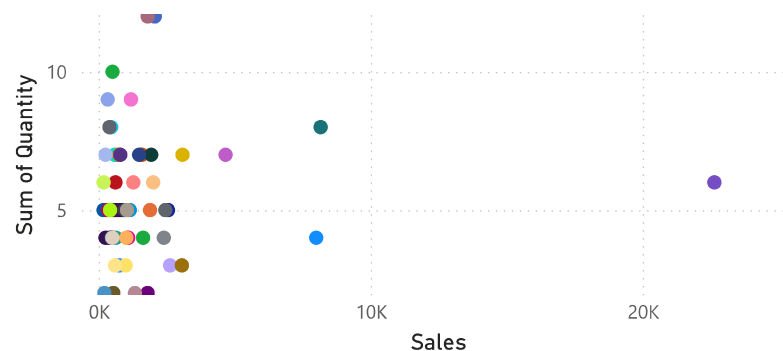


Category

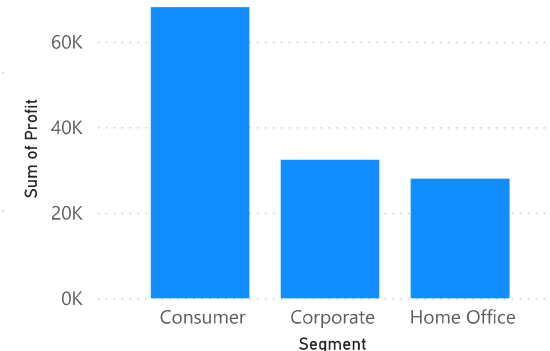
- Technology
- Office Supplies
- Furniture

Sum of Quantity and Sum of Year by Sales and Profit

Profit -3839.9904 -3399.98 -2929.4845 -2639.9912 -1850.9464

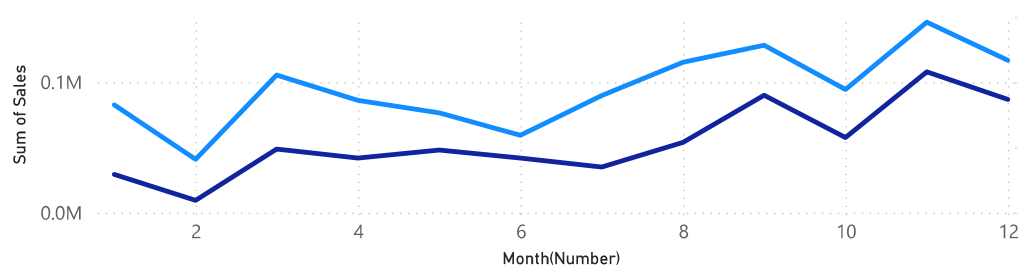


Sum of Profit, Sum of Sales and Sum of Quantity by Segment



Sum of Sales, Count of Region and Sum of Profit by Month(Number)

Sum of Sales Count of Region



Sum of Sales and Sum of Profit by Category

