


HR Analytics : Absenteeism



6.92

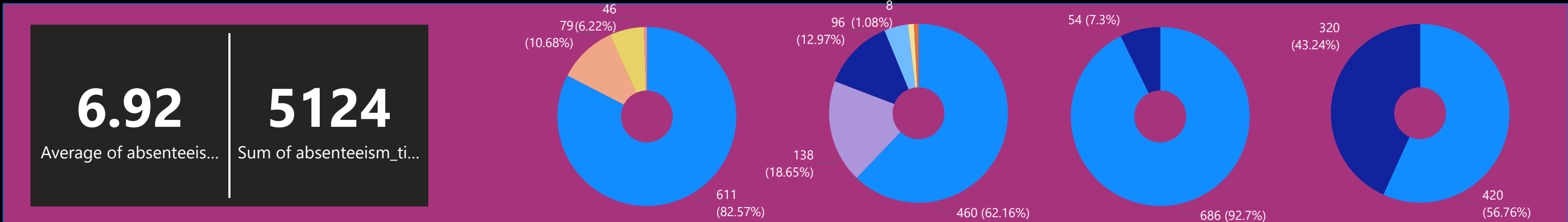
Average of absentees...

At 1489, 2 had the highest Sum of absenteeism_time_in_hours and was 169.26% higher than 5, which had the lowest Sum of absenteeism_time_in_hours at 553.

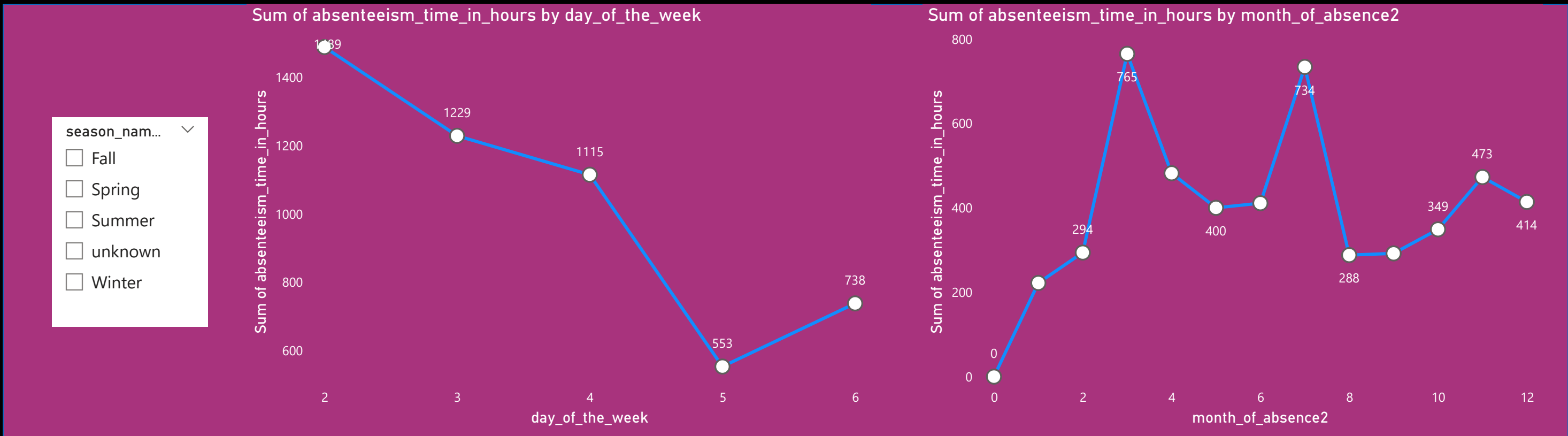
2 accounted for 29.06% of Sum of absenteeism_time_in_hours.

Across all 13 month_of_absence2, Sum of absenteeism_time_in_hours ranged from 0 to 765.

Employee and Categories



Time and Trends



Reasons and Comparisons

