

Credit Card Customer Report

Total Revenue

55.3M

Total Income

576M

Total Interest

7.8M

CSS

3.19

Q4

Q3

Q2

Q1

Week_Start_Date

All

Low

Medium

High

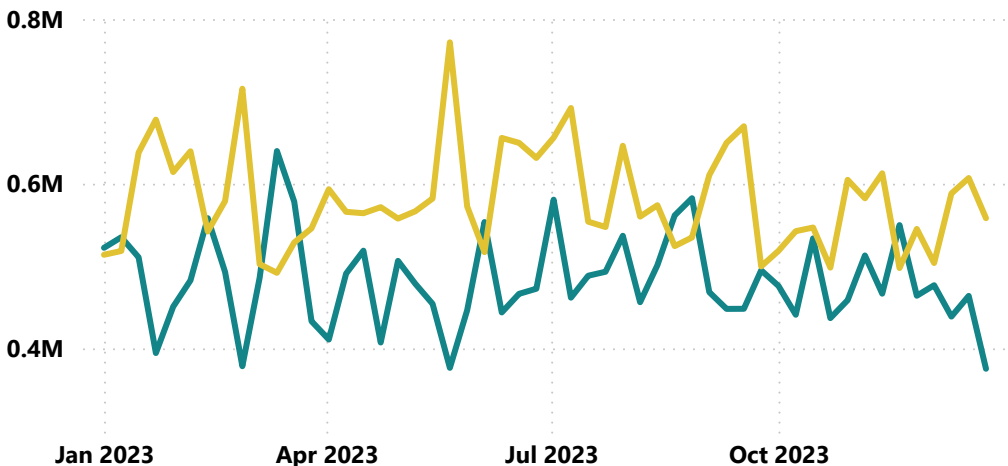
Silver

Blue

Gold


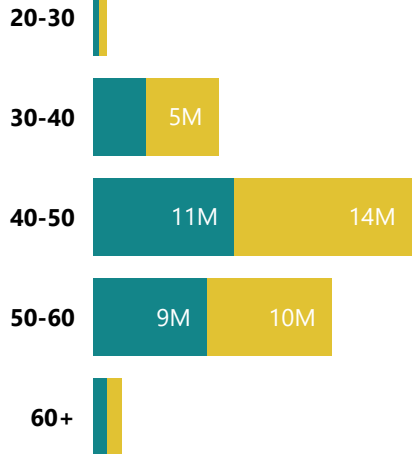
Platinum

Revenue Vs. Gender



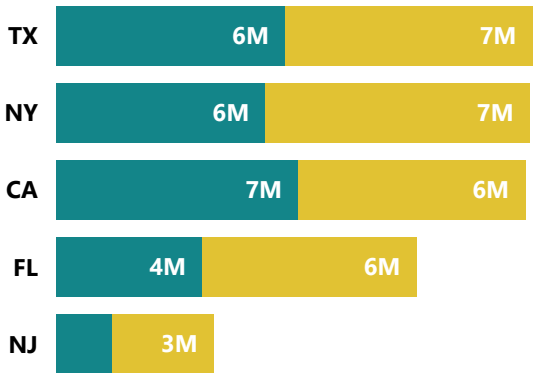
Age Group - Revenue

Gender ● F ● M

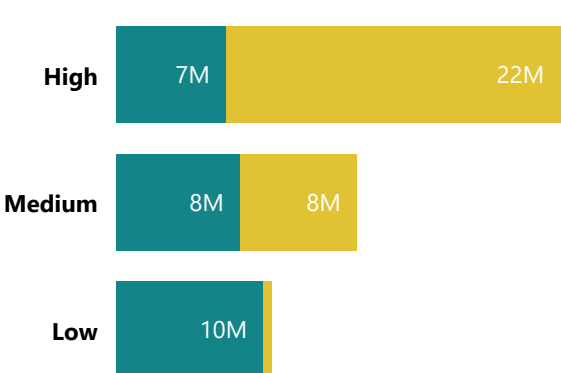


Customer_Job	Sum of Revenue	Sum of Total_Trans_Amt	Sum of Income
Blue-collar	69,04,278.57	5488838	72262158
Businessman	1,73,87,832.31	14285412	186959919
Govt	81,11,701.37	6507875	88773989
Retirees	45,35,184.24	3623120	48675030
Selfemployeed	82,61,757.81	6395026	75313288
White-collar	1,01,14,655.93	8221742	103930055
Total	5,53,15,410.23	44522013	575914439

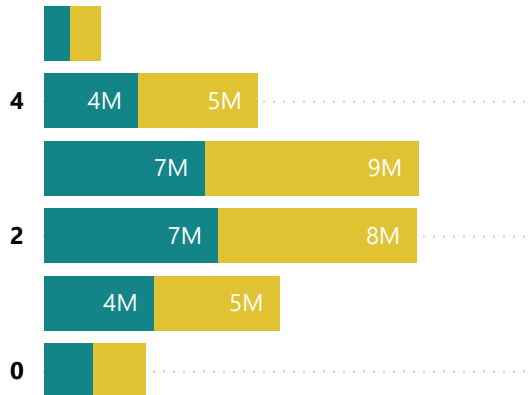
Top 5 States by Revenue



Income Group - Revenue



Dependent Count - Revenue



Education Level - Revenue

