
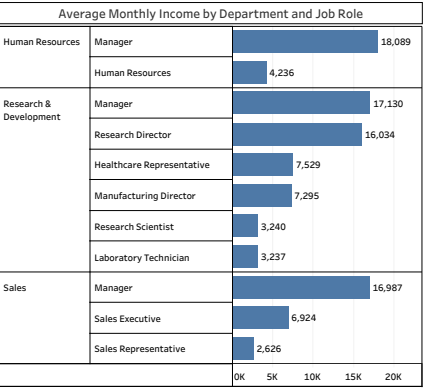
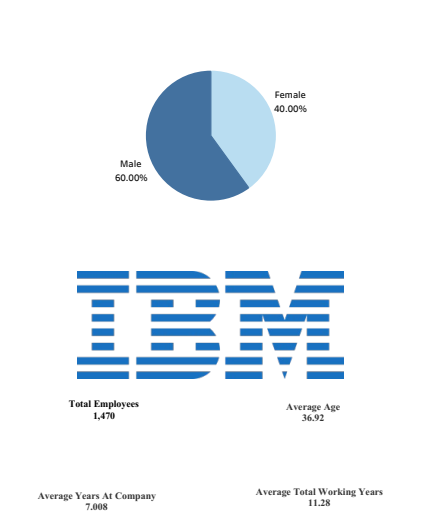


Average Age by Department and Job Role			
Department	Job Role	Female	Male
Human Resources	Human Resources	34.44	35.97
	Manager	50.50	47.71
Research & Development	Laboratory Technician	35.27	33.52
	Research Scientist	33.99	34.39
	Manufacturing Director	38.64	37.96
	Healthcare Representative	38.90	40.39
	Research Director	41.91	45.47
	Manager	47.50	44.73
Sales	Sales Representative	30.05	30.62
	Sales Executive	37.83	36.25
	Manager	47.32	47.39

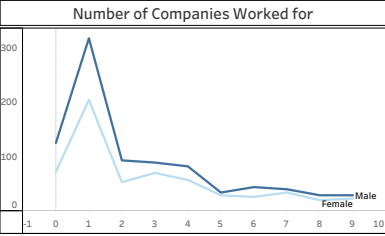


Total Employees by Education Field	
Life Sciences	606
Medical	464
Marketing	159
Technical Degree	132
Other	82
Human Resources	27

Gender



Gender and Job Role		
	Female	Male
Sales Executive	132	194
Research Scientist	114	178
Laboratory Technician	85	174
Manufacturing Director	72	73
Healthcare Representative	51	80
Manager	47	55
Sales Representative	38	45
Research Director	33	47
Human Resources	16	36



Total Employees by Department and Job Role		
Human Resources	Human Resources	52
	Manager	11
Research & Development	Research Scientist	292
	Laboratory Technician	259
	Manufacturing Director	145
	Healthcare Representative	131
	Research Director	80
	Manager	54
Sales	Sales Executive	326
	Sales Representative	83
	Manager	37

Gender
Female
Male
Employee Count
1,470