

Cucumber Report

17 Dec 2024, 23:13:15

Start : Dec 17, 11:06:35.606 pm

End : Dec 17, 11:13:14.512 pm

Duration : 6 m 38.906 s

Features

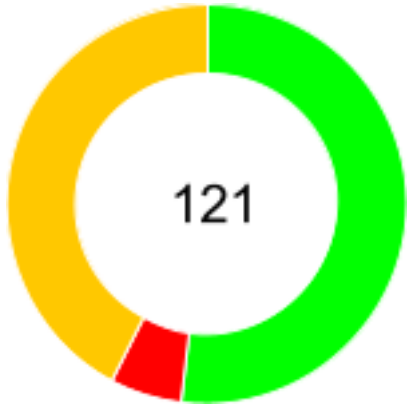
Scenarios

Steps

PASSED - 2
FAILED - 2
SKIPPED - 0

PASSED - 2
FAILED - 7
SKIPPED - 0

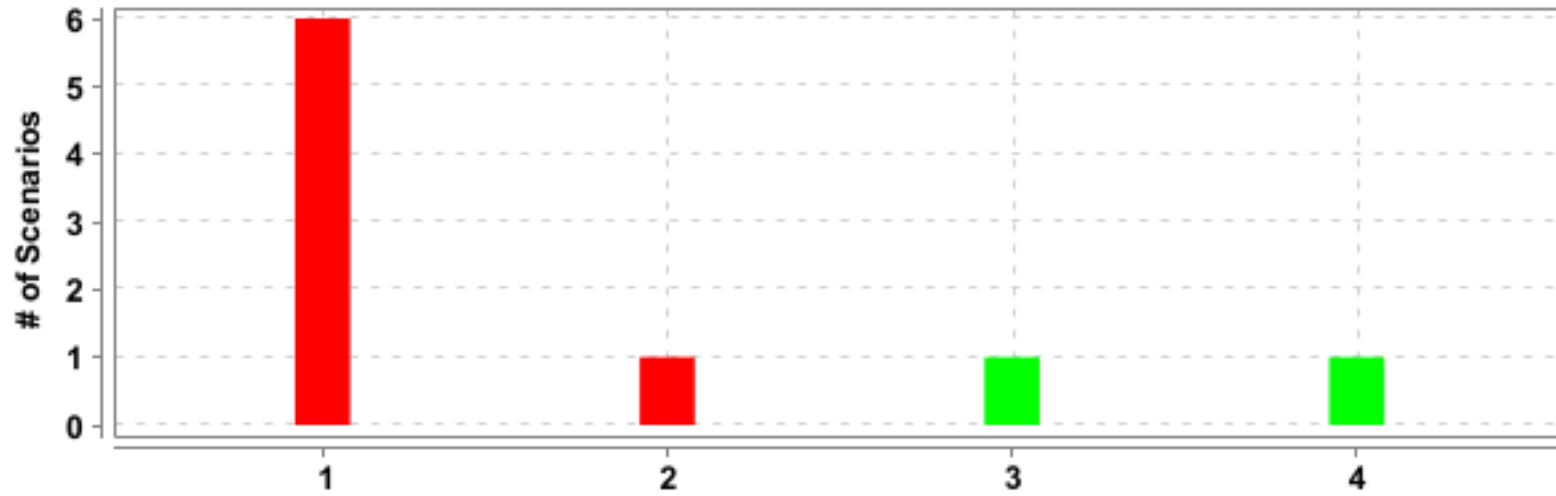
PASSED - 63
FAILED - 7
SKIPPED - 51



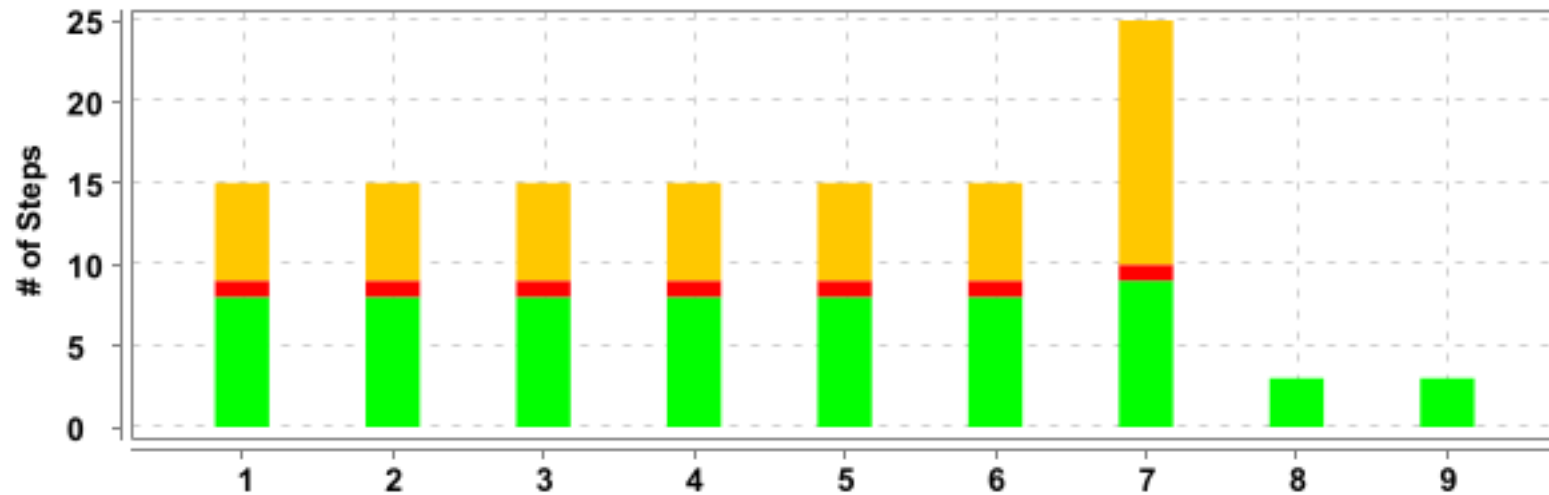
| Feature | | Scenario | | | | Step | | | |
|------------------------|--------------|----------|---|---|---|------|----|---|----|
| Name | Duration | T | P | F | S | T | P | F | S |
| <u>Desktop Menu</u> | 4 m 42.189 s | 6 | 0 | 6 | 0 | 90 | 48 | 6 | 36 |
| <u>Desktop Menu</u> | 1 m 7.362 s | 1 | 0 | 1 | 0 | 25 | 9 | 1 | 15 |
| <u>My Account</u> | 3.605 s | 1 | 1 | 0 | 0 | 3 | 3 | 0 | 0 |
| <u>TopMenu Feature</u> | 45.720 s | 1 | 1 | 0 | 0 | 3 | 3 | 0 | 0 |

| # | Feature Name | Scenario Name |
|---|---------------------|--|
| 1 | <u>Desktop Menu</u> | <u>Verify Product Added To ShoppingCart Successfully</u> |
| 2 | | <u>Verify Product Added To ShoppingCart Successfully</u> |
| 3 | | <u>Verify Product Added To ShoppingCart Successfully</u> |
| 4 | | <u>Verify Product Added To ShoppingCart Successfully</u> |
| 5 | | <u>Verify Product Added To ShoppingCart Successfully</u> |
| 6 | | <u>Verify Product Added To ShoppingCart Successfully</u> |
| 7 | | <u>Verify That User Place Order Successfully</u> |

| TAG | Scenario | | | | Feature | | | |
|---------|----------|---|---|---|---------|---|---|---|
| Name | T | P | F | S | T | P | F | S |
| @sanity | 9 | 2 | 7 | 0 | 4 | 2 | 2 | 0 |





| # | Feature Name | T | P | F | S | Duration |
|---|------------------------|---|---|---|---|--------------|
| 1 | <u>Desktop Menu</u> | 6 | 0 | 6 | 0 | 4 m 42.189 s |
| 2 | <u>Desktop Menu</u> | 1 | 0 | 1 | 0 | 1 m 7.362 s |
| 3 | <u>My Account</u> | 1 | 1 | 0 | 0 | 3.605 s |
| 4 | <u>TopMenu Feature</u> | 1 | 1 | 0 | 0 | 45.720 s |

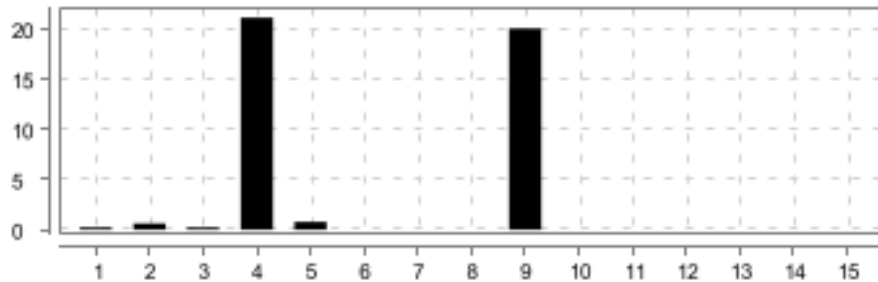
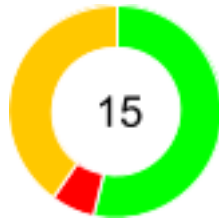


| # | Feature Name | Scenario Name | T | P | F | S | Duration |
|---|------------------------|--|----|---|---|----|-------------|
| 1 | <u>Desktop Menu</u> | <u>Verify Product Added To ShoppingCart Successfully</u> | 15 | 8 | 1 | 6 | 47.526 s |
| 2 | | <u>Verify Product Added To ShoppingCart Successfully</u> | 15 | 8 | 1 | 6 | 46.379 s |
| 3 | | <u>Verify Product Added To ShoppingCart Successfully</u> | 15 | 8 | 1 | 6 | 47.745 s |
| 4 | | <u>Verify Product Added To ShoppingCart Successfully</u> | 15 | 8 | 1 | 6 | 46.169 s |
| 5 | | <u>Verify Product Added To ShoppingCart Successfully</u> | 15 | 8 | 1 | 6 | 45.953 s |
| 6 | | <u>Verify Product Added To ShoppingCart Successfully</u> | 15 | 8 | 1 | 6 | 48.342 s |
| 7 | | <u>Verify That User Place Order Successfully</u> | 25 | 9 | 1 | 15 | 1 m 7.362 s |
| 8 | <u>My Account</u> | <u>Verify User Should Navigate To LoginPage Successfully</u> | 3 | 3 | 0 | 0 | 3.605 s |
| 9 | <u>TopMenu Feature</u> | <u>Verify User Should Navigate To Laptops And NotebooksPage Successfully</u> | 3 | 3 | 0 | 0 | 45.720 s |

Desktop Menu

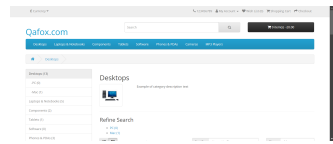
| | | | | | |
|--|-------------------------|--|---|---|---|
| FAILED | DURATION - 4 m 42.189 s | Scenarios Total - 6 Pass - 0 Fail - 6 Skip - 0 |  | Steps Total - 90 Pass - 48 Fail - 6 Skip - 36 |  |
| / 11:06:35.606 pm // 11:11:17.795 pm / | | | | | |
| | | | | | |

Verify Product Added To ShoppingCart Successfully

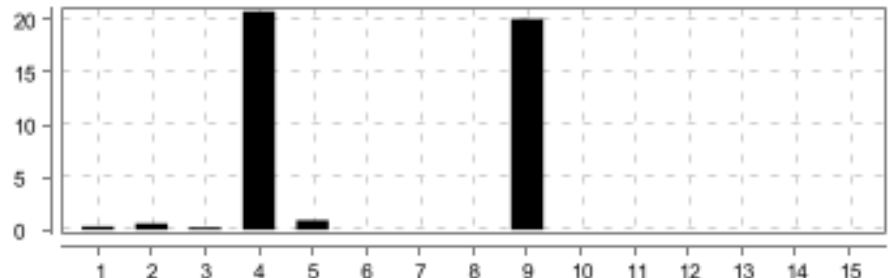
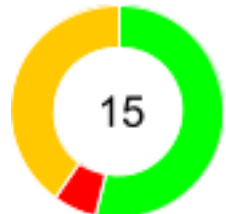
| | | | | |
|--|--|--|--|---|
| <div>FAILED</div> <div>DURATION - 47.526 s</div> | |  | <div>Steps</div> <div>Total - 15</div> <div>Pass - 8</div> <div>Fail - 1</div> <div>Skip - 6</div> |  |
| / 11:06:35.606 pm // 11:07:23.132 pm / | | | | |
| Desktop Menu | | | | |
| @sanity | | | | |

| # | Step / Hook Details | Status | Duration |
|---|---|--------|----------|
| 1 | When I Mouse hover on Currency Dropdown and click | PASSED | 0.232 s |
| 2 | And I Mouse hover on £Pound Sterling and click | PASSED | 0.637 s |
| 3 | When I mouse hover on "Desktops" Tab and click | PASSED | 0.227 s |
| 4 | And I call selectMenu method and pass the menu = "Show All Desktops" | PASSED | 21.151 s |
| 5 | And I select Sort By position "Name (A - Z)" | PASSED | 0.784 s |
| 6 | And I Select product "HTC Touch HD" | PASSED | 0.000 s |
| 7 | And I should see the Text "HTC Touch HD" | PASSED | 0.000 s |
| 8 | And I Enter Qty 1 using Select class. | PASSED | 0.001 s |
| 9 | And I Click on Add to Cart button | FAILED | 20.079 s |
| | org.openqa.selenium.NoSuchElementException: no such element: Unable to locate element: {"method":"xpath","selector":"//button[@id='button-cart']"} (Session info: chrome=131.0.6778.140) For documentation on this error, please visit: https://www.selenium.dev/documentation/webdriver/troubleshooting/errors#no-such-element-exception Build info: version: '4.26.0', revision: '8ccf0219d7' System info: os.name: 'Windows 11', os.arch: 'amd64', os.version: '10.0', java.version: '17.0.8' Driver info: org.openqa.selenium.chrome.ChromeDriver Command: [9c3817592708e43ab3d3d4af2c01246c, findElement {value=//button[@id='button-cart'], using=xpath}] Capabilities {acceptInsecureCerts: false, browserName: chrome, browserVersion: 131.0.6778.140, chrome: {chromedriverVersion: 131.0.6778.108 (3b014839fbc..., userDataDir: C:\Users\neelt\AppData\Loca...}, fedcm:accounts: true, goog:chromeOptions: {debuggerAddress: localhost:61366}, networkConnectionEnabled: false, pageLoadStrategy: normal, platformName: windows, proxy: Proxy(), se.cdp: ws://localhost:61366/devtoo..., se.cdpVersion: | | |

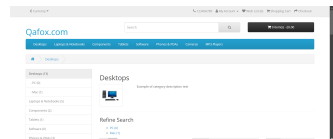
| # | Step / Hook Details | Status | Duration |
|----|---|---------|----------|
| | <p>131.0.6778.140, setWindowRect: true, strictFileInteractability: false, timeouts: {implicit: 0, pageLoad: 300000, script: 30000}, unhandledPromptBehavior: dismiss and notify, webauthn:extension:credBlob: true, webauthn:extension:largeBlob: true, webauthn:extension:minPinLength: true, webauthn:extension:prf: true, webauthn:virtualAuthenticators: true} Session ID: 9c3817592708e43ab3d3d4af2c01246c</p> <p>at java.base/jdk.internal.reflect.NativeConstructorAccessorImpl.newInstance0(Native Method) at java.base/jdk.internal.reflect.NativeConstructorAccessorImpl.newInstance(NativeConstructorAccessorImpl.java:77) at java.base/jdk.internal.reflect.DelegatingConstructorAccessorImpl.newInstance(DelegatingConstructorAccessorImpl.java:45) at java.base/java.lang.reflect.Constructor.newInstanceWithCaller(Constructor.java:499) at java.base/java.lang.reflect.Constructor.newInstance(Constructor.java:480) at org.openqa.selenium.remote.ErrorCodec.decode(ErrorCodec.java:167) at org.openqa.selenium.remote.codec.w3c.W3CHttpResponseCodec.decode(W3CHttpResponseCodec.java:138) at org.openqa.selenium.remote.codec.w3c.W3CHttpResponseCodec.decode(W3CHttpResponseCodec.java:50) at org.openqa.selenium.remote.HttpCommandExecutor.execute(HttpCommandExecutor.java:190) at org.openqa.selenium.remote.service.DriverCommandExecutor.invokeExecute(DriverCommandExecutor.java:216) at org.openqa.selenium.remote.service.DriverCommandExecutor.execute(DriverCommandExecutor.java:174) at org.openqa.selenium.remote.RemoteWebDriver.execute(RemoteWebDriver.java:545) at org.openqa.selenium.remote.ElementLocation\$ElementFinder\$2.findElement(ElementLocation.java:165) at org.openqa.selenium.remote.ElementLocation.findElement(ElementLocation.java:59) at org.openqa.selenium.remote.RemoteWebDriver.findElement(RemoteWebDriver.java:368) at org.openqa.selenium.remote.RemoteWebDriver.findElement(RemoteWebDriver.java:362) at org.openqa.selenium.support.pagefactory.DefaultElementLocator.findElement(DefaultElementLocator.java:68) at org.openqa.selenium.support.pagefactory.internal.LocatingElementHandler.invoke(LocatingElementHandler.java:38) at jdk.proxy2/jdk.proxy2.\$Proxy30.click(Unknown Source) at com.tutorialsninja.demo.utilities.Utility.clickOnElement(Utility.java:49) at com.tutorialsninja.demo.pages.ProductPage.clickOnTheAddToCart(ProductPage.java:51) at com.tutorialsninja.demo.steps.ProductStep.iClickOnAddToCartButton(ProductStep.java:33) at ?.I Click on Add to Cart button(file:///C:/Users/neelt/IdeaProjects/com-tutorialsninja-cucumber/src/test/resources/features/desktopstest.feature:24)</p> <p>* Not displayable characters are replaced by '?'. </p> | | |
| 10 | And I should see the Message Success: You have added "HTC Touch HD" to your shopping cart! | SKIPPED | 0.000 s |
| 11 | And I Click on link shopping cart display into success message | SKIPPED | 0.000 s |
| 12 | And I should see the text "Shopping Cart" | SKIPPED | 0.000 s |
| 13 | And I should see the Product name "HTC Touch HD" | SKIPPED | 0.000 s |
| 14 | And I should see the Model "Product 1" | SKIPPED | 0.000 s |
| 15 | Then I should see the Total "£74.73" | SKIPPED | 0.000 s |
| | AFTER - com.tutorialsninja.demo.steps.Hooks.tearDown(io.cucumber.java.Scenario) | PASSED | 0.478 s |
| | Verify Product Added To ShoppingCart Successfully | | |

| # | Step / Hook Details | Status | Duration |
|---|---|--------|----------|
| |  | | |

Verify Product Added To ShoppingCart Successfully

| | | | | |
|--|--|--|--|---|
| <div>FAILED</div> <div>DURATION - 46.379 s</div> | |  | <div>Steps</div> <div>Total - 15</div> <div>Pass - 8</div> <div>Fail - 1</div> <div>Skip - 6</div> |  |
| / 11:07:23.186 pm // 11:08:09.565 pm / | | | | |
| Desktop Menu | | | | |
| @sanity | | | | |

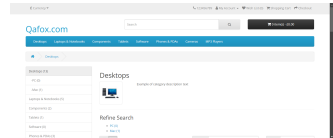
| # | Step / Hook Details | Status | Duration |
|---|--|--------|----------|
| 1 | When I Mouse hover on Currency Dropdown and click | PASSED | 0.323 s |
| 2 | And I Mouse hover on £Pound Sterling and click | PASSED | 0.592 s |
| 3 | When I mouse hover on “Desktops” Tab and click | PASSED | 0.229 s |
| 4 | And I call selectMenu method and pass the menu = “Show All Desktops” | PASSED | 20.774 s |
| 5 | And I select Sort By position "Name (A - Z)" | PASSED | 0.896 s |
| 6 | And I Select product “iPhone” | PASSED | 0.001 s |
| 7 | And I should see the Text "iPhone" | PASSED | 0.002 s |
| 8 | And I Enter Qty 1 using Select class. | PASSED | 0.001 s |
| 9 | And I Click on Add to Cart button | FAILED | 20.047 s |
| | org.openqa.selenium.NoSuchElementException: no such element: Unable to locate element: {"method":"xpath","selector":"//button[@id='button-cart']} (Session info: chrome=131.0.6778.140) For documentation on this error, please visit: https://www.selenium.dev/documentation/webdriver/troubleshooting/errors#no-such-element-exception Build info: version: '4.26.0', revision: '8ccf0219d7' System info: os.name: 'Windows 11', os.arch: 'amd64', os.version: '10.0', java.version: '17.0.8' Driver info: org.openqa.selenium.chrome.ChromeDriver Command: [ee6d9ef628f47df8f09a3154681d9b24, findElement {value=//button[@id='button-cart'], using=xpath}] Capabilities {acceptInsecureCerts: false, browserName: chrome, browserVersion: 131.0.6778.140, chrome: {chromedriverVersion: 131.0.6778.108 (3b014839fbc..., userDataDir: C:\Users\neelt\AppData\Loca...}, fedcm:accounts: true, goog:chromeOptions: {debuggerAddress: localhost:61392}, networkConnectionEnabled: false, pageLoadStrategy: normal, platformName: windows, proxy: Proxy(), se:cdp: ws://localhost:61392/devtoo..., se:cdpVersion: 131.0.6778.140, setWindowRect: true, strictFileInteractability: false, timeouts: {implicit: 0, pageLoad: 300000, script: 30000}, unhandledPromptBehavior: dismiss and notify, webauthn:extension:credBlob: true, webauthn:extension:largeBlob: true, webauthn:extension:minPinLength: true, webauthn:extension:prf: true, webauthn:virtualAuthenticators: true} Session ID: | | |

| # | Step / Hook Details | Status | Duration |
|----|---|---------|----------|
| | <p>ee6d9ef628f47df8f09a3154681d9b24</p> <p>at java.base/jdk.internal.reflect.NativeConstructorAccessorImpl.newInstance0(Native Method) at java.base/jdk.internal.reflect.NativeConstructorAccessorImpl.newInstance(NativeConstructorAccessorImpl.java:77) at java.base/jdk.internal.reflect.DelegatingConstructorAccessorImpl.newInstance(DelegatingConstructorAccessorImpl.java:45) at java.base/java.lang.reflect.Constructor.newInstanceWithCaller(Constructor.java:499) at java.base/java.lang.reflect.Constructor.newInstance(Constructor.java:480) at org.openqa.selenium.remote.ErrorCodec.decode(ErrorCodec.java:167) at org.openqa.selenium.remote.codec.w3c.W3CHttpResponseCodec.decode(W3CHttpResponseCodec.java:138) at org.openqa.selenium.remote.codec.w3c.W3CHttpResponseCodec.decode(W3CHttpResponseCodec.java:50) at org.openqa.selenium.remote.HttpCommandExecutor.execute(HttpCommandExecutor.java:190) at org.openqa.selenium.remote.service.DriverCommandExecutor.invokeExecute(DriverCommandExecutor.java:216) at org.openqa.selenium.remote.service.DriverCommandExecutor.execute(DriverCommandExecutor.java:174) at org.openqa.selenium.remote.RemoteWebDriver.execute(RemoteWebDriver.java:545) at org.openqa.selenium.remote.ElementLocation\$ElementFinder\$2.findElement(ElementLocation.java:165) at org.openqa.selenium.remote.ElementLocation.findElement(ElementLocation.java:59) at org.openqa.selenium.remote.RemoteWebDriver.findElement(RemoteWebDriver.java:368) at org.openqa.selenium.remote.RemoteWebDriver.findElement(RemoteWebDriver.java:362) at org.openqa.selenium.support.pagefactory.DefaultElementLocator.findElement(DefaultElementLocator.java:68) at org.openqa.selenium.support.pagefactory.internal.LocatingElementHandler.invoke(LocatingElementHandler.java:38) at jdk.proxy2/jdk.proxy2.\$Proxy30.click(Unknown Source) at com.tutorialsninja.demo.utilities.Utility.clickOnElement(Utility.java:49) at com.tutorialsninja.demo.pages.ProductPage.clickOnTheAddToCart(ProductPage.java:51) at com.tutorialsninja.demo.steps.ProductStep.iClickOnAddToCartButton(ProductStep.java:33) at ?.I Click on Add to Cart button(file:///C:/Users/neelt/IdeaProjects/com-tutorialsninja-cucumber/src/test/resources/features/desktopstest.feature:24) * Not displayable characters are replaced by '?'. </p> | | |
| 10 | And I should see the Message Success: You have added "iPhone" to your shopping cart! | SKIPPED | 0.000 s |
| 11 | And I Click on link shopping cart display into success message | SKIPPED | 0.000 s |
| 12 | And I should see the text "Shopping Cart" | SKIPPED | 0.000 s |
| 13 | And I should see the Product name "iPhone" | SKIPPED | 0.000 s |
| 14 | And I should see the Model "product 11" | SKIPPED | 0.001 s |
| 15 | Then I should see the Total "£75.46" | SKIPPED | 0.000 s |
| | AFTER - com.tutorialsninja.demo.steps.Hooks.tearDown(io.cucumber.java.Scenario) | PASSED | 0.482 s |
| | Verify Product Added To ShoppingCart Successfully | | |
| |  | | |

Verify Product Added To ShoppingCart Successfully

| <div>FAILED</div> <div>DURATION - 47.745 s</div> | | <table border="1"><thead><tr><th>Step</th><th>Duration (s)</th></tr></thead><tbody><tr><td>1</td><td>0.5</td></tr><tr><td>2</td><td>1.0</td></tr><tr><td>3</td><td>0.2</td></tr><tr><td>4</td><td>20.98</td></tr><tr><td>5</td><td>0.8</td></tr><tr><td>6</td><td>0.0</td></tr><tr><td>7</td><td>0.0</td></tr><tr><td>8</td><td>0.0</td></tr><tr><td>9</td><td>20.07</td></tr><tr><td>10</td><td>0.0</td></tr><tr><td>11</td><td>0.0</td></tr><tr><td>12</td><td>0.0</td></tr><tr><td>13</td><td>0.0</td></tr><tr><td>14</td><td>0.0</td></tr><tr><td>15</td><td>0.0</td></tr></tbody></table> | Step | Duration (s) | 1 | 0.5 | 2 | 1.0 | 3 | 0.2 | 4 | 20.98 | 5 | 0.8 | 6 | 0.0 | 7 | 0.0 | 8 | 0.0 | 9 | 20.07 | 10 | 0.0 | 11 | 0.0 | 12 | 0.0 | 13 | 0.0 | 14 | 0.0 | 15 | 0.0 | <div>Steps</div> <div>Total - 15</div> <div>Pass - 8</div> <div>Fail - 1</div> <div>Skip - 6</div> <div></div> |
|--|--------------|--|------|--------------|---|-----|---|-----|---|-----|---|-------|---|-----|---|-----|---|-----|---|-----|---|-------|----|-----|----|-----|----|-----|----|-----|----|-----|----|-----|--|
| Step | Duration (s) | | | | | | | | | | | | | | | | | | | | | | | | | | | | | | | | | | |
| 1 | 0.5 | | | | | | | | | | | | | | | | | | | | | | | | | | | | | | | | | | |
| 2 | 1.0 | | | | | | | | | | | | | | | | | | | | | | | | | | | | | | | | | | |
| 3 | 0.2 | | | | | | | | | | | | | | | | | | | | | | | | | | | | | | | | | | |
| 4 | 20.98 | | | | | | | | | | | | | | | | | | | | | | | | | | | | | | | | | | |
| 5 | 0.8 | | | | | | | | | | | | | | | | | | | | | | | | | | | | | | | | | | |
| 6 | 0.0 | | | | | | | | | | | | | | | | | | | | | | | | | | | | | | | | | | |
| 7 | 0.0 | | | | | | | | | | | | | | | | | | | | | | | | | | | | | | | | | | |
| 8 | 0.0 | | | | | | | | | | | | | | | | | | | | | | | | | | | | | | | | | | |
| 9 | 20.07 | | | | | | | | | | | | | | | | | | | | | | | | | | | | | | | | | | |
| 10 | 0.0 | | | | | | | | | | | | | | | | | | | | | | | | | | | | | | | | | | |
| 11 | 0.0 | | | | | | | | | | | | | | | | | | | | | | | | | | | | | | | | | | |
| 12 | 0.0 | | | | | | | | | | | | | | | | | | | | | | | | | | | | | | | | | | |
| 13 | 0.0 | | | | | | | | | | | | | | | | | | | | | | | | | | | | | | | | | | |
| 14 | 0.0 | | | | | | | | | | | | | | | | | | | | | | | | | | | | | | | | | | |
| 15 | 0.0 | | | | | | | | | | | | | | | | | | | | | | | | | | | | | | | | | | |
| / 11:08:09.570 pm // 11:08:57.315 pm / | | | | | | | | | | | | | | | | | | | | | | | | | | | | | | | | | | | |
| Desktop Menu | | | | | | | | | | | | | | | | | | | | | | | | | | | | | | | | | | | |
| @sanity | | | | | | | | | | | | | | | | | | | | | | | | | | | | | | | | | | | |

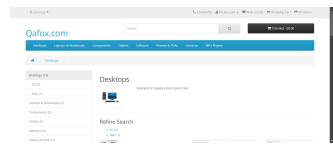
| # | Step / Hook Details | Status | Duration |
|---|--|--------|----------|
| 1 | When I Mouse hover on Currency Dropdown and click | PASSED | 0.516 s |
| 2 | And I Mouse hover on £Pound Sterling and click | PASSED | 0.965 s |
| 3 | When I mouse hover on "Desktops" Tab and click | PASSED | 0.158 s |
| 4 | And I call selectMenu method and pass the menu = "Show All Desktops" | PASSED | 20.980 s |
| 5 | And I select Sort By position "Name (A - Z)" | PASSED | 0.737 s |
| 6 | And I Select product "iPod Classic" | PASSED | 0.000 s |
| 7 | And I should see the Text "iPod Classic" | PASSED | 0.000 s |
| 8 | And I Enter Qty 1 using Select class. | PASSED | 0.000 s |
| 9 | And I Click on Add to Cart button | FAILED | 20.067 s |
| | <p>org.openqa.selenium.NoSuchElementException: no such element: Unable to locate element: {"method":"xpath","selector":"//button[@id='button-cart']"} (Session info: chrome=131.0.6778.140) For documentation on this error, please visit: https://www.selenium.dev/documentation/webdriver/troubleshooting/errors#no-such-element-exception Build info: version: '4.26.0', revision: '8ccf0219d7' System info: os.name: 'Windows 11', os.arch: 'amd64', os.version: '10.0', java.version: '17.0.8' Driver info: org.openqa.selenium.chrome.ChromeDriver Command: [9f4aa7c437c2de14bb1dc5487498ec49, findElement {value=//button[@id='button-cart'], using=xpath}] Capabilities {acceptInsecureCerts: false, browserName: chrome, browserVersion: 131.0.6778.140, chrome: {chromedriverVersion: 131.0.6778.108 (3b014839fbc..., userDataDir: C:\Users\neelt\AppData\Loca...}, fedcm:accounts: true, goog:chromeOptions: {debuggerAddress: localhost:61428}, networkConnectionEnabled: false, pageLoadStrategy: normal, platformName: windows, proxy: Proxy(), se.cdp: ws://localhost:61428/devtoo..., se.cdpVersion: 131.0.6778.140, setWindowRect: true, strictFileInteractability: false, timeouts: {implicit: 0, pageLoad: 300000, script: 30000}, unhandledPromptBehavior: dismiss and notify, webauthn:extension:credBlob: true, webauthn:extension:largeBlob: true, webauthn:extension:minPinLength: true, webauthn:extension:prf: true, webauthn:virtualAuthenticators: true} Session ID: 9f4aa7c437c2de14bb1dc5487498ec49</p> <p>at java.base/jdk.internal.reflect.NativeConstructorAccessorImpl.newInstance0(Native Method) at java.base/jdk.internal.reflect.NativeConstructorAccessorImpl.newInstance(NativeConstructorAccessorImpl.java:77) at java.base/jdk.internal.reflect.DelegatingConstructorAccessorImpl.newInstance(DelegatingConstructorAccessorImpl.java:45) at java.base/java.lang.reflect.Constructor.newInstanceWithCaller(Constructor.java:499) at java.base/java.lang.reflect.Constructor.newInstance(Constructor.java:480) at org.openqa.selenium.remote.ErrorCodec.decode(ErrorCodec.java:167) at org.openqa.selenium.remote.codec.w3c.W3CHttpResponseCodec.decode(W3CHttpResponseCodec.java:138)</p> | | |

| # | Step / Hook Details | Status | Duration |
|----|---|---------|----------|
| | <pre> at org.openqa.selenium.remote.codec.w3c.W3CHttpResponseCodec.decode(W3CHttpResponseCodec.java:50) at org.openqa.selenium.remote.HttpCommandExecutor.execute(HttpCommandExecutor.java:190) at org.openqa.selenium.remote.service.DriverCommandExecutor.invokeExecute(DriverCommandExecutor.java:216) at org.openqa.selenium.remote.service.DriverCommandExecutor.execute(DriverCommandExecutor.java:174) at org.openqa.selenium.remote.RemoteWebDriver.execute(RemoteWebDriver.java:545) at org.openqa.selenium.remote.ElementLocation\$ElementFinder\$2.findElement(ElementLocation.java:165) at org.openqa.selenium.remote.ElementLocation.findElement(ElementLocation.java:59) at org.openqa.selenium.remote.RemoteWebDriver.findElement(RemoteWebDriver.java:368) at org.openqa.selenium.remote.RemoteWebDriver.findElement(RemoteWebDriver.java:362) at org.openqa.selenium.support.pagefactory.DefaultElementLocator.findElement(DefaultElementLocator.java:68) at org.openqa.selenium.support.pagefactory.internal.LocatingElementHandler.invoke(LocatingElementHandler.java:38) at jdk.proxy2/jdk.proxy2.\$Proxy30.click(Unknown Source) at com.tutorialsninja.demo.utilities.Utility.clickOnElement(Utility.java:49) at com.tutorialsninja.demo.pages.ProductPage.clickOnTheAddToCart(ProductPage.java:51) at com.tutorialsninja.demo.steps.ProductStep.iClickOnAddToCartButton(ProductStep.java:33) at ?.I Click on Add to Cart button(file:///C:/Users/neelt/IdeaProjects/com-tutorialsninja-cucumber/src/test/resources/features/desktopstest.feature:24) * Not displayable characters are replaced by '?'. </pre> | | |
| 10 | And I should see the Message Success: You have added "iPod Classic" to your shopping cart! | SKIPPED | 0.000 s |
| 11 | And I Click on link shopping cart display into success message | SKIPPED | 0.000 s |
| 12 | And I should see the text "Shopping Cart" | SKIPPED | 0.000 s |
| 13 | And I should see the Product name "iPod Classic" | SKIPPED | 0.000 s |
| 14 | And I should see the Model "product 20" | SKIPPED | 0.000 s |
| 15 | Then I should see the Total "£74.73" | SKIPPED | 0.000 s |
| | AFTER - com.tutorialsninja.demo.steps.Hooks.tearDown(io.cucumber.java.Scenario) | PASSED | 0.459 s |
| | Verify Product Added To ShoppingCart Successfully | | |
| |  | | |

Verify Product Added To ShoppingCart Successfully

| | | | | |
|--|----------------------------|--|--|--|
| FAILED | DURATION - 46.169 s | | Steps Total - 15 Pass - 8 Fail - 1 Skip - 6 | |
| / 11:08:57.331 pm // 11:09:43.500 pm / | | | | |
| Desktop Menu | | | | |
| @sanity | | | | |

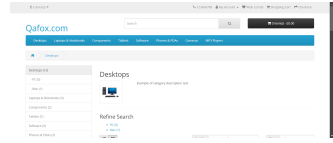
| # | Step / Hook Details | Status | Duration |
|---|---|--------|----------|
| 1 | When I Mouse hover on Currency Dropdown and click | PASSED | 0.252 s |
| 2 | And I Mouse hover on £Pound Sterling and click | PASSED | 0.623 s |
| 3 | When I mouse hover on "Desktops" Tab and click | PASSED | 0.245 s |
| 4 | And I call selectMenu method and pass the menu = "Show All Desktops" | PASSED | 20.741 s |
| 5 | And I select Sort By position "Name (A - Z)" | PASSED | 0.853 s |
| 6 | And I Select product "MacBook" | PASSED | 0.000 s |
| 7 | And I should see the Text "MacBook" | PASSED | 0.000 s |
| 8 | And I Enter Qty 1 using Select class. | PASSED | 0.000 s |
| 9 | And I Click on Add to Cart button | FAILED | 20.059 s |
| | <p>org.openqa.selenium.NoSuchElementException: no such element: Unable to locate element: {"method":"xpath","selector":"//button[@id='button-cart']"} (Session info: chrome=131.0.6778.140) For documentation on this error, please visit: https://www.selenium.dev/documentation/webdriver/troubleshooting/errors#no-such-element-exception Build info: version: '4.26.0', revision: '8ccf0219d7' System info: os.name: 'Windows 11', os.arch: 'amd64', os.version: '10.0', java.version: '17.0.8' Driver info: org.openqa.selenium.chrome.ChromeDriver Command: [f9dec6e455549e7f3d867964b89d4b01, findElement {value=//button[@id='button-cart'], using=xpath}] Capabilities {acceptInsecureCerts: false, browserName: chrome, browserVersion: 131.0.6778.140, chrome: {chromedriverVersion: 131.0.6778.108 (3b014839fbc..., userDataDir: C:\Users\neelt\AppData\Loca...}, fedcm:accounts: true, goog:chromeOptions: {debuggerAddress: localhost:61466}, networkConnectionEnabled: false, pageLoadStrategy: normal, platformName: windows, proxy: Proxy(), se:cdp: ws://localhost:61466/devtoo..., se:cdpVersion: 131.0.6778.140, setWindowRect: true, strictFileInteractability: false, timeouts: {implicit: 0, pageLoad: 300000, script: 30000}, unhandledPromptBehavior: dismiss and notify, webauthn:extension:credBlob: true, webauthn:extension:largeBlob: true, webauthn:extension:minPinLength: true, webauthn:extension:prf: true, webauthn:virtualAuthenticators: true} Session ID: f9dec6e455549e7f3d867964b89d4b01</p> <p>at java.base/jdk.internal.reflect.NativeConstructorAccessorImpl.newInstance0(Native Method) at java.base/jdk.internal.reflect.NativeConstructorAccessorImpl.newInstance(NativeConstructorAccessorImpl.java:77) at java.base/jdk.internal.reflect.DelegatingConstructorAccessorImpl.newInstance(DelegatingConstructorAccessorImpl.java:45) at java.base/java.lang.reflect.Constructor.newInstanceWithCaller(Constructor.java:499) at java.base/java.lang.reflect.Constructor.newInstance(Constructor.java:480) at org.openqa.selenium.remote.ErrorCodec.decode(ErrorCodec.java:167) at org.openqa.selenium.remote.codec.w3c.W3CHttpResponseCodec.decode(W3CHttpResponseCodec.java:138) at org.openqa.selenium.remote.codec.w3c.W3CHttpResponseCodec.decode(W3CHttpResponseCodec.java:50)</p> | | |

| # | Step / Hook Details | Status | Duration |
|----|---|---------|----------|
| | <pre> at org.openqa.selenium.remote.HttpCommandExecutor.execute(HttpCommandExecutor.java:190) at org.openqa.selenium.remote.service.DriverCommandExecutor.invokeExecute(DriverCommandExecutor.java:216) at org.openqa.selenium.remote.service.DriverCommandExecutor.execute(DriverCommandExecutor.java:174) at org.openqa.selenium.remote.RemoteWebDriver.execute(RemoteWebDriver.java:545) at org.openqa.selenium.remote.ElementLocation\$ElementFinder\$2.findElement(ElementLocation.java:165) at org.openqa.selenium.remote.ElementLocation.findElement(ElementLocation.java:59) at org.openqa.selenium.remote.RemoteWebDriver.findElement(RemoteWebDriver.java:368) at org.openqa.selenium.remote.RemoteWebDriver.findElement(RemoteWebDriver.java:362) at org.openqa.selenium.support.pagefactory.DefaultElementLocator.findElement(DefaultElementLocator.java:68) at org.openqa.selenium.support.pagefactory.internal.LocatingElementHandler.invoke(LocatingElementHandler.java:38) at jdk.proxy2/jdk.proxy2.\$Proxy30.click(Unknown Source) at com.tutorialsninja.demo.utilities.Utility.clickOnElement(Utility.java:49) at com.tutorialsninja.demo.pages.ProductPage.clickOnTheAddToCart(ProductPage.java:51) at com.tutorialsninja.demo.steps.ProductStep.iClickOnAddToCartButton(ProductStep.java:33) at ?.I Click on Add to Cart button(file:///C:/Users/neelt/IdeaProjects/com-tutorialsninja-cucumber/src/test/resources/features/desktopstest.feature:24) * Not displayable characters are replaced by '?'. </pre> | | |
| 10 | And I should see the Message Success: You have added "MacBook" to your shopping cart! | SKIPPED | 0.000 s |
| 11 | And I Click on link shopping cart display into success message | SKIPPED | 0.000 s |
| 12 | And I should see the text "Shopping Cart" | SKIPPED | 0.000 s |
| 13 | And I should see the Product name "MacBook" | SKIPPED | 0.000 s |
| 14 | And I should see the Model "Product 16" | SKIPPED | 0.000 s |
| 15 | Then I should see the Total "£368.73" | SKIPPED | 0.000 s |
| | AFTER - com.tutorialsninja.demo.steps.Hooks.tearDown(io.cucumber.java.Scenario) | PASSED | 0.423 s |
| | Verify Product Added To ShoppingCart Successfully | | |
| |  | | |

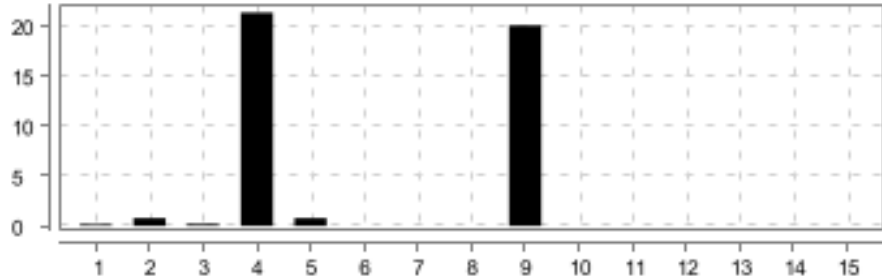
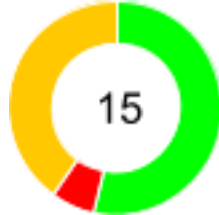
Verify Product Added To ShoppingCart Successfully

| | | | | |
|--|----------------------------|--|--|--|
| FAILED | DURATION - 45.953 s | | Steps Total - 15 Pass - 8 Fail - 1 Skip - 6 | |
| / 11:09:43.500 pm // 11:10:29.453 pm / | | | | |
| Desktop Menu | | | | |
| @sanity | | | | |

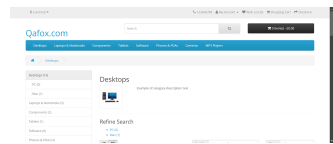
| # | Step / Hook Details | Status | Duration |
|---|---|--------|----------|
| 1 | When I Mouse hover on Currency Dropdown and click | PASSED | 0.253 s |
| 2 | And I Mouse hover on £Pound Sterling and click | PASSED | 0.596 s |
| 3 | When I mouse hover on "Desktops" Tab and click | PASSED | 0.231 s |
| 4 | And I call selectMenu method and pass the menu = "Show All Desktops" | PASSED | 20.742 s |
| 5 | And I select Sort By position "Name (A - Z)" | PASSED | 0.811 s |
| 6 | And I Select product "MacBook Air" | PASSED | 0.001 s |
| 7 | And I should see the Text "MacBook Air" | PASSED | 0.001 s |
| 8 | And I Enter Qty 1 using Select class. | PASSED | 0.000 s |
| 9 | And I Click on Add to Cart button | FAILED | 20.053 s |
| | <p>org.openqa.selenium.NoSuchElementException: no such element: Unable to locate element: {"method":"xpath","selector":"//button[@id='button-cart']"} (Session info: chrome=131.0.6778.140) For documentation on this error, please visit: https://www.selenium.dev/documentation/webdriver/troubleshooting/errors#no-such-element-exception Build info: version: '4.26.0', revision: '8ccf0219d7' System info: os.name: 'Windows 11', os.arch: 'amd64', os.version: '10.0', java.version: '17.0.8' Driver info: org.openqa.selenium.chrome.ChromeDriver Command: [0ac449f68791e890c4cc2f5b283407d6, findElement {value=//button[@id='button-cart'], using=xpath}] Capabilities {acceptInsecureCerts: false, browserName: chrome, browserVersion: 131.0.6778.140, chrome: {chromedriverVersion: 131.0.6778.108 (3b014839fbc..., userDataDir: C:\Users\neelt\AppData\Loca...}, fedcm:accounts: true, goog:chromeOptions: {debuggerAddress: localhost:61494}, networkConnectionEnabled: false, pageLoadStrategy: normal, platformName: windows, proxy: Proxy(), se:cdp: ws://localhost:61494/devtoo..., se:cdpVersion: 131.0.6778.140, setWindowRect: true, strictFileInteractability: false, timeouts: {implicit: 0, pageLoad: 300000, script: 30000}, unhandledPromptBehavior: dismiss and notify, webauthn:extension:credBlob: true, webauthn:extension:largeBlob: true, webauthn:extension:minPinLength: true, webauthn:extension:prf: true, webauthn:virtualAuthenticators: true} Session ID: 0ac449f68791e890c4cc2f5b283407d6</p> <p>at java.base/jdk.internal.reflect.NativeConstructorAccessorImpl.newInstance0(Native Method) at java.base/jdk.internal.reflect.NativeConstructorAccessorImpl.newInstance(NativeConstructorAccessorImpl.java:77) at java.base/jdk.internal.reflect.DelegatingConstructorAccessorImpl.newInstance(DelegatingConstructorAccessorImpl.java:45) at java.base/java.lang.reflect.Constructor.newInstanceWithCaller(Constructor.java:499) at java.base/java.lang.reflect.Constructor.newInstance(Constructor.java:480) at org.openqa.selenium.remote.ErrorCodec.decode(ErrorCodec.java:167) at org.openqa.selenium.remote.codec.w3c.W3CHttpResponseCodec.decode(W3CHttpResponseCodec.java:138) at org.openqa.selenium.remote.codec.w3c.W3CHttpResponseCodec.decode(W3CHttpResponseCodec.java:50)</p> | | |

| # | Step / Hook Details | Status | Duration |
|----|---|---------|----------|
| | <pre> at org.openqa.selenium.remote.HttpCommandExecutor.execute(HttpCommandExecutor.java:190) at org.openqa.selenium.remote.service.DriverCommandExecutor.invokeExecute(DriverCommandExecutor.java:216) at org.openqa.selenium.remote.service.DriverCommandExecutor.execute(DriverCommandExecutor.java:174) at org.openqa.selenium.remote.RemoteWebDriver.execute(RemoteWebDriver.java:545) at org.openqa.selenium.remote.ElementLocation\$ElementFinder\$2.findElement(ElementLocation.java:165) at org.openqa.selenium.remote.ElementLocation.findElement(ElementLocation.java:59) at org.openqa.selenium.remote.RemoteWebDriver.findElement(RemoteWebDriver.java:368) at org.openqa.selenium.remote.RemoteWebDriver.findElement(RemoteWebDriver.java:362) at org.openqa.selenium.support.pagefactory.DefaultElementLocator.findElement(DefaultElementLocator.java:68) at org.openqa.selenium.support.pagefactory.internal.LocatingElementHandler.invoke(LocatingElementHandler.java:38) at jdk.proxy2/jdk.proxy2.\$Proxy30.click(Unknown Source) at com.tutorialsninja.demo.utilities.Utility.clickOnElement(Utility.java:49) at com.tutorialsninja.demo.pages.ProductPage.clickOnTheAddToCart(ProductPage.java:51) at com.tutorialsninja.demo.steps.ProductStep.iClickOnAddToCartButton(ProductStep.java:33) at ?.I Click on Add to Cart button(file:///C:/Users/neelt/IdeaProjects/com-tutorialsninja-cucumber/src/test/resources/features/desktopstest.feature:24) * Not displayable characters are replaced by '?'. </pre> | | |
| 10 | And I should see the Message Success: You have added "MacBook Air" to your shopping cart! | SKIPPED | 0.000 s |
| 11 | And I Click on link shopping cart display into success message | SKIPPED | 0.000 s |
| 12 | And I should see the text "Shopping Cart" | SKIPPED | 0.000 s |
| 13 | And I should see the Product name "MacBook Air" | SKIPPED | 0.000 s |
| 14 | And I should see the Model "Product 17" | SKIPPED | 0.000 s |
| 15 | Then I should see the Total "£736.23" | SKIPPED | 0.000 s |
| | AFTER - com.tutorialsninja.demo.steps.Hooks.tearDown(io.cucumber.java.Scenario) | PASSED | 0.378 s |
| | Verify Product Added To ShoppingCart Successfully | | |
| |  | | |



Verify Product Added To ShoppingCart Successfully

| | | | | |
|--|---------------------|--|--|---|
| FAILED | DURATION - 48.342 s |  | <div>Steps</div> <div>Total - 15</div> <div>Pass - 8</div> <div>Fail - 1</div> <div>Skip - 6</div> |  |
| / 11:10:29.453 pm // 11:11:17.795 pm / | | | | |
| Desktop Menu | | | | |
| @sanity | | | | |

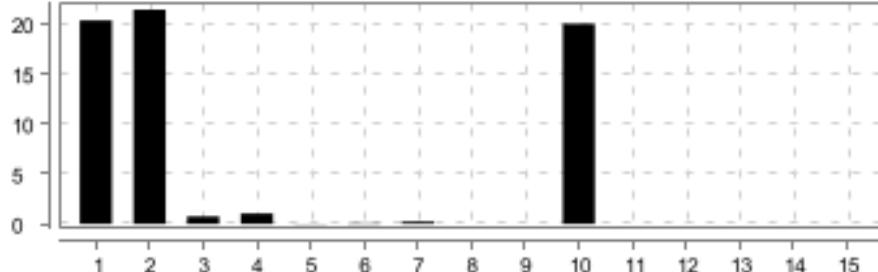

| # | Step / Hook Details | Status | Duration |
|---|---|--------|----------|
| 1 | When I Mouse hover on Currency Dropdown and click | PASSED | 0.179 s |
| 2 | And I Mouse hover on £Pound Sterling and click | PASSED | 0.792 s |
| 3 | When I mouse hover on "Desktops" Tab and click | PASSED | 0.207 s |
| 4 | And I call selectMenu method and pass the menu = "Show All Desktops" | PASSED | 21.352 s |
| 5 | And I select Sort By position "Name (A - Z)" | PASSED | 0.780 s |
| 6 | And I Select product "Sony VAIO" | PASSED | 0.000 s |
| 7 | And I should see the Text "Sony VAIO" | PASSED | 0.000 s |
| 8 | And I Enter Qty 1 using Select class. | PASSED | 0.000 s |
| 9 | And I Click on Add to Cart button | FAILED | 20.072 s |
| | <p>org.openqa.selenium.NoSuchElementException: no such element: Unable to locate element: {"method":"xpath","selector":"//button[@id='button-cart']"} (Session info: chrome=131.0.6778.140) For documentation on this error, please visit: https://www.selenium.dev/documentation/webdriver/troubleshooting/errors#no-such-element-exception Build info: version: '4.26.0', revision: '8ccf0219d7' System info: os.name: 'Windows 11', os.arch: 'amd64', os.version: '10.0', java.version: '17.0.8' Driver info: org.openqa.selenium.chrome.ChromeDriver Command: [a3036e7594176afd0deac6a37061a423, findElement {value=//button[@id='button-cart'], using=xpath}] Capabilities {acceptInsecureCerts: false, browserName: chrome, browserVersion: 131.0.6778.140, chrome: {chromedriverVersion: 131.0.6778.108 (3b014839fbc..., userDataDir: C:\Users\neelt\AppData\Loca...}, fedcm:accounts: true, goog:chromeOptions: {debuggerAddress: localhost:61601}, networkConnectionEnabled: false, pageLoadStrategy: normal, platformName: windows, proxy: Proxy(), se:cdp: ws://localhost:61601/devtoo..., se:cdpVersion: 131.0.6778.140, setWindowRect: true, strictFileInteractability: false, timeouts: {implicit: 0, pageLoad: 300000, script: 30000}, unhandledPromptBehavior: dismiss and notify, webauthn:extension:credBlob: true, webauthn:extension:largeBlob: true, webauthn:extension:minPinLength: true, webauthn:extension:prf: true, webauthn:virtualAuthenticators: true} Session ID: a3036e7594176afd0deac6a37061a423</p> <p>at java.base/jdk.internal.reflect.NativeConstructorAccessorImpl.newInstance0(Native Method) at java.base/jdk.internal.reflect.NativeConstructorAccessorImpl.newInstance(NativeConstructorAccessorImpl.java:77) at java.base/jdk.internal.reflect.DelegatingConstructorAccessorImpl.newInstance(DelegatingConstructorAccessorImpl.java:45) at java.base/java.lang.reflect.Constructor.newInstanceWithCaller(Constructor.java:499) at java.base/java.lang.reflect.Constructor.newInstance(Constructor.java:480) at org.openqa.selenium.remote.ErrorCodec.decode(ErrorCodec.java:167) at org.openqa.selenium.remote.codec.w3c.W3CHttpResponseCodec.decode(W3CHttpResponseCodec.java:138) at org.openqa.selenium.remote.codec.w3c.W3CHttpResponseCodec.decode(W3CHttpResponseCodec.java:50)</p> | | |

| # | Step / Hook Details | Status | Duration |
|----|---|---------|----------|
| | <pre> at org.openqa.selenium.remote.HttpCommandExecutor.execute(HttpCommandExecutor.java:190) at org.openqa.selenium.remote.service.DriverCommandExecutor.invokeExecute(DriverCommandExecutor.java:216) at org.openqa.selenium.remote.service.DriverCommandExecutor.execute(DriverCommandExecutor.java:174) at org.openqa.selenium.remote.RemoteWebDriver.execute(RemoteWebDriver.java:545) at org.openqa.selenium.remote.ElementLocation\$ElementFinder\$2.findElement(ElementLocation.java:165) at org.openqa.selenium.remote.ElementLocation.findElement(ElementLocation.java:59) at org.openqa.selenium.remote.RemoteWebDriver.findElement(RemoteWebDriver.java:368) at org.openqa.selenium.remote.RemoteWebDriver.findElement(RemoteWebDriver.java:362) at org.openqa.selenium.support.pagefactory.DefaultElementLocator.findElement(DefaultElementLocator.java:68) at org.openqa.selenium.support.pagefactory.internal.LocatingElementHandler.invoke(LocatingElementHandler.java:38) at jdk.proxy2/jdk.proxy2.\$Proxy30.click(Unknown Source) at com.tutorialsninja.demo.utilities.Utility.clickOnElement(Utility.java:49) at com.tutorialsninja.demo.pages.ProductPage.clickOnTheAddToCart(ProductPage.java:51) at com.tutorialsninja.demo.steps.ProductStep.iClickOnAddToCartButton(ProductStep.java:33) at ?.I Click on Add to Cart button(file:///C:/Users/neelt/IdeaProjects/com-tutorialsninja-cucumber/src/test/resources/features/desktopstest.feature:24) * Not displayable characters are replaced by '?'. </pre> | | |
| 10 | And I should see the Message Success: You have added "Sony VAIO" to your shopping cart! | SKIPPED | 0.000 s |
| 11 | And I Click on link shopping cart display into success message | SKIPPED | 0.000 s |
| 12 | And I should see the text "Shopping Cart" | SKIPPED | 0.000 s |
| 13 | And I should see the Product name "Sony VAIO" | SKIPPED | 0.000 s |
| 14 | And I should see the Model "Product 19" | SKIPPED | 0.000 s |
| 15 | Then I should see the Total "£736.23" | SKIPPED | 0.000 s |
| | AFTER - com.tutorialsninja.demo.steps.Hooks.tearDown(io.cucumber.java.Scenario) | PASSED | 0.460 s |
| | Verify Product Added To ShoppingCart Successfully | | |
| |  | | |

Desktop Menu

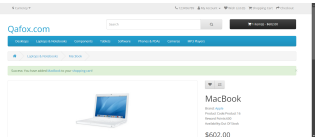
| | | | | | |
|--|-------------------------------|--|---|--|---|
| FAILED | DURATION - 1 m 7.362 s | Scenarios Total - 1 Pass - 0 Fail - 1 Skip - 0 |  | Steps Total - 25 Pass - 9 Fail - 1 Skip - 15 |  |
| / 11:11:17.815 pm // 11:12:25.177 pm / | | | | | |

Verify That User Place Order Successfully



| | | | | |
|--|-------------------------------|--|--|---|
| FAILED | DURATION - 1 m 7.362 s |  | Steps Total - 25 Pass - 9 Fail - 1 Skip - 15 |  |
| / 11:11:17.815 pm // 11:12:25.177 pm / | | | | |
| Desktop Menu | | | | |
| @sanity | | | | |

| # | Step / Hook Details | Status | Duration |
|----|---|--------|----------|
| 1 | When I mouse hover on "Laptops & Notebooks" Tab and click | PASSED | 20.349 s |
| 2 | And I call selectMenu method and pass the menu = "Show All Laptops & Notebooks" | PASSED | 21.429 s |
| 3 | And I Select Sort By "Price (High > Low)" | PASSED | 0.745 s |
| 4 | And I Select Product "MacBook" | PASSED | 1.050 s |
| 5 | And I should see the text "MacBook" | PASSED | 0.038 s |
| 6 | And I Click on Add to Cart button | PASSED | 0.072 s |
| 7 | And I should see the message Success: You have added MacBook to your shopping cart! | PASSED | 0.239 s |
| 8 | And I Click on link shopping cart display into success message | PASSED | 0.001 s |
| 9 | And I should see the text "Shopping Cart" | PASSED | 0.000 s |
| 10 | And I should see the Product name "MacBook" | FAILED | 20.050 s |
| | org.openqa.selenium.NoSuchElementException: no such element: Unable to locate element: {"method":"xpath","selector":"//div[@class='product-thumb']/h4"} (Session info: chrome=131.0.6778.140) For documentation on this error, please visit: https://www.selenium.dev/documentation/webdriver/troubleshooting/errors#no-such-element-exception Build info: version: '4.26.0', revision: '8ccf0219d7' System info: os.name: 'Windows 11', os.arch: 'amd64', os.version: '10.0', java.version: '17.0.8' Driver info: org.openqa.selenium.chrome.ChromeDriver Command: [c3b0254b1bcced27ff63880db8bb360a, findElement {value=//div[@class='product-thumb']/h4, using=xpath}] Capabilities {acceptInsecureCerts: false, browserName: chrome, browserVersion: 131.0.6778.140, chrome: {chromedriverVersion: 131.0.6778.108 (3b014839fbc..., userDataDir: C:\Users\neelt\AppData\Loca...}, fedcm:accounts: true, goog:chromeOptions: {debuggerAddress: localhost:61678}, networkConnectionEnabled: false, pageLoadStrategy: normal, platformName: windows, proxy: Proxy(), se.cdp: ws://localhost:61678/devtoo..., se.cdpVersion: 131.0.6778.140, setWindowRect: true, strictFileInteractability: | | |

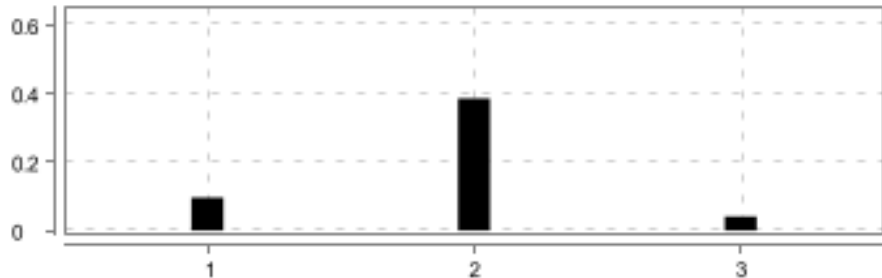

| # | Step / Hook Details | Status | Duration |
|----|---|---------|----------|
| | <p>false, timeouts: {implicit: 0, pageLoad: 300000, script: 30000}, unhandledPromptBehavior: dismiss and notify, webauthn:extension:credBlob: true, webauthn:extension:largeBlob: true, webauthn:extension:minPinLength: true, webauthn:extension:prf: true, webauthn:virtualAuthenticators: true} Session ID: c3b0254b1bcced27ff63880db8bb360a</p> <p>at java.base/jdk.internal.reflect.NativeConstructorAccessorImpl.newInstance0(Native Method) at java.base/jdk.internal.reflect.NativeConstructorAccessorImpl.newInstance(NativeConstructorAccessorImpl.java:77) at java.base/jdk.internal.reflect.DelegatingConstructorAccessorImpl.newInstance(DelegatingConstructorAccessorImpl.java:45) at java.base/java.lang.reflect.Constructor.newInstanceWithCaller(Constructor.java:499) at java.base/java.lang.reflect.Constructor.newInstance(Constructor.java:480) at org.openqa.selenium.remote.ErrorCodec.decode(ErrorCodec.java:167) at org.openqa.selenium.remote.codec.w3c.W3CHttpResponseCodec.decode(W3CHttpResponseCodec.java:138) at org.openqa.selenium.remote.codec.w3c.W3CHttpResponseCodec.decode(W3CHttpResponseCodec.java:50) at org.openqa.selenium.remote.HttpCommandExecutor.execute(HttpCommandExecutor.java:190) at org.openqa.selenium.remote.service.DriverCommandExecutor.invokeExecute(DriverCommandExecutor.java:216) at org.openqa.selenium.remote.service.DriverCommandExecutor.execute(DriverCommandExecutor.java:174) at org.openqa.selenium.remote.RemoteWebDriver.execute(RemoteWebDriver.java:545) at org.openqa.selenium.remote.ElementLocation\$ElementFinder\$2.findElement(ElementLocation.java:165) at org.openqa.selenium.remote.ElementLocation.findElement(ElementLocation.java:59) at org.openqa.selenium.remote.RemoteWebDriver.findElement(RemoteWebDriver.java:368) at org.openqa.selenium.remote.RemoteWebDriver.findElement(RemoteWebDriver.java:362) at org.openqa.selenium.support.pagefactory.DefaultElementLocator.findElement(DefaultElementLocator.java:68) at org.openqa.selenium.support.pagefactory.internal.LocatingElementHandler.invoke(LocatingElementHandler.java:38) at jdk.proxy2/jdk.proxy2.\$Proxy30.getText(Unknown Source) at com.tutorialsninja.demo.utilities.Utility.getTextFromElement(Utility.java:60) at com.tutorialsninja.demo.pages.DesktopPage.getProductName(DesktopPage.java:41) at com.tutorialsninja.demo.steps.ShoppingCartStep.iShouldSeeTheProductName(ShoppingCartStep.java:16) at ?.I should see the Product name "MacBook"(file:///C:/Users/neelt/IdeaProjects/com-tutorialsninja-cucumber/src/test/resources/features/laptopsandnotebookstest.feature:25) * Not displayable characters are replaced by '?'.</p> | | |
| 11 | And I Change Quantity "2" | SKIPPED | 0.000 s |
| 12 | And I Click on "Update" Tab | SKIPPED | 0.000 s |
| 13 | And I should see the message Success: You have modified your shopping cart! | SKIPPED | 0.000 s |
| 14 | And I should see the Total £737.45 | SKIPPED | 0.000 s |
| 15 | And I Click on Checkout button | SKIPPED | 0.000 s |
| 16 | And I should see the text "Checkout" | SKIPPED | 0.000 s |
| 17 | And I should see the Text "New Customer" | SKIPPED | 0.000 s |
| 18 | And I Click on Guest Checkout radio button | SKIPPED | 0.000 s |
| 19 | And I Click on Continue tab | SKIPPED | 0.000 s |
| 20 | And I Fill the mandatory fields | SKIPPED | 0.000 s |

| # | Step / Hook Details | Status | Duration |
|----|---|---------|----------|
| 21 | And I Click on Continue Button | SKIPPED | 0.000 s |
| 22 | And I Add Comments About your order into text area | SKIPPED | 0.000 s |
| 23 | And I Check the Terms & Conditions check box | SKIPPED | 0.000 s |
| 24 | And I Click on the Continue button | SKIPPED | 0.000 s |
| 25 | Then I should see the message Warning: Payment method required! | SKIPPED | 0.000 s |
| | AFTER - com.tutorialsninja.demo.steps.Hooks.tearDown(io.cucumber.java.Scenario) | PASSED | 0.387 s |
| | Verify That User Place Order Successfully | | |
| |  | | |

My Account

| | | | | | |
|--|--------------------|--|---|--|---|
| PASSED | DURATION - 3.605 s | Scenarios Total - 1 Pass - 1 Fail - 0 Skip - 0 |  | Steps Total - 3 Pass - 3 Fail - 0 Skip - 0 |  |
| / 11:12:25.187 pm // 11:12:28.792 pm / | | | | | |



Verify User Should Navigate To LoginPage Successfully

| | | | | |
|--|--------------------|--|---|---|
| PASSED | DURATION - 3.605 s |  | <div>Steps</div> <div>Total - 3</div> <div>Pass - 3</div> <div>Fail - 0</div> <div>Skip - 0</div> |  |
| / 11:12:25.187 pm // 11:12:28.792 pm / | | | | |
| My Account | | | | |
| @sanity | | | | |

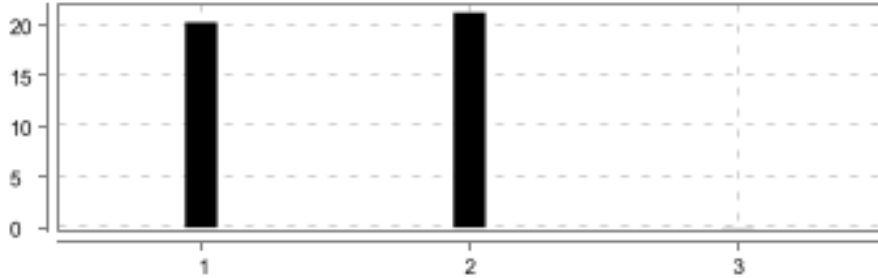

| # | Step / Hook Details | Status | Duration |
|---|--|--------|----------|
| 1 | When I click on My Account Link. | PASSED | 0.096 s |
| 2 | And I call the method "selectMyAccountOptions" method and pass the parameter "Login" | PASSED | 0.386 s |

| # | Step / Hook Details | Status | Duration |
|---|--|--------|----------|
| 3 | Then I should see the text "Returning Customer". | PASSED | 0.041 s |

TopMenu Feature

| | | | | | |
|--|---------------------|--|---|--|---|
| PASSED | DURATION - 45.720 s | Scenarios Total - 1 Pass - 1 Fail - 0 Skip - 0 |  | Steps Total - 3 Pass - 3 Fail - 0 Skip - 0 |  |
| / 11:12:28.792 pm // 11:13:14.512 pm / | | | | | |
| | | | | | |

Verify User Should Navigate To Laptops And NotebooksPage Successfully

| | | | | |
|--|---------------------|--|--|---|
| PASSED | DURATION - 45.720 s |  | Steps Total - 3 Pass - 3 Fail - 0 Skip - 0 |  |
| / 11:12:28.792 pm // 11:13:14.512 pm / | | | | |
| TopMenu Feature | | | | |
| @sanity | | | | |

| # | Step / Hook Details | Status | Duration |
|---|---|--------|----------|
| 1 | When I mouse hover on "Laptops & Notebooks" Tab and click | PASSED | 20.290 s |
| 2 | And I call selectMenu method and pass the menu = "Show All Laptops & Notebooks" | PASSED | 21.260 s |
| 3 | Then I should see the text 'Laptops & Notebooks' | PASSED | 0.046 s |