



\* DO NOT PLUG IN J1 & J4 SIMULTANEOUSLY \*



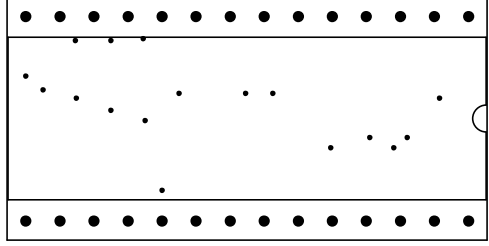
Floppy 1

100nF  
C10

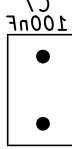
\* POPULATE J5 OR J3 NOT BOTH \*

NEC V3.0 25-4-2025  
PCXT 4x FLOPPY DISK CONTROLLER

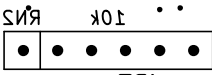
DC37\_Receptacle\_MountingHoles



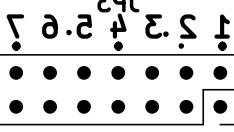
EEPROM



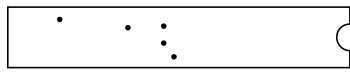
R3 10K



R5 10K

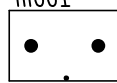
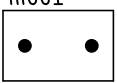


J3 25-4-2025




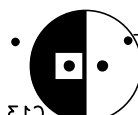
J4 25-4-2025

100nF  
C15



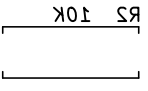
100nF  
C16

10nF  
C13



10nF  
C14

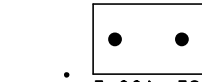
BIOS Extension ROM Configuration  
Jp4.1 - OFF\ON: Disable\Enable ROM  
Jp4.2 and Jp4.6 - OFF: 8 KIB ROM (S8C64)  
Jp4.5 and Jp4.6 - ON: 32 KIB ROM (S8C256)  
Jp4.7 - OFF\ON: Disable\Enable EEPROM write



R5 10K

-DEF1


BIOS Extension ROM Address	Jp4.1	Jp4.2	Jp4.3	Jp4.4
0x8000	ON	OFF	OFF	OFF
0x8000	ON	OFF	OFF	OFF
0x8000	ON	OFF	OFF	OFF
0x8000	ON	OFF	OFF	OFF
0x8000	ON	OFF	OFF	OFF
0x8000	ON	OFF	OFF	OFF
0x8000	ON	OFF	OFF	OFF
0x8000	ON	OFF	OFF	OFF
0x8000	ON	OFF	OFF	OFF
0x8000	ON	OFF	OFF	OFF
0x8000	ON	OFF	OFF	OFF



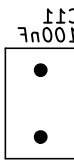
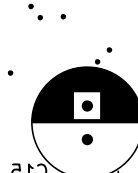
R1 10K



100nF  
C3




J2 25-4-2025



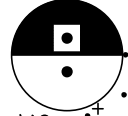
100nF  
C11

100nF  
C12

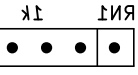


85017AA  
U1

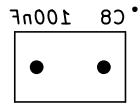
10nF  
C14



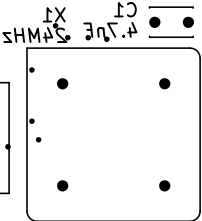
Floppy 1



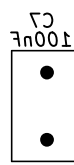
R1 1K



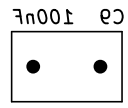
100nF  
C8



4.7uF 50V  
C1



100nF  
C7



100nF  
C9