



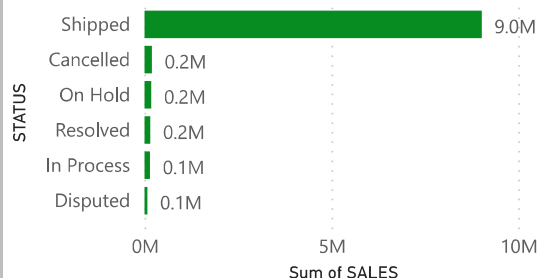
AUTO SALES DASHBOARD

INSIGHT ONE

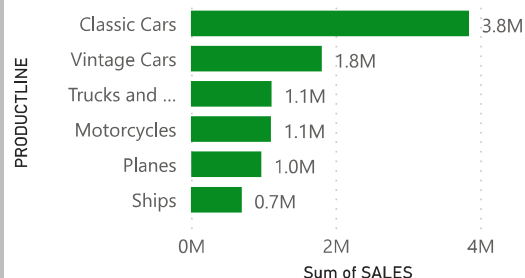
At 9,019,093.94, Shipped had the highest Sum of SALES and was 12,389.60% higher than Disputed, which had the lowest Sum of SALES at 72,212.86. Shipped accounted for 92.41% of Sum of SALES.

Across all 7 PRODUCTLINE, Sum of SALES ranged from 226,243.47 to 3,842,868.54.

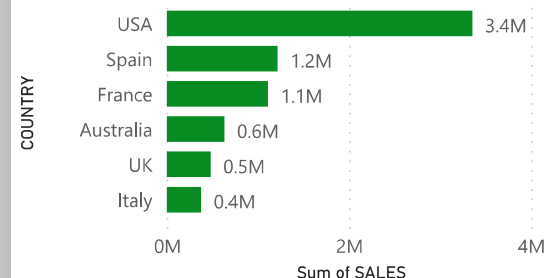
Sum of SALES by STATUS



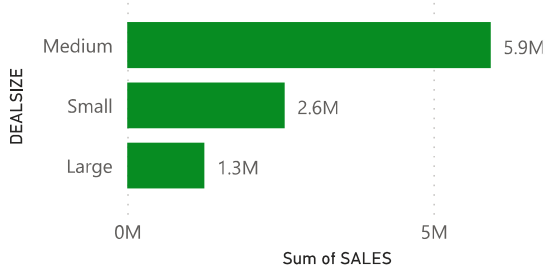
Sum of SALES by PRODUCTLINE



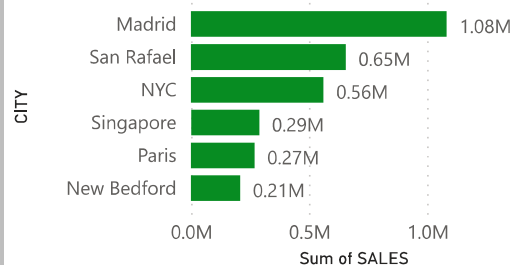
Sum of SALES by COUNTRY



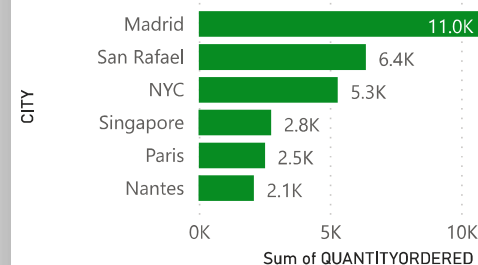
Sum of SALES by DEALSIZE



Sum of SALES by CITY



Sum of QUANTITYORDERED by CITY



Ask a question about your data

Try one of these to get started

total sale

average sale

Sum of QUANTITYORDERED

96K

Sum of SALES

9.76M

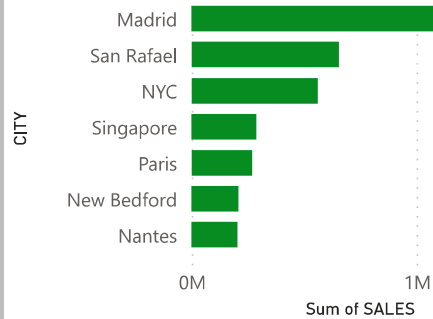
35.10

Average of QUANTITYORDERED

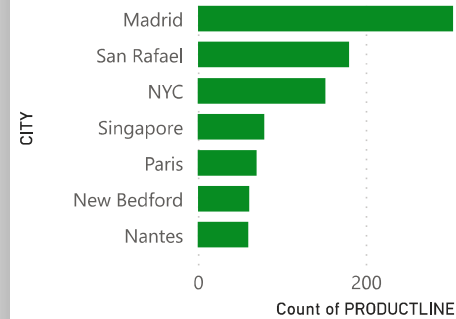
k



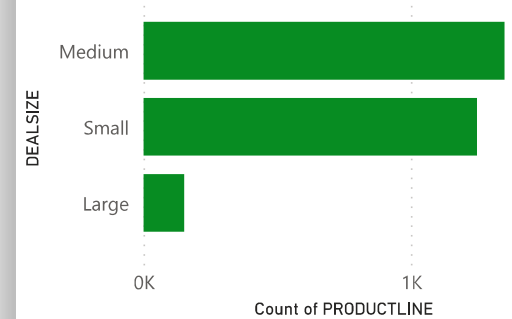
Sum of SALES by CITY



Count of PRODUCTLINE by CITY



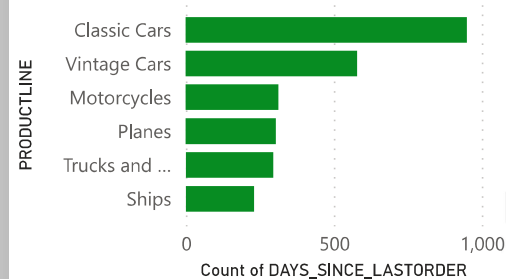
Count of PRODUCTLINE by DEALSIZE



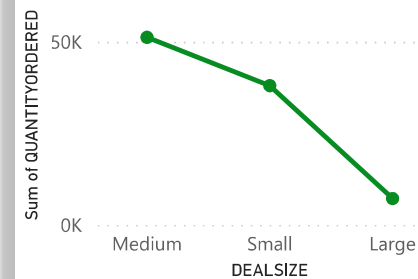
ORDERDATE Sum of SALES

02/12/2018	109,432.27
04/11/2019	105,074.98
05/11/2019	106,240.69
06/11/2018	114,456.85
12/11/2018	111,156.73
14/11/2018	131,236.00
16/10/2019	103,815.53
24/11/2019	137,644.72
Total	919,057.77

Count of DAYS_SINCE_LASTORDER by PRODUCTLINE



Sum of QUANTITYORDERED by DEALSIZE



STATUS	Count of PRODUCTLINE
Shipped	2541
Cancelled	60
Resolved	47
On Hold	44
In Process	41
Disputed	14
Total	2747

Sum of MSRP

277K

Count of PRODUCTLINE

2.747K

Average of SALES

3.55K

INSIGHT TWO

At 51209, Medium had the highest Sum of QUANTITYORDERED and was 611.83% higher than Large, which had the lowest Sum of QUANTITYORDERED at 7194.

Medium had the highest Sum of QUANTITYORDERED at 51209, followed by Small at 38025 and Large at 7194.

Medium accounted for 53.11% of Sum of QUANTITYORDERED.

Small had 38025 Sum of QUANTITYORDERED, Medium had



Key influencers Top segments

What influences SALES to Decrease ?

When...

PRODUCTLINE is Ships

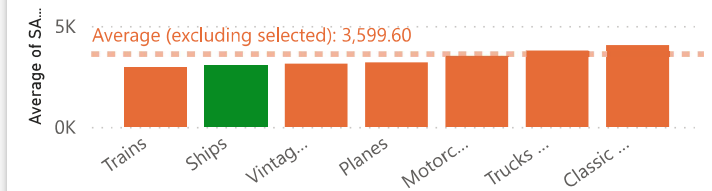
PRODUCTLINE is Vintage
Cars

555.9

548.3

...the average of SALES
decreases by

← SALES is more likely to decrease when PRODUCTLINE is Ships than otherwise (on average).



☐ Only show values that are influencers

k



A BREAKDOWN OF THE SUM OF SALES

PRODUCTLINE ×

QUANTITYORDER... ×

ORDERLINENUM... ×

Classic Cars

49

