











**FILTERS**

division All  
 region All  
 customer All

**Top 10 Product**

All Value are in USD

| Customer                             | 2020        | 2021         | 21 vs 20  |
|--------------------------------------|-------------|--------------|---|
| AQ Electron 4 3600 Desktop Processor | 3.0M        | 19.4M        |  641.3%  |
| AQ GT 21                             | 0.8M        | 4.4M         |  561.1%  |
| AQ Home Allin1                       | 0.7M        | 5.2M         |  769.0%  |
| AQ LION x1                           | 0.0M        | 0.8M         |  1719.5% |
| AQ LION x2                           | 0.1M        | 0.9M         |  1768.9% |
| AQ LION x3                           | 0.1M        | 1.2M         |  1792.3% |
| AQ Mx NB                             | 0.0M        | 1.4M         |  5723.5% |
| AQ Pen Drive DRC                     | 0.6M        | 3.8M         |  587.7%  |
| AQ Smash 2                           | 0.4M        | 11.2M        |  2589.5% |
| AQ Zion Saga                         | 0.7M        | 3.6M         |  528.5%  |
| <b>Grand Total</b>                   | <b>6.4M</b> | <b>52.0M</b> | <b>808.0%</b>   |