

A pixelated astronaut with a grey helmet and orange suit is floating in the center of the frame. The background is black with several colorful planets (blue, green, red, orange, purple) and white star-like patterns scattered around. The text 'MESCO'S STATION' is written in a large, white, pixelated font at the top.

MESCO'S STATION

INSTRUCTION BOOKLET

Thank you for being my friendo

OBJECT OF THE GAME/GAME DESCRIPTION

Mesco is found camit-less, he must purchase a warp drive to the closest camit store!

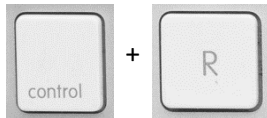
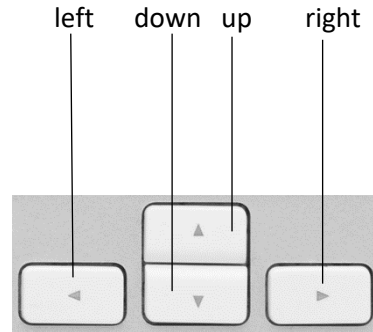

Please read this instruction booklet to ensure proper handling of your new game,
And then save the booklet for future reference.



1. PRECAUTIONS

1) This is a downloadable game, found on <https://neosccv.itch.io/>

2. NAMES OF CONTROLLER PARTS AND OPERATING INSTRUCTIONS



RESET



PICO 8 MENU

Z button

Navigating menus..... If you are on your station, you can enter (and exit) the upgrade screen by pressing the button

&

Mining asteroids..... If you are either on an iron or gold asteroid and have enough movement points, you can extract some shiny minerals.

*beware your oxygen!

&

Starting the game!..... yeah important one, press Z to start the game

X button

Moving between planets.. If you have enough movement points, you can traverse the map by selecting a direction with the arrow keys and accepting with X

&

Resting..... If you don't have the movement points filled up you must rest in a planet. You don't need to rest in your station, and your oxygen will fully max there

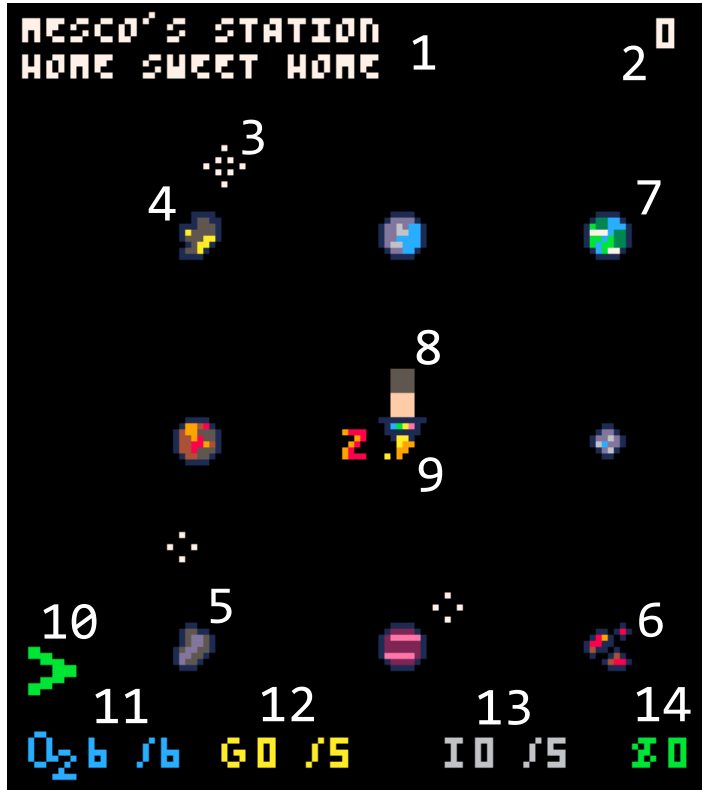
&

Purchasing stuff..... In the upgrade screen, if you have enough moneys you can buy an upgrade by selecting it with the arrow keys and accepting with X

PICO - 8 MENUS

Since im kind of a bumbling moron I didn't check the pico 8 menu controls before making the game so yeah. X to accept, Z to go back. Sorry :,x

3. INGAME SCREENS



1. Funny tagline (not always)
2. Turns taken
3. Star, completely useless
4. Gold asteroid, gives twice as much as iron
5. Iron asteroid, cool if the gold one is kinda far
6. Broken planet, avoid!
7. Maybe its earth, who knows, but you get some oxygen if you rest here
8. A cute, idk who he is tho
9. Mesco's Station
10. Your movement meter
11. Your oxygen meter
12. Your gold pocket
13. Your iron pocket
14. Your Neo\$Coin Account. (Yeah now that's its canon name)



1. Upgrades your max oxygen
2. Upgrades your max pocket size for carrying gold & iron
3. Upgrades your max movement points
4. Sell the iron in your pockets
5. Sell the gold in your pockets
6. Improve the sell rates to earn even more moneys
7. Buy the warp to the camit store

YOU LOST!



CONSEGUISTE UN TOTAL DE
0\$
EN UN TOTAL DE 8 TURNOS

You might want to reset the game

(CTRL + R or ESC & Reset Cart)

