

1. Make sure python is installed before running the install bat file (only need to run this once)

| Name | Date Modified | Type | Size |
|--------------|---------------------|--------------------|-----------|
| OsuFiles | 30/08/2021 11:04 am | File folder | |
| Chat | 30/08/2021 10:43 am | Text Document | 1 KB |
| chromedriver | 26/08/2021 9:59 pm | Application | 10,916 KB |
| Install | 29/08/2021 1:14 pm | Windows Batch File | 1 KB |
| Instructions | 29/08/2021 12:59 pm | Text Document | 1 KB |
| OsuThing | 30/08/2021 11:04 am | Python File | 7 KB |

2. Copy chat off of osu's website

```
osu.ppy.sh/beatmapsets/996024#osu/2083421
osu.ppy.sh/beatmapsets/738656#osu/1558877
18:00
4.7+
osu.ppy.sh/beatmapsets/758344#osu/1596105
osu.ppy.sh/beatmapsets/1171789#osu/2444151
18:18
osu.ppy.sh/beatmapsets/985788#osu/2063622
osu.ppy.sh/beatmapsets/325673#osu/733125
osu.ppy.sh/beatmapsets/983911#osu/2170029 not fc
osu.ppy.sh/beatmapsets/1073074#osu/2245775
osu.ppy.sh/beatmapsets/1174505#osu/2449781
osu.ppy.sh/beatmapsets/906786#osu/1892411
18:19
osu.ppy.sh/beatmapsets/1053509#osu/2201675 not fc
osu.ppy.sh/beatmapsets/952498#osu/1988910 not fc
osu.ppy.sh/beatmapsets/1045600#osu/2190499
```

3. Remove everything in chat.txt and then paste from website

all text before and after an osu link will be removed

folders to store each osu map are created and maps are sorted based on what comes before a group of maps

Chat - Notepad

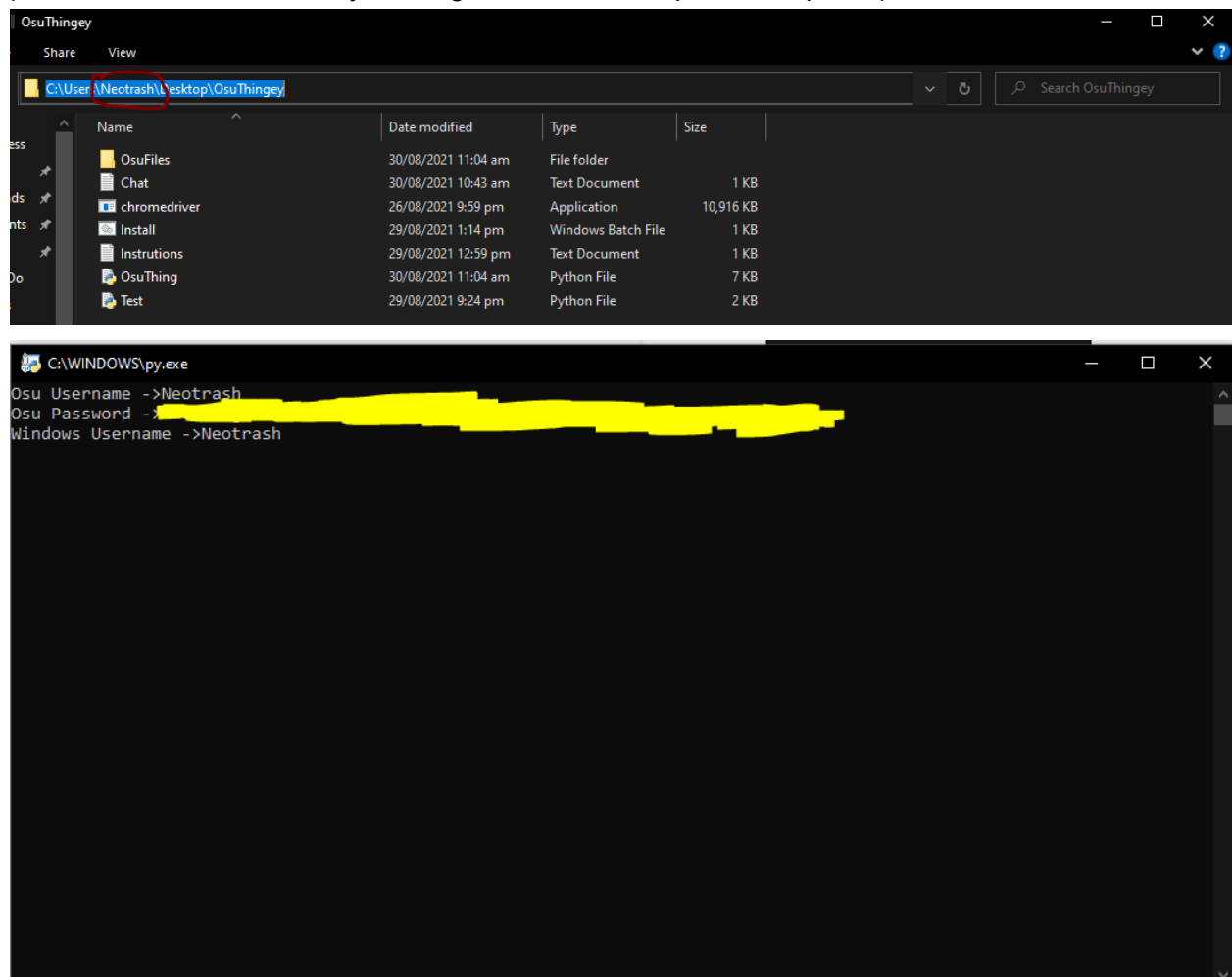
File Edit Format View Help

```
osu.ppy.sh/beatmapsets/996024#osu/2083421
osu.ppy.sh/beatmapsets/738656#osu/1558877
osu.ppy.sh/beatmapsets/996024#osu/15588774
18:00
4.7+
osu.ppy.sh/beatmapsets/758344#osu/1596105
osu.ppy.sh/beatmapsets/1171789#osu/2444151
18:18
osu.ppy.sh/beatmapsets/985788#osu/2063622
4.8+
osu.ppy.sh/beatmapsets/737128#osu/1555610
osu.ppy.sh/beatmapsets/1187395#osu/2474572
osu.ppy.sh/beatmapsets/1174505#osu/2449792
4.9+
<
```

Solder
"4.7+"

4. Run the python file and put in osu username and password (case sensitive)


(Find windows username by clicking the bar at the top of file explorer)

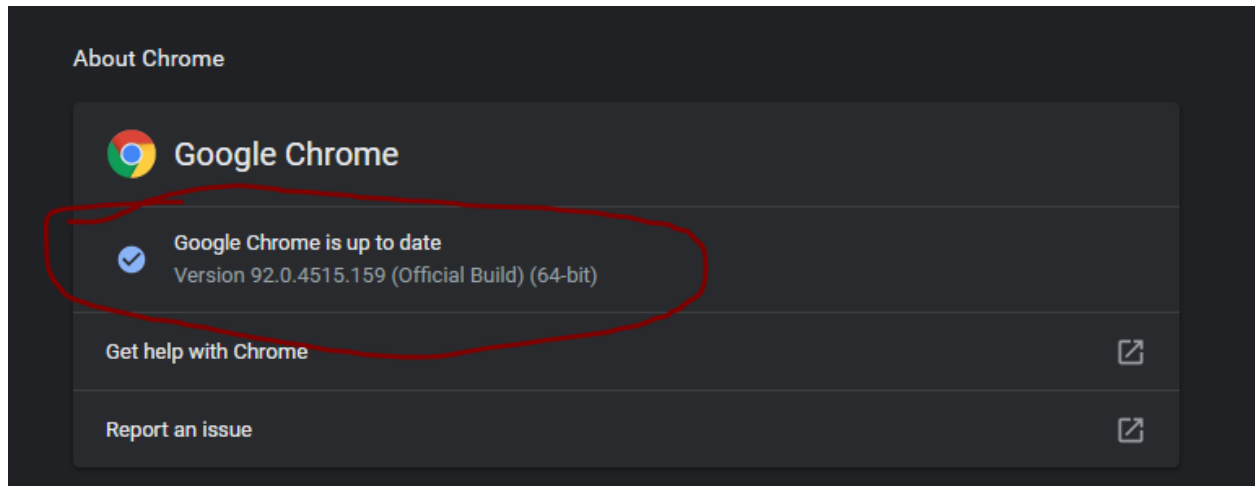


READ EVERYTHING BELOW THIS STATEMENT

-Must be using chrome

-MAIN FOLDER MUST BE IN DESKTOP NOT IN A FOLDER ON THE DESKTOP OR ANYWHERE ELSE.

- if there are webdriver errors then replace the 'chromedriver.exe' file with your version:
click  in the top right of chrome then help>about chrome



download from this link

<https://chromedriver.chromium.org/downloads>

- Make sure the username and password as well as the username for windows is correct otherwise it will loop forever
- If there is a captcha in osu the program will not be able to pass it but you can go to the window (chrome) the program is using and then do it yourself. The command line will print (Page not loaded) until the captcha is passed if this happens.
- Page not loaded can also be printed when the page hasn't loaded yet but it's pretty obvious when there's a captcha.