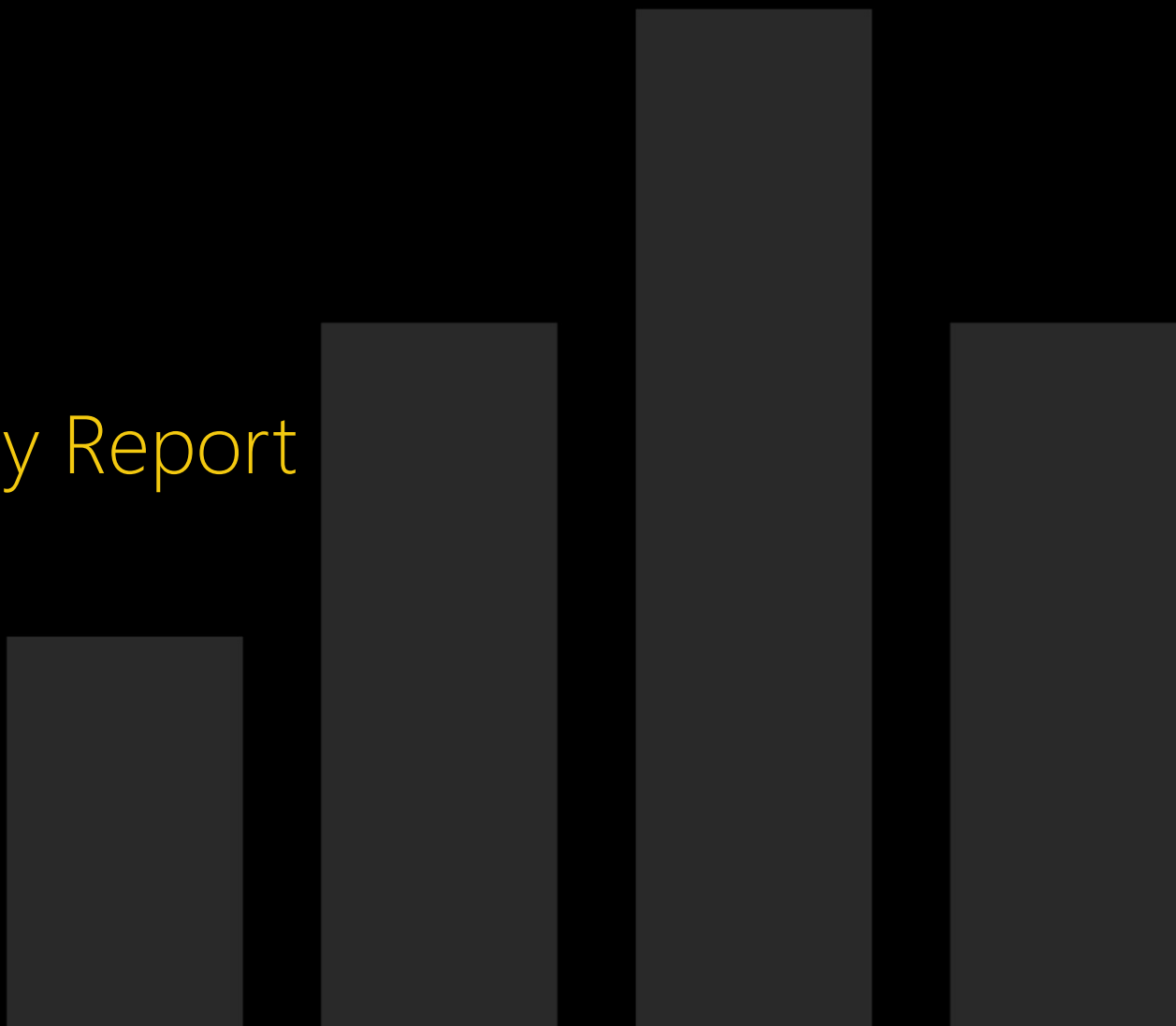


Global Inventory Report



Global Inventory

Overview

Filter for different business units to dynamically change the report

Business Unit B

Business Unit C

Business Unit D

Overview

Inventory Activity

Inventory Status

Root Cause Tree

Manufacturing Location

Locations

Products

You can navigate to different interest areas based on this tab

All

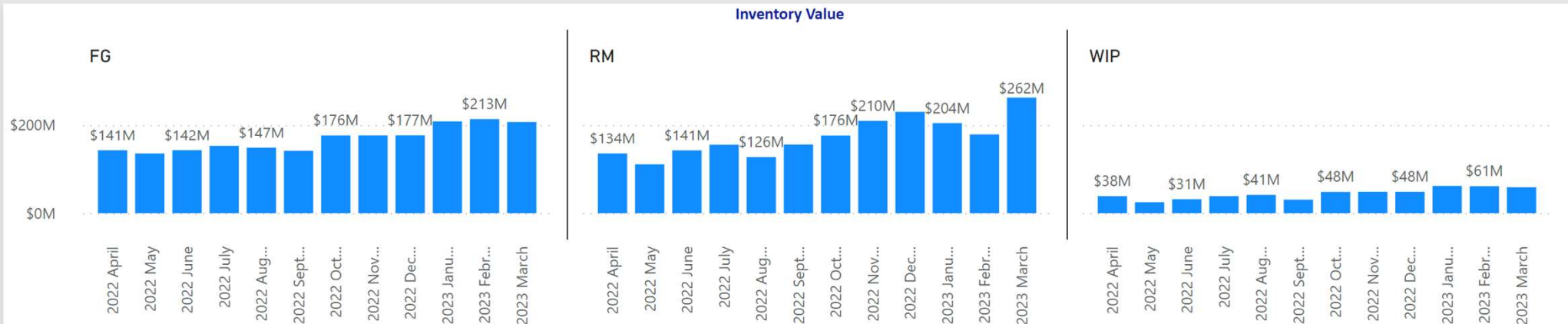
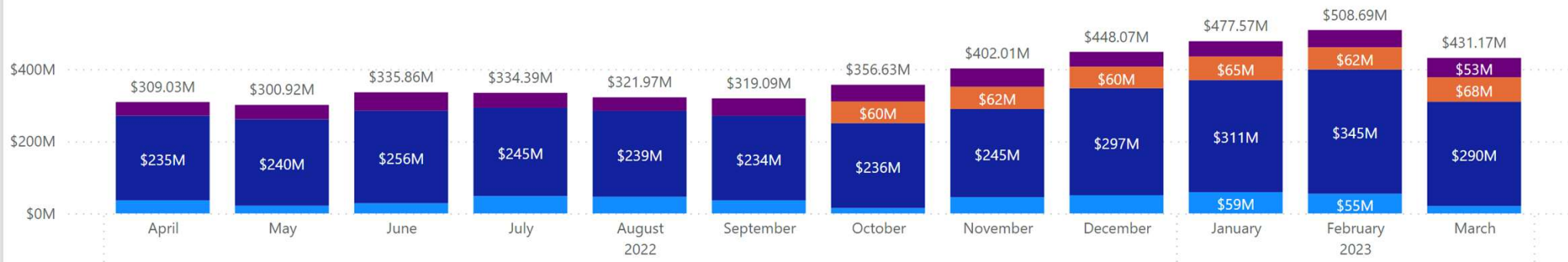
All

All

All

Select even more precise filters for a tailor-made report – all self service **Inventory Value**

Business ● Business Unit A ● Business Unit B ● Business Unit C ● Business Unit D



Global Inventory

Inventory Activity

Business Unit B

Business Unit C

Business Unit D

Overview

Inventory Activity

Inventory Status

Root Cause Tree

Manufacturing Location

Locations

Products

All

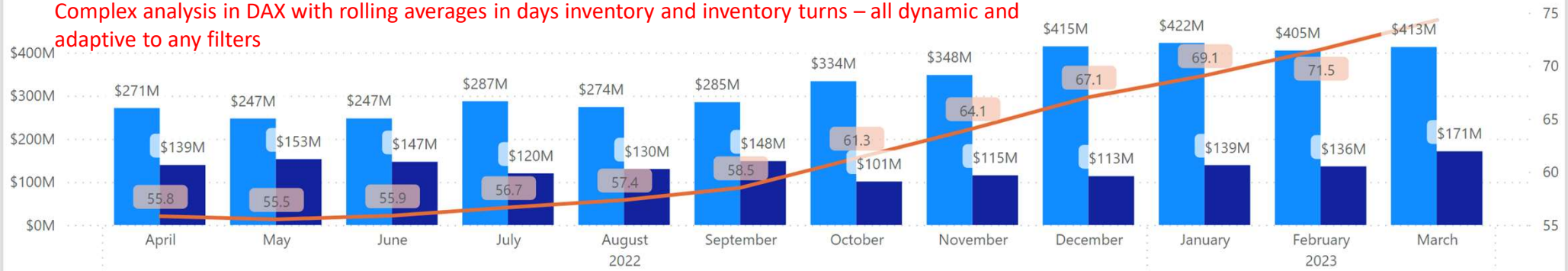
All

All

Days Inventory - Rolling 12 Months Inventory

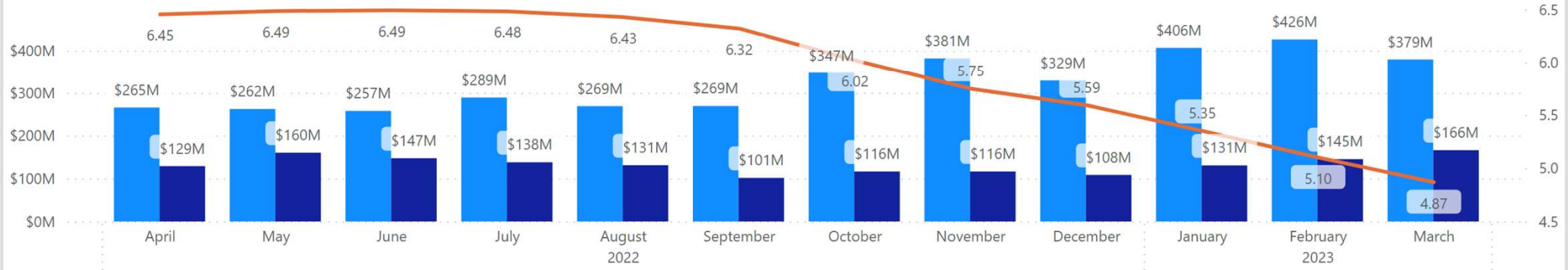
● Inventory value ● Cost of goods ● Days Inventory - 12 month rolling

Complex analysis in DAX with rolling averages in days inventory and inventory turns – all dynamic and adaptive to any filters



Inventory Turns - Rolling 12 Months Inventory

● Inventory value ● Cost of goods ● Inventory Turns - 12 month rolling



Global Inventory

Inventory Status - Overview

Business Unit B	Business Unit C	Business Unit D
-----------------	-----------------	-----------------

OverviewInventory ActivityInventory StatusRoot Cause Tree

Overview

Ingestion Analysis

Financials & Accruals

Manufacturing Location

All

Locations

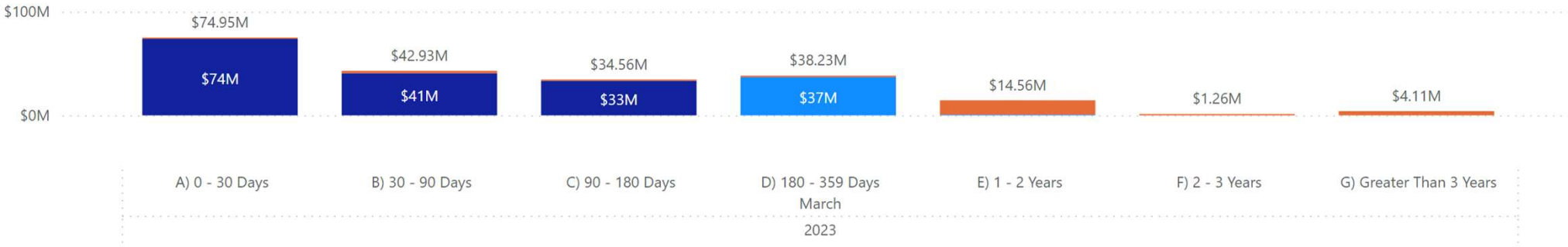
All

Products

All

Finished Goods Aging Profile - Current Month

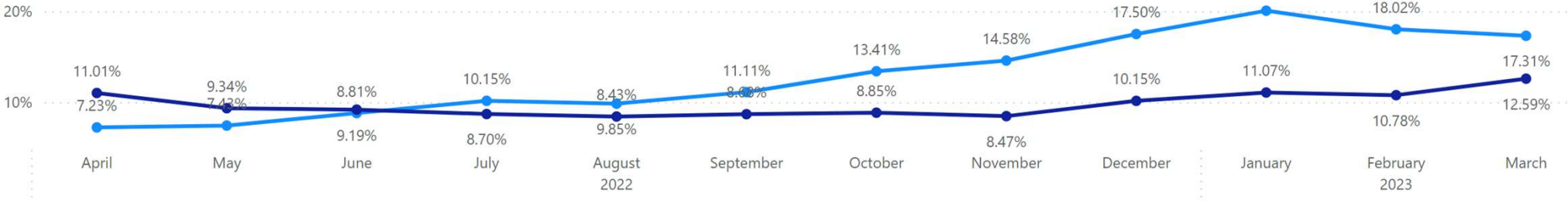
Inventory Class Lvl 1 At-Risk Good Standing Restricted



Restricted & At-Risk Inventories as a percentage of Total Inventory

At-Risk Inventory Ratio Restricted Inventory Ratio

Advanced usage of DAX using ratio calculations and dynamic table filtration



Global Inventory

Inventory Status - Ingestion Analysis

Business Unit B

Business Unit C

Business Unit D

Overview

Inventory Activity

Inventory Status

Root Cause Tree

Overview

Ingestion Analysis

Financials & Accruals

Manufacturing Location

All

Locations

All

Products

All

Quantities - EA / KG / LTR / Meter (Metric)

Dynamically change how to see the measure. In KG, MT, LBS – the dax measure will convert dynamically

Net Change - Restricted Inventory Ingestion

