

Welcome to AppsBuilder

This welcome pack will help you get started with AppsBuilder.



Website: www.appsbuilder.xyz

Help Center: <http://help.appsbuilder.xyz/>

Important!!

Please send us a message so that we may create your login credentials for you to access your account!

Please contact me personally for support, activation or questions at:


<https://codecanyon.net/user/theartfulmaestro#contact>



Website: www.appsbuilder.xyz

Help Center: <http://help.appsbuilder.xyz/>

EN ▾



Register

Sign in

Email address:

Password:

Log in

[Forgot your password ?](#)

The Files inside the zip folder.

How it works:

- 1 The **AppsBuilder Website** folder can be uploaded to your hosting. It is a bonus landing page that we have offered to you.
- 2 The **AppsBuilder Script** folder can also be uploaded to your hosting. You may use it as your own login instead of logging in via <http://appsbuilder.xyz>.

NOTE: You need to purchase the Extended License for the entire full source code script that is white-label saas.

Name	Size	Packed	Type	M
..			File folder	
1. AppsBuilder Website			File folder	1,
2. AppsBuilder Script			File folder	1,
3. Documentation			File folder	1,
Apps Builder version 1.3 READ ME.TXT	1,376	699	Text Document	1,



Website: www.appsbuilder.xyz

Help Center: <http://help.appsbuilder.xyz/>

Visit our help center:

<http://help.appsbuilder.xyz>

Everything you've ever wanted to know and helping you every step of the way regarding Apps Builder mobile app development.


Using Apps Builder is really easy.
You don't need to be an Xcode expert, a Java guru or a software developer at all to build your own iPhone, Android, Progressive Web Apps PWA, Amazon, Website apps.
You can start creating apps right away.

Website: www.appsbuilder.xyz


Knowledgebase


English ▼




[AppsBuilder Help Desk](#) > [AppsBuilder Help Desk](#) > Knowledgebase


Search help: 


» Subcategories:


 [Announcements](#)


 [Tutorials and Resources](#)


-  [How to publish your android app?](#)
-  [How to publish your iOS app?](#)
-  [How to promote your mobile app on a website or blog?](#)
- » [More topics](#)


 [FAQS](#)


-  [FAQS](#)

 [App Showcase](#)


-  Here are some apps created using AppsBuilder.

 [AppsBuilder Features Tutorials](#)


 [Release Notes](#)

-  AppsBuilder Release Notes:


» Articles in this category:


 [Framework](#)

Most of our Cordova & Ionic libraries are customized for AppsBuilder. The main codebase inside the editor is powered with jQuery and bootstrap.



» Top Knowledgebase articles:


 [How to promote your mobile app on a website or blog?](#)

 [How to publish your android app?](#)



More questions about AppsBuilder?

Be sure to [FOLLOW US](#) on Codecanyon for alerts on new release versions.

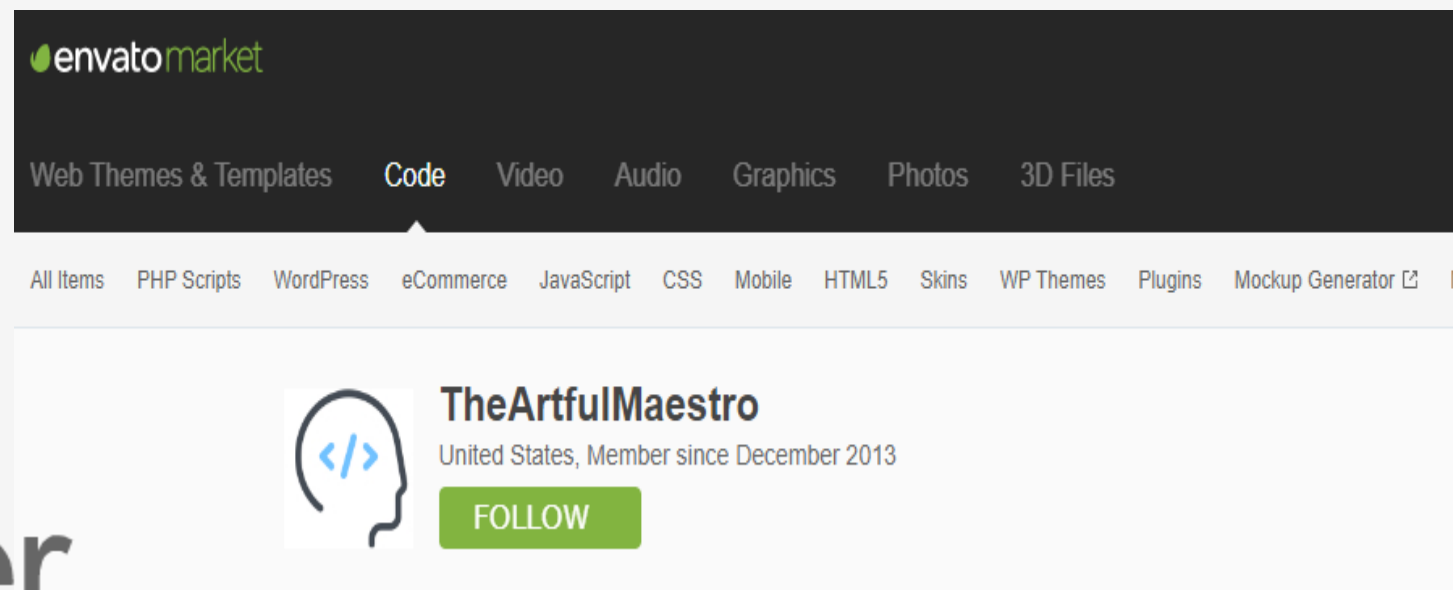
 [Follow us on Codecanyon](#)

 [Visit our website](#)

 [Contact Us](#)



Website: www.appsbuilder.xyz



Help Center: <http://help.appsbuilder.xyz/>