

12.64M

Total Sales

819.77K

Return Sales

1.47M

Gross Profit

11.61%

Gross Profit Margin

17.46%

CAGR

51.55%

Revenue YoY%

Category

All

Segment

All

Market

All

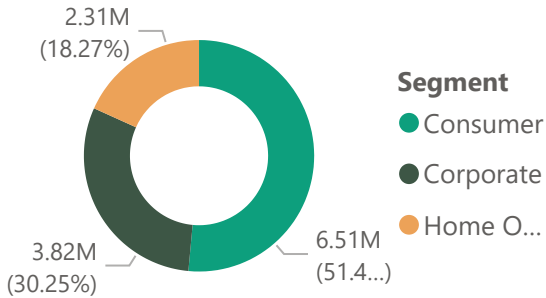
Return

All

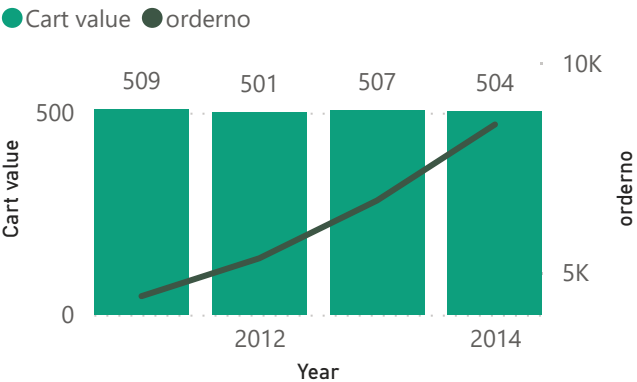
Year

All

Sales by Segment



Change in Cart Value & Order Number



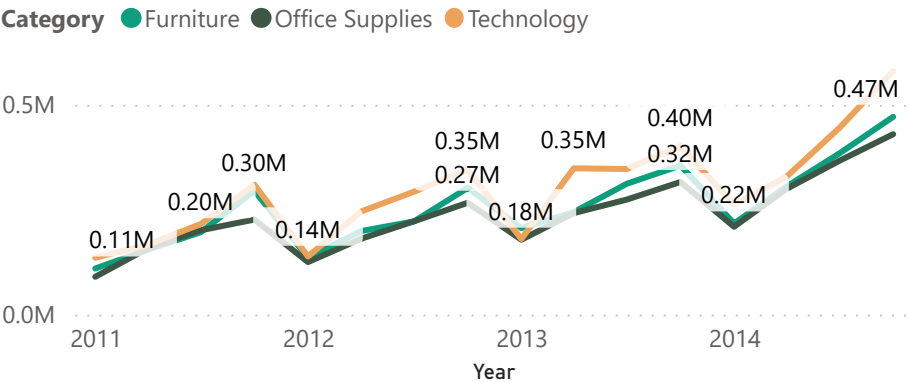
505.02

Cart value

26K

Successful orders

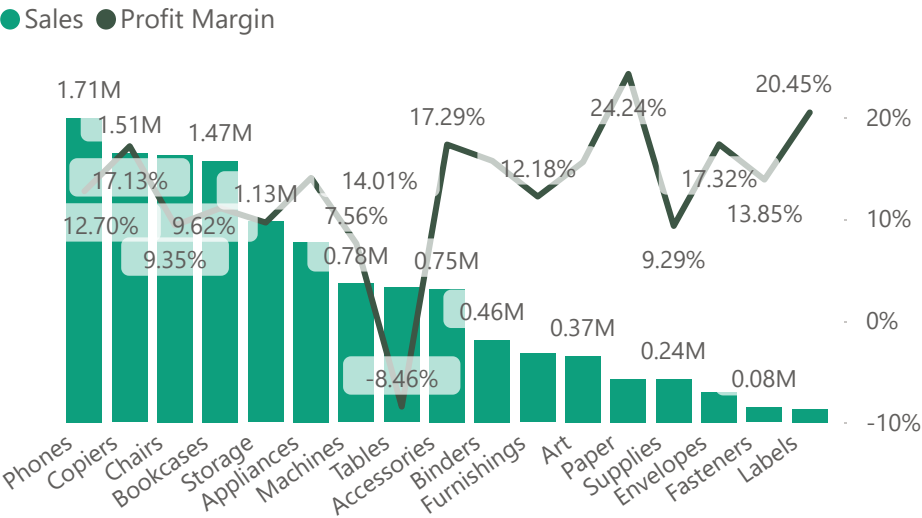
Sales changes over time



Top 10 countries by sales

Market	Country	Sales
US	United States	2,297,414
APAC	Australia	925,236
EU	France	858,931
APAC	China	700,562
EU	Germany	628,840
LATAM	Mexico	623,126
APAC	India	589,650
EU	United Kingdom	528,576
APAC	Indonesia	404,887
LATAM	Brazil	351,106
Total		7,918,329

Sales and Profit Margin by Sub-Category



% Sales by Market

