

Bai Thuyet Trinh Cua NLTT

Nguyen Le Tien Trien

19/01/2004



General information

Formatting

References



General information



Themes, fonts, etc.

- ▶ This presentation is made with **Metropolis** theme.



Links

- ▶ Google: [link](#)
- ▶ My Github: [NLTT](#)



Formatting



Text formatting

Normal text.

Italic text

bold text.

Bold Italic

~~Strike-out~~ is supported.



Notes

This is a note.
Nested notes are not supported.
And it continues.



Blocks

This is a block A

- ▶ Line A
- ▶ Line B

New block without header.

This is a block B.

- ▶ Line C
- ▶ Line D



Listings

Listings out of the block.

```
#!/bin/sh
```

```
echo "Hello world!"
```

Listings in the block.

```
print("Hello world!")
```




Table

Item	Description	Q-ty
Item A	Item A description	2
Item B	Item B description	5
Item C	N/A	100



Single picture

This is how we insert picture. Caption is produced automatically from the alt text.



Two or more pictures in a row

Here are two pictures in the raw. We can also change two pictures size (height or width).



Lists

1. Idea 1
2. Idea 2
 - ▶ genius idea A
 - ▶ more genius 2
3. Conclusion



LaTeX

Hello, *world*¹.

Some \LaTeX commands.

And some $\sqrt{a^2 + b^2}$ math.

$$\lim_{x \rightarrow \infty} x^2 = \infty$$

¹My footnote



Two columns of equal width

Left column text.
Another text line.

- ▶ Item 1.
- ▶ Item 2.
- ▶ Item 3.



Two columns of with 40:60 split

Left column text.

Another text line.

▶ Item 1.

▶ Item 2.

▶ Item 3.



Three columns with 30:40:30 split

Left column text.
Another text line.

Middle column list:


1. Item 1.
2. Item 2.

Right column list:

- ▶ Item 1.
- ▶ Item 2.



Two columns: image and text




Text in the right column.

List from the right column:

- ▶ Item 1.
- ▶ Item 2.



Two columns: image and table



Item	Option
Item 1	Option 1
Item 2	Option 2



References



Reference figures

Reference Figure 1 and 2



Figure 1: This is the caption



Second figure




Figure 2: This is the caption



Fancy layout

Proposal

- ▶ Point A
- ▶ Point B

Pros

- ▶ Good
- ▶ Better
- ▶ Best

Cons

- ▶ Bad
- ▶ Worse
- ▶ Worst

Conclusion

- ▶ Let's go for it!
- ▶ No way we go for it!

