

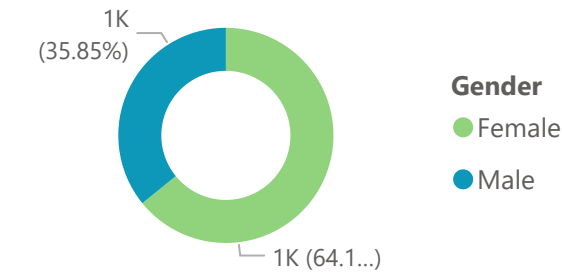
Monthly Charge Range

All

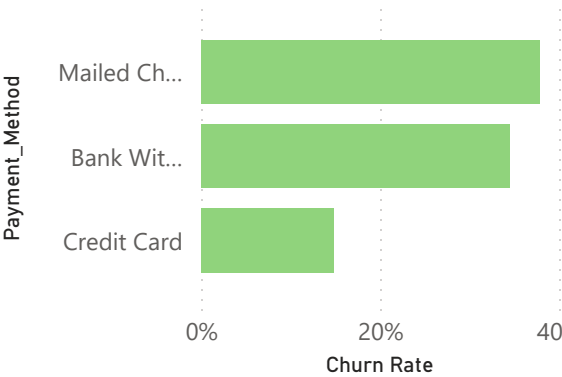
Married

All

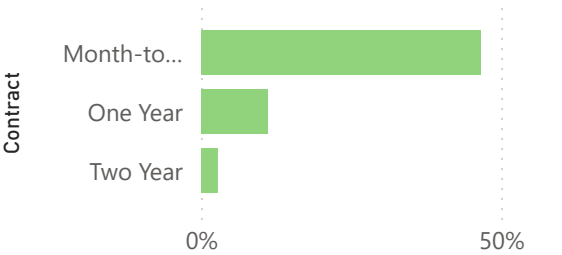
Total Churn by Gender



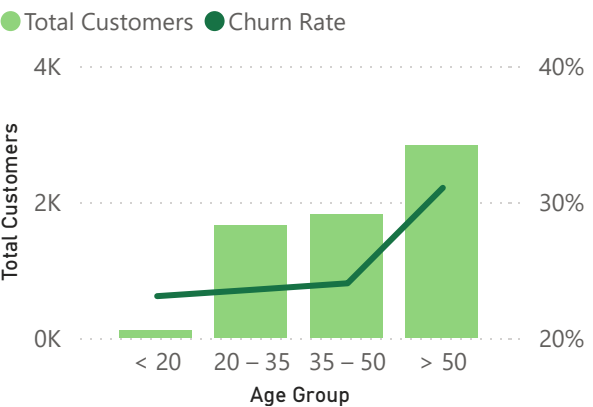
Churn Rate by Payment_Method



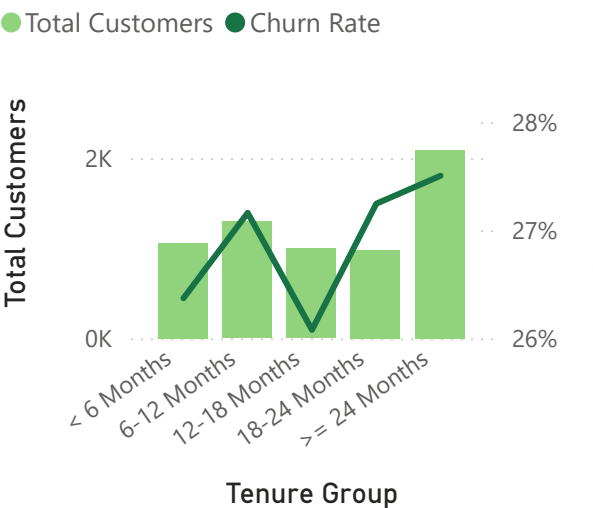
Churn Rate by Contract



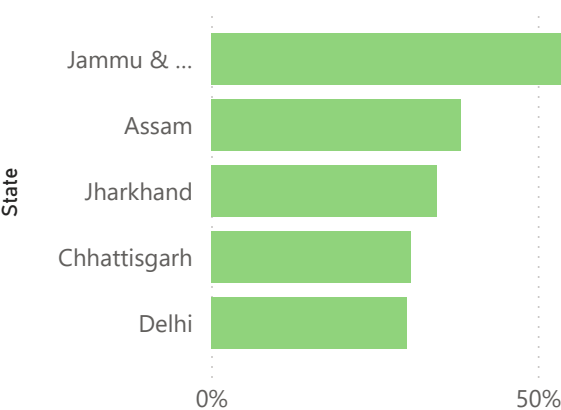
Total Customers and Churn Rate by Age Group



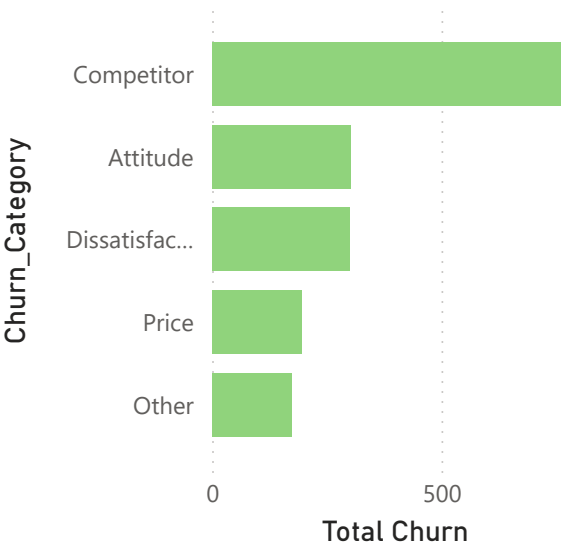
Total Customers and Churn Rate by Tenure Group



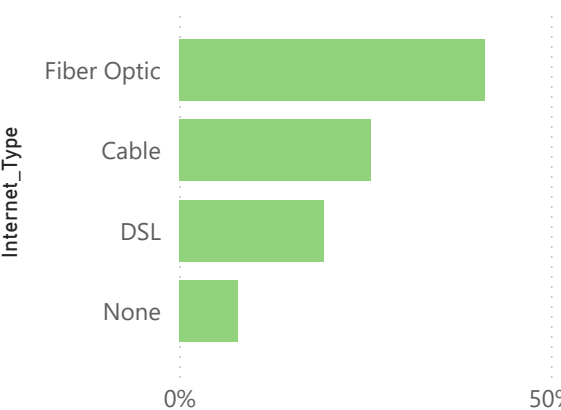
Churn Rate by State



Total Churn by Churn_Category



Churn Rate by Internet_Type



Services	No	Yes	Total
Device_Protection_Plan	71.02%	28.98%	100.00%
Internet_Service	6.29%	93.71%	100.00%
Multiple_Lines	54.79%	45.21%	100.00%
Online_Backup	71.88%	28.12%	100.00%
Online_Security	84.64%	15.36%	100.00%
Paperless_Billing	25.40%	74.60%	100.00%
Phone_Service	9.41%	90.59%	100.00%
Premium_Support	83.49%	16.51%	100.00%
Streaming_Movies	56.00%	44.00%	100.00%
Streaming_Music	61.14%	38.86%	100.00%
Streaming_TV	56.76%	43.24%	100.00%
Unlimited_Data	19.92%	80.08%	100.00%
Total	50.06%	49.94%	100.00%