

# PATIENTS EMERGENCY ROOM VISIT REPORT

4,584

Total Patient Visit

49.26%

% Administrative Schedule

50.74%

% None \_ Administrative Sched...

5.50

Average  
Saticfaction Score

74.48%

Service Note  
Rated

34.98

Average Wait  
Time

AM

PM

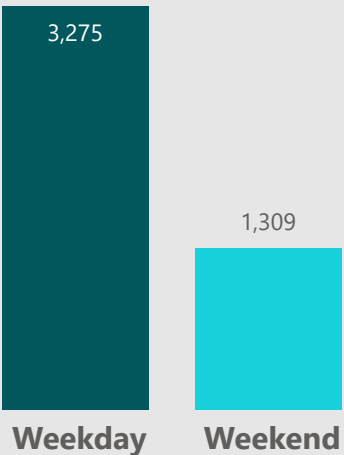
% Referred Patients

41.67%

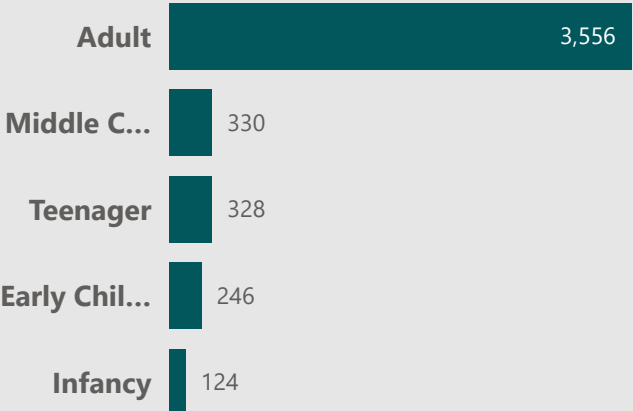
% Unreferred Patients

58.33%


Total Visit By Weektype



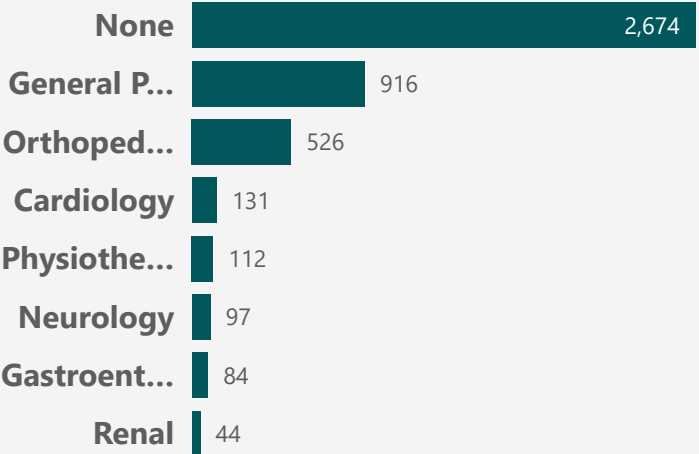
Total Visit By Age Group



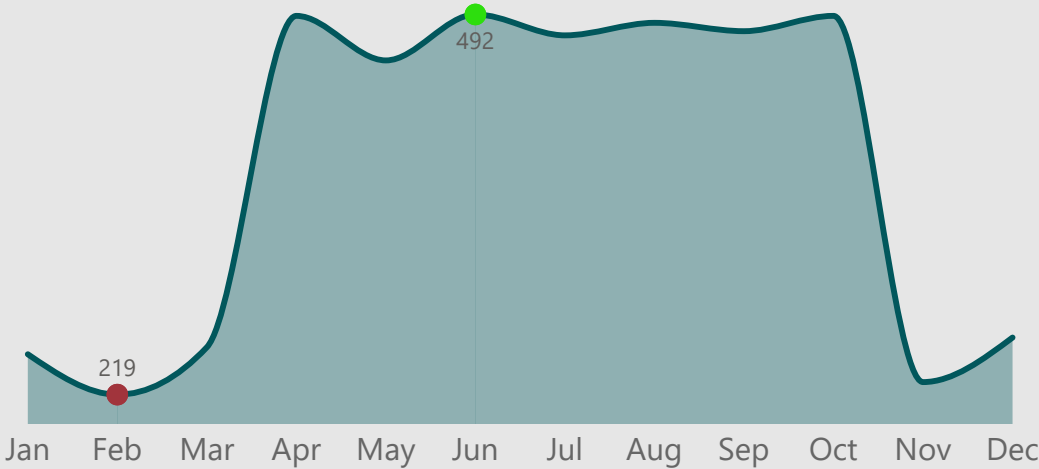
Total Visit by Year



Total Visit By Departament\_referral



Total Visit by Month



Female

49.15%

Male

50.63%

Unknow

0.22%

Patients are most SATISFIED when the scale shows the darkest GREEN for the Age-Group

○ Avg Saticfaction

● Avg Wait Time

patient_race	+70	0-10	11-20	21-30	31-40	41-50	51-60	61-70
White								
Two or More Races								
Pacific Islander								
Native American/Alaska Native								
Declined to Identify								
Asian								
African American								