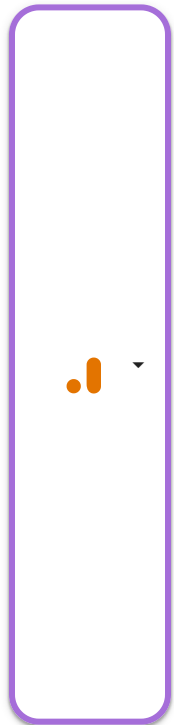
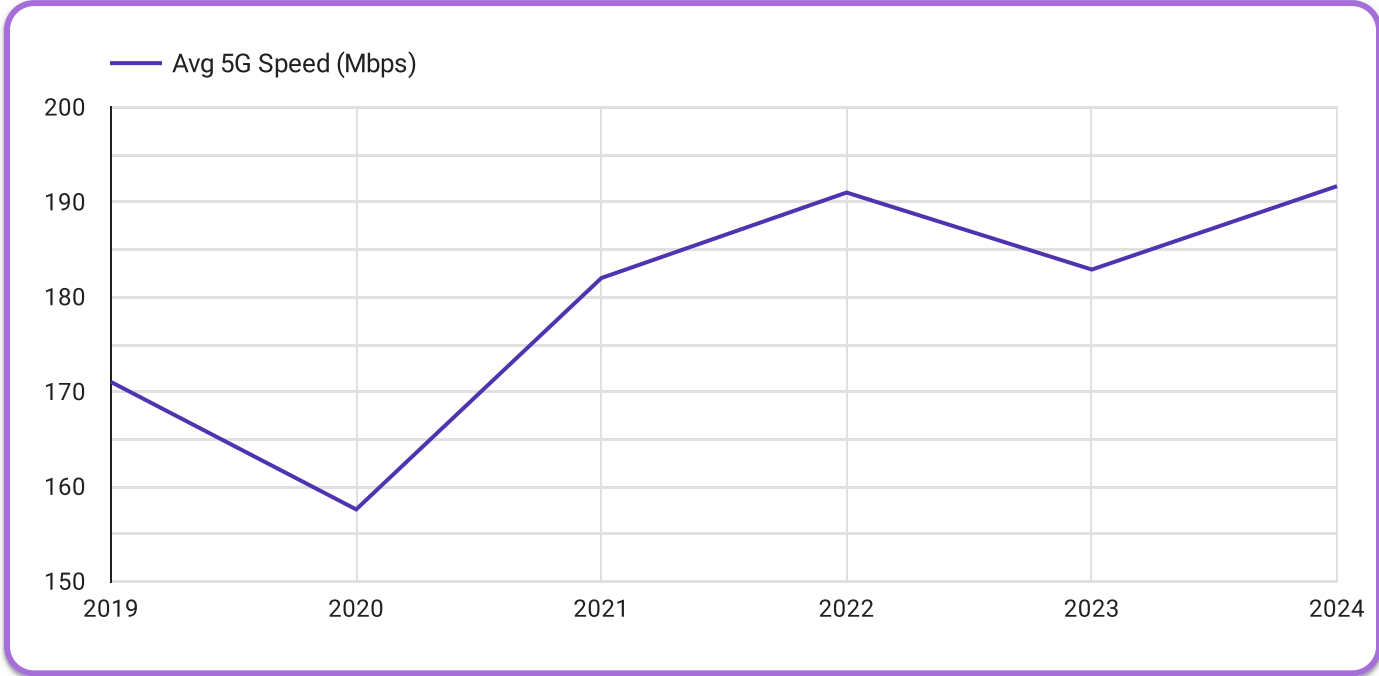
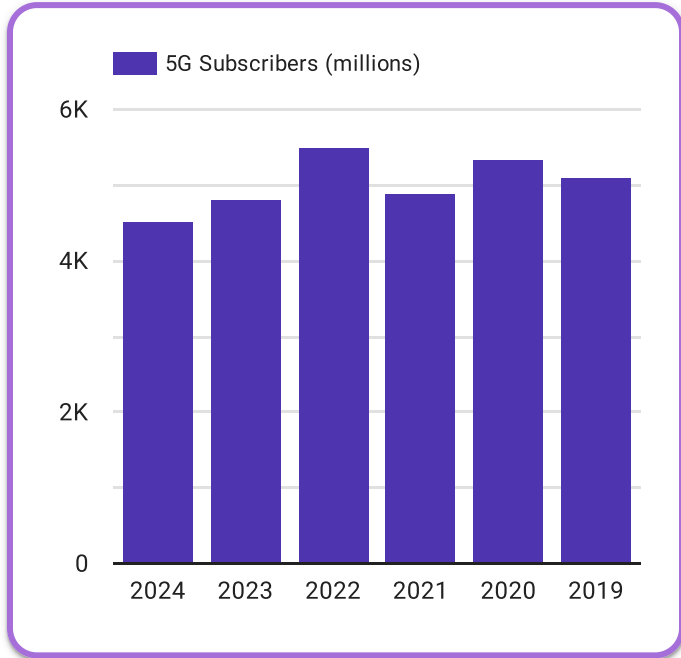


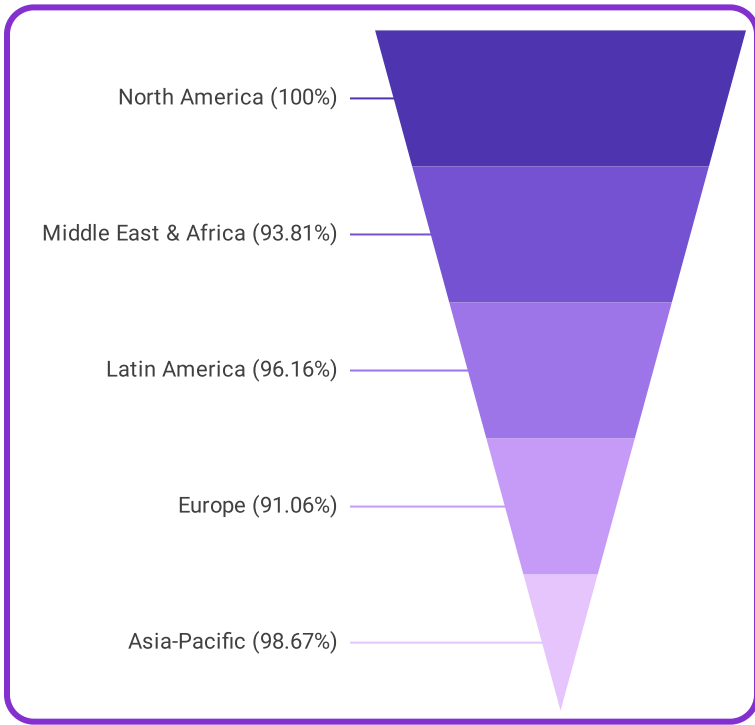
Product Model	
1.	Galaxy S22 5G
2.	Galaxy Note10
3.	Galaxy A32 5G
4.	Galaxy Z Flip3 5G
5.	Galaxy Z Fold3 5G
6.	Galaxy A52 5G
7.	Galaxy Note20
8.	Galaxy S21
9.	Galaxy S10
10.	Galaxy A73 5G
11.	Galaxy Z Fold2 5G
12.	Galaxy A14 5G

1 - 15 / 15



Product Model	
1.	Galaxy S22 5G
2.	Galaxy A32 5G
3.	Galaxy Z Flip3 5G
4.	Galaxy Z Fold3 5G
5.	Galaxy A52 5G
6.	Galaxy A73 5G
7.	Galaxy Z Fold2 5G
8.	Galaxy A14 5G
9.	Galaxy Z Flip5 5G
10.	Galaxy S23 5G

1 - 10 / 10



smartcell

Dashboard

Avg 5G Speed (Mbps)
179,225.56

Units Sold
32,842,990

Preference for 5G (%)
67,142.91

Market Share (%)
3,723.57

5G Subscribers (millions)
30,152.08

	5G Cap...	5G Sub...	Avg 5...	M...	Pref...	Product M...	Q...	Region	Revenue (\$)	Units Sold	Year	Regional 5.
1...	Yes	15.34	212.64	6.02	88.87	Galaxy S22 5G	Q3	Middle East & Af...	37269680.39	54330	2021	48.4
2...	Yes	49.64	94.47	4.79	82.6	Galaxy A52 5G	Q3	North America	23567297.83	63137	2020	66.15
3...	Yes	49.7	191.42	4.92	74.83	Galaxy A73 5G	Q1	Europe	70175779.07	58711	2019	79.95
4...	Yes	44.95	232.59	4.2...	86.74	Galaxy A14 5G	Q2	Middle East & Af...	45419753.7	58156	2022	88.11
5...	Yes	38.33	284.33	6.84	87.01	Galaxy Z Flip...	Q1	Latin America	49899540.8	38119	2019	51.21
6...	Yes	8.11	196.33	2.61	89.62	Galaxy Z Flip...	Q1	Latin America	27851665.91	57073	2024	66.33
7...	Yes	29.96	193.54	6.22	89.31	Galaxy A73 5G	Q3	Europe	16158944.45	56115	2020	91.44
8...	Yes	51.49	279.27	3.6	73.87	Galaxy Z Fol...	Q3	Europe	52340365.75	55071	2022	55.45
9...	Yes	9.77	81.43	4.66	85.88	Galaxy S22 5G	Q1	Middle East & Af...	12091673.94	36255	2019	56.5
1...	Yes	22.74	92.93	3.17	86.89	Galaxy S23 5G	Q2	Latin America	47982928.72799999	53896	2020	75.16
1...	Yes	47.57	185.7	6.1	93.45	Galaxy A52 5G	Q4	North America	69827344.42	53367	2019	95.93
1...	No	24.69	160.98	1.7...	45.26	Galaxy Note20	Q2	North America	32030342.59	40418	2023	61.90000000
1...	Yes	51.51	132.01	4.3...	80.99	Galaxy Z Fol...	Q3	Asia-Pacific	16798329.65	50384	2021	89.43
1...	Yes	33.79	96.26	4.42	57.17	Galaxy A52 5G	Q4	North America	32349455.4	48805	2020	99.33
1...	No	15.3	107.98	3.81	58.3	Galaxy S10	Q3	Asia-Pacific	18608941.01	39031	2021	33.54
1...	Yes	31.32	154.51	4.6	92.8	Galaxy Z Fol...	Q3	Latin America	70601769.76799999	64883	2022	61.16
1...	Yes	10.67	87.88	3.75	79.09	Galaxy A73 5G	Q1	Middle East & Af...	10752134.16	48484	2020	41.49
1...	Yes	39.44	264.15	4.99	79.22	Galaxy A73 5G	Q2	Middle East & Af...	66783552.34	63974	2020	43.38
1...	Yes	37.3	171.35	3.86	81.11	Galaxy A73 5G	Q4	North America	35148376	63966	2024	68.18
2...	Yes	52.43	236.28	3.46	50.08	Galaxy Z Flip...	Q2	Asia-Pacific	79207664.34	47830	2020	58.97
2...	No	14.16	174.21	0.3...	73.78	Galaxy S20	Q4	Latin America	4828393.062	47421	2023	69.32
2...	Yes	35.09	236.61	3.27	93.38	Galaxy Z Fol...	Q1	Middle East & Af...	36037742.34	62968	2024	91.81
2...	Yes	47.23	287.88	2.84	87.65	Galaxy A32 5G	Q2	Middle East & Af...	34010964.59	46798	2022	95.15

1 - 100 / 360

Elaborado por :Nicollas

Malos