



RELATÓRIO DE VENDAS

Selecione a data

01/09/2013



118,73 Mi

Total de Vendas



1,13 Mi

Unidades Vendidas



9,21 Mi

Soma de Discounts



9,21 Mi

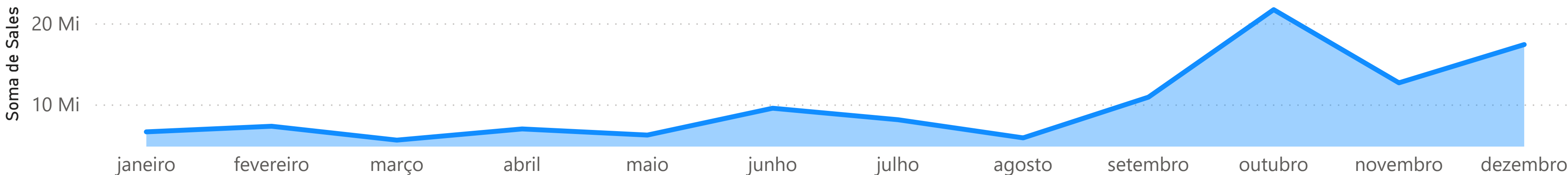
Soma de Discounts



101,83 Mi

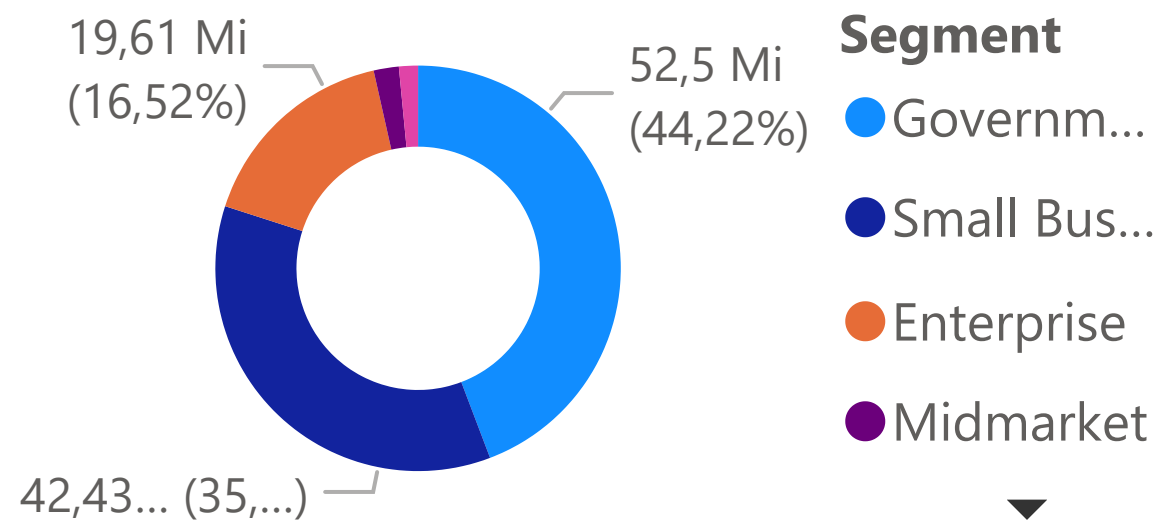
Soma de COGS

Soma de Sales por Mês

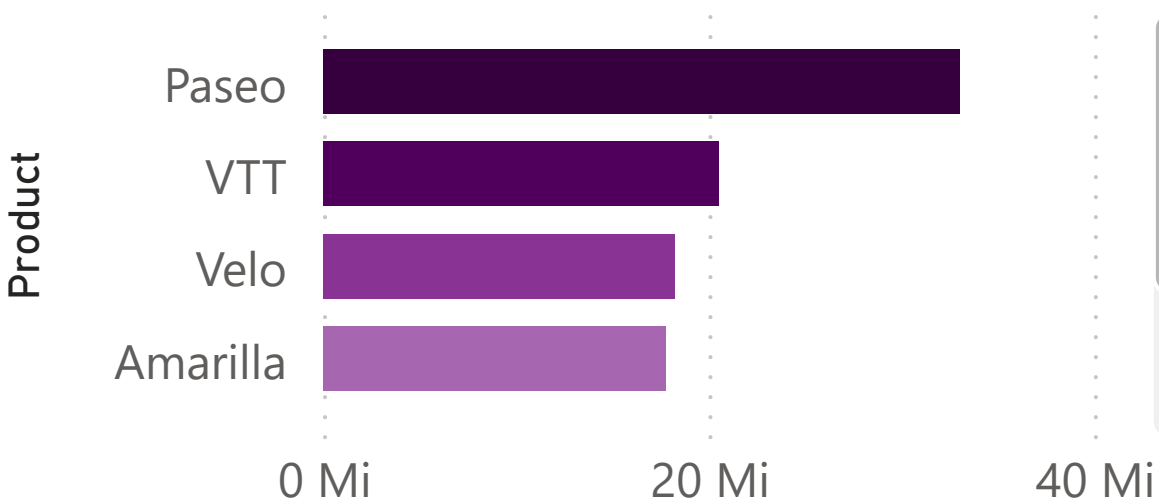


Sales x Segmento - pie

Bar Chart Pie Chart




Sales x Produto



Sales x Country

Tremap...

Map...





# RELATÓRIO DE LUCRO DETALHADO

2013

2014

Ano



Country

2013

Soma de Profit  
16.893.702,26

2013

3.878.464,51

2014

13.015.237,75

Canada  
803.671,78

France  
811.332,17

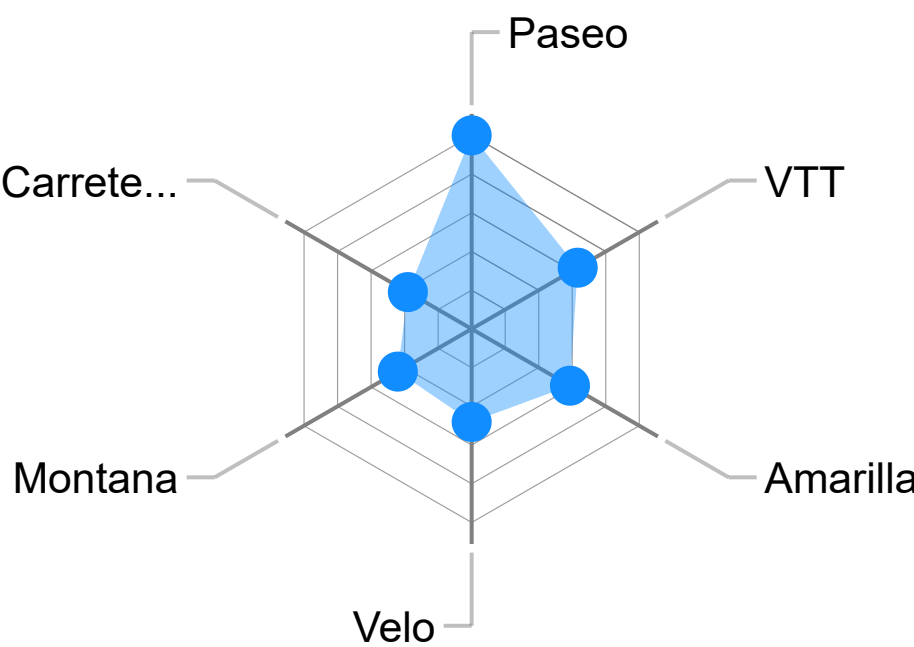
Germany  
1.118.219,47

Mexico  
592.670,26

United States of  
552.570,83

## Soma de Profit por Product

Axis ● Soma de Profit



## Soma de Profit por Segment

Government

Small Business

## Soma de Profit por Trimestre

● Aumentar ● Diminuir ● Total

