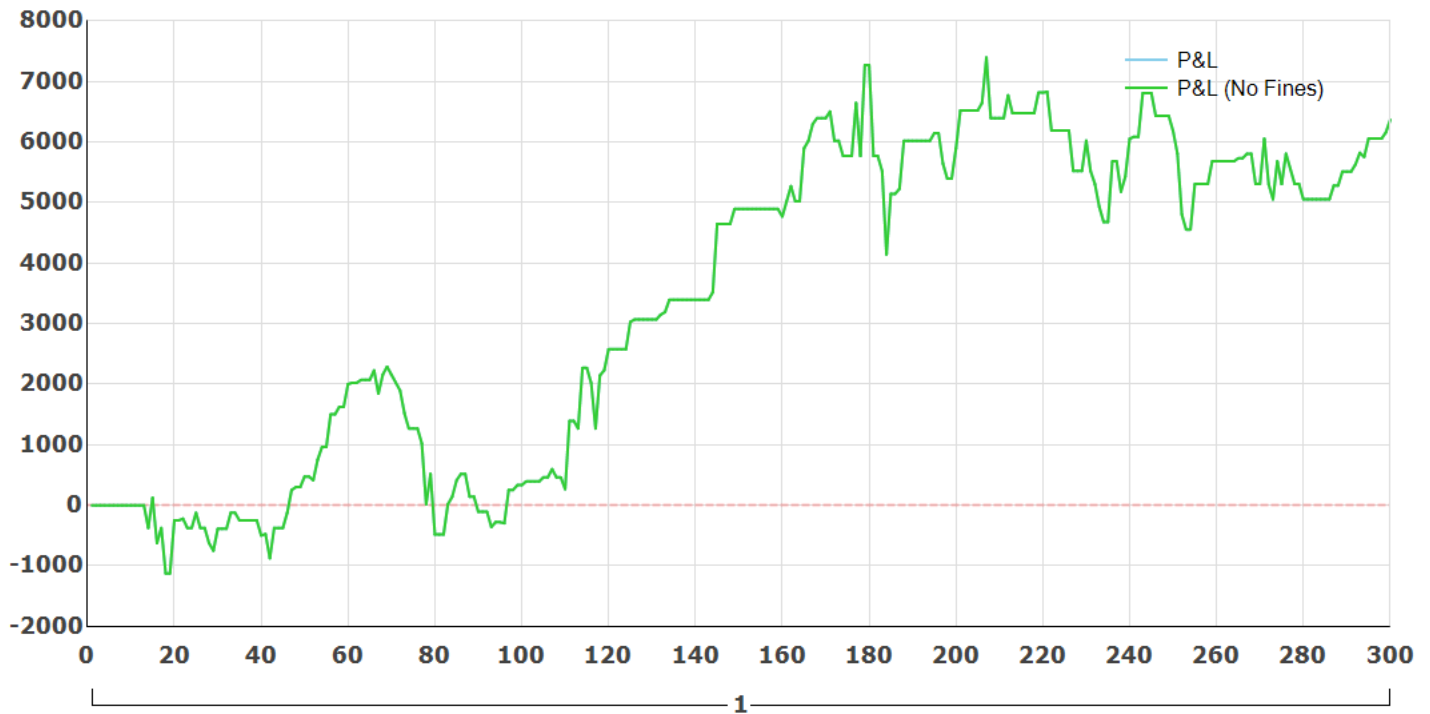


# RIT Performance Report

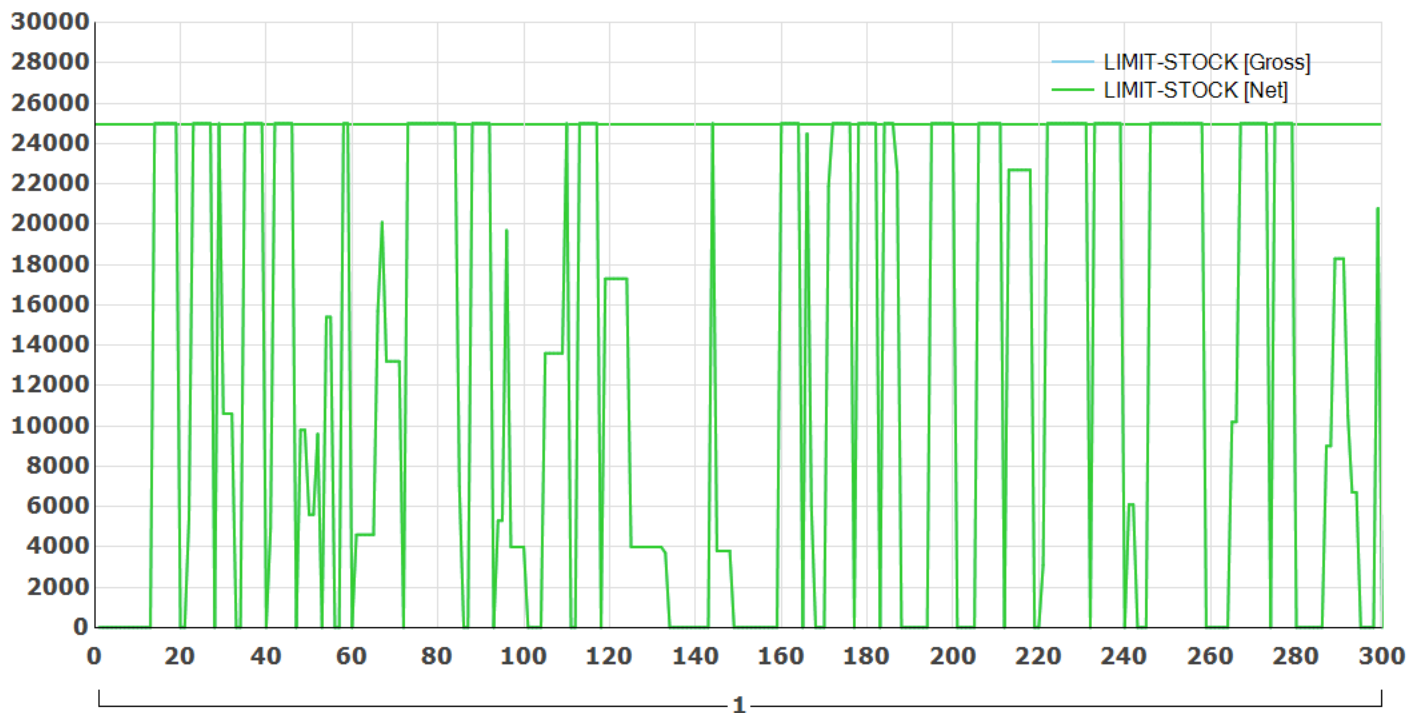
Trader: TeamGold

Simulation: Algo 2 Trading Case

## Trader P&L Chart



## Trading Limit Chart

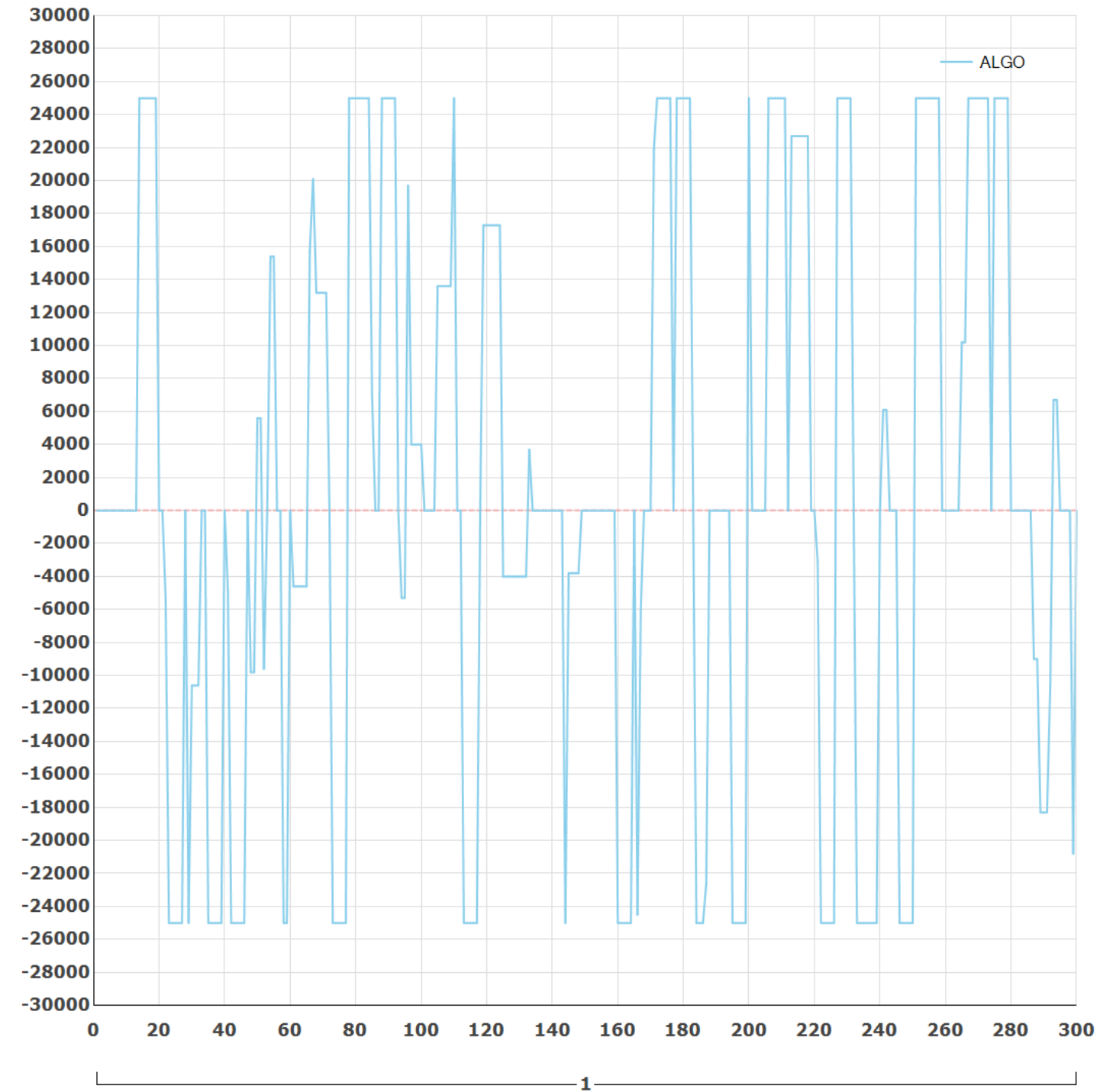


# RIT Performance Report

Trader: TeamGold  
Simulation: Algo 2 Trading Case



## Position Chart

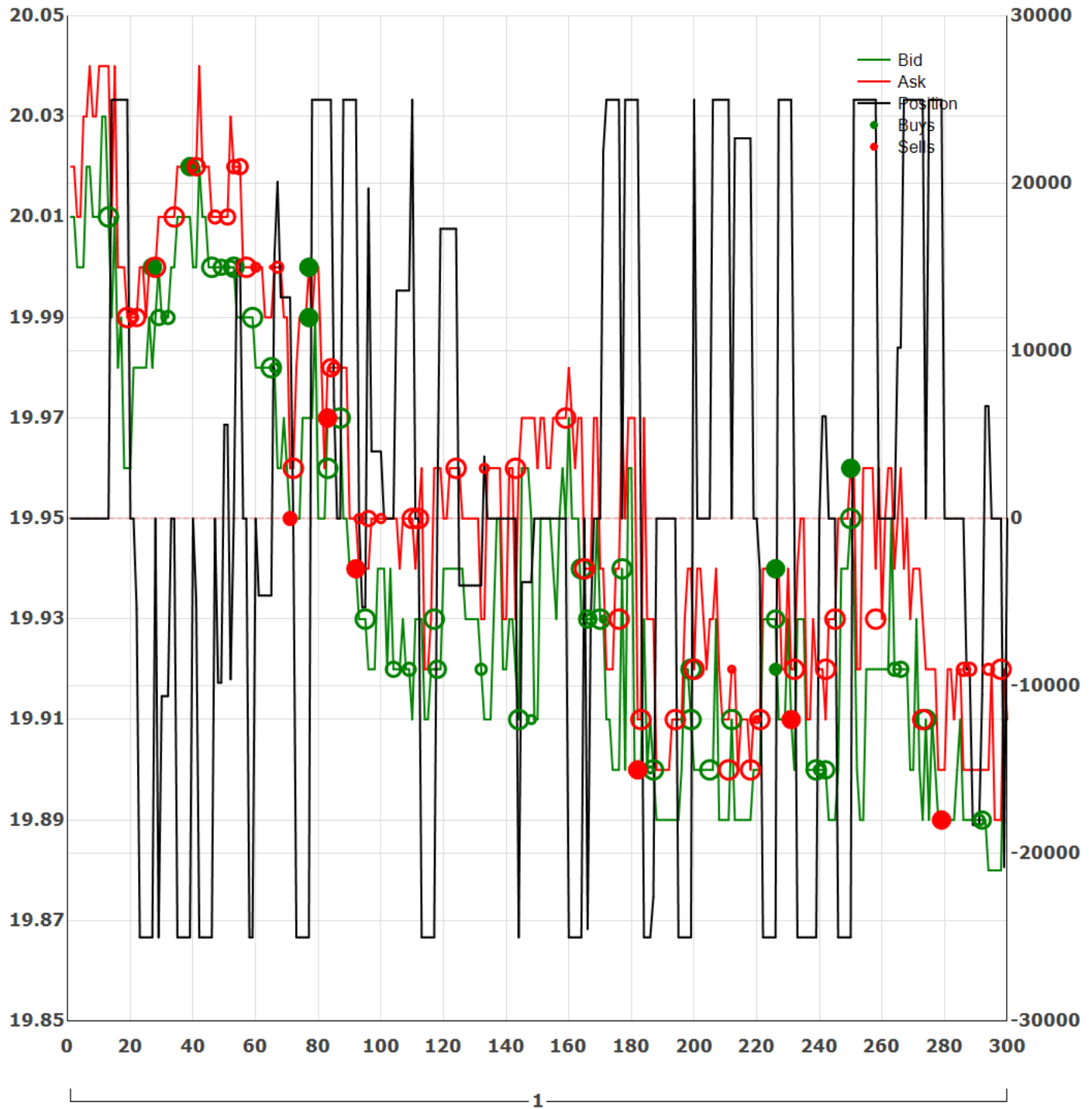


# RIT Performance Report

Trader: TeamGold

Simulation: Algo 2 Trading Case

## ALGO Chart



# RIT Performance Report

Trader: TeamGold

Simulation: Algo 2 Trading Case



## P&L Summary

My P&L	Simulation Average	Simulation Median	Simulation Min	Simulation Max	Simulation Traders
6,365.00	6,365.00	6,365.00	6,365.00	6,365.00	1

## Security P&L Summary

Ticker	Realized P&L	Unrealized P&L	Commissions	Rebates	Total Volume	Buy Volume	Sell Volume	Buy VWAP	Sell VWAP
ALGO	6,365.00	0.00	18,208.00	22,893.00	1,841,600.00	920,800.00	920,800.00	19.9463	19.9481
TOTAL	6,365.00	0.00	18,208.00	22,893.00					

## Security Orders Summary

Ticker	Submitted Orders	Active Buy Volume	Active Buy VWAP	Active Sell Volume	Active Sell VWAP	Passive Buy Volume	Passive Buy VWAP	Passive Sell Volume	Passive Sell VWAP	Passive:Active Volume	Trades	Average Trade Value
ALGO	488	158,600.00	19.9815	136,000.00	19.9249	741,400.00	19.9398	784,800.00	19.9521	5.18	403	90,125.65
TOTAL	488										403	

## Trading Limit Fines Summary

Name	Gross Limit	Net Limit	Gross Limit Fines	Net Limit Fines
LIMIT-STOCK	25,000.00	25,000.00	0.00	0.00
TOTAL			0.00	0.00

# RIT Performance Report

Trader: TeamGold

Simulation: Algo 2 Trading Case



## Case Info

Parameter	Value
Simulation Name	Algo 2 Trading Case
Periods	1
Ticks/Period	300
Stop-Loss Limit	0
API Enabled	True
RTD Enabled	True
Trade At Settled Enabled	False

## Security Info

Parameter	ALGO
Ticker	ALGO
Type	STOCK
Start Period	1
Stop Period	1
Unit Multiplier	1
Fee Type	PER_UNIT
Fee	0.01
API Orders/Second	20
Maximum Price	30
Minimum Price	0
Max Trade Size	5000
Limits	LIMIT-STOCKx1
Display Units	share
Quoted Decimals	2
Short Allowed	True
Limit Order Rebate	0.015