

Google Chrome.

1. Any idea why some images are not loading? Is it possible to find the root cause. Then we can make sure that the ordinary news providers are not making the mistake. <KV>

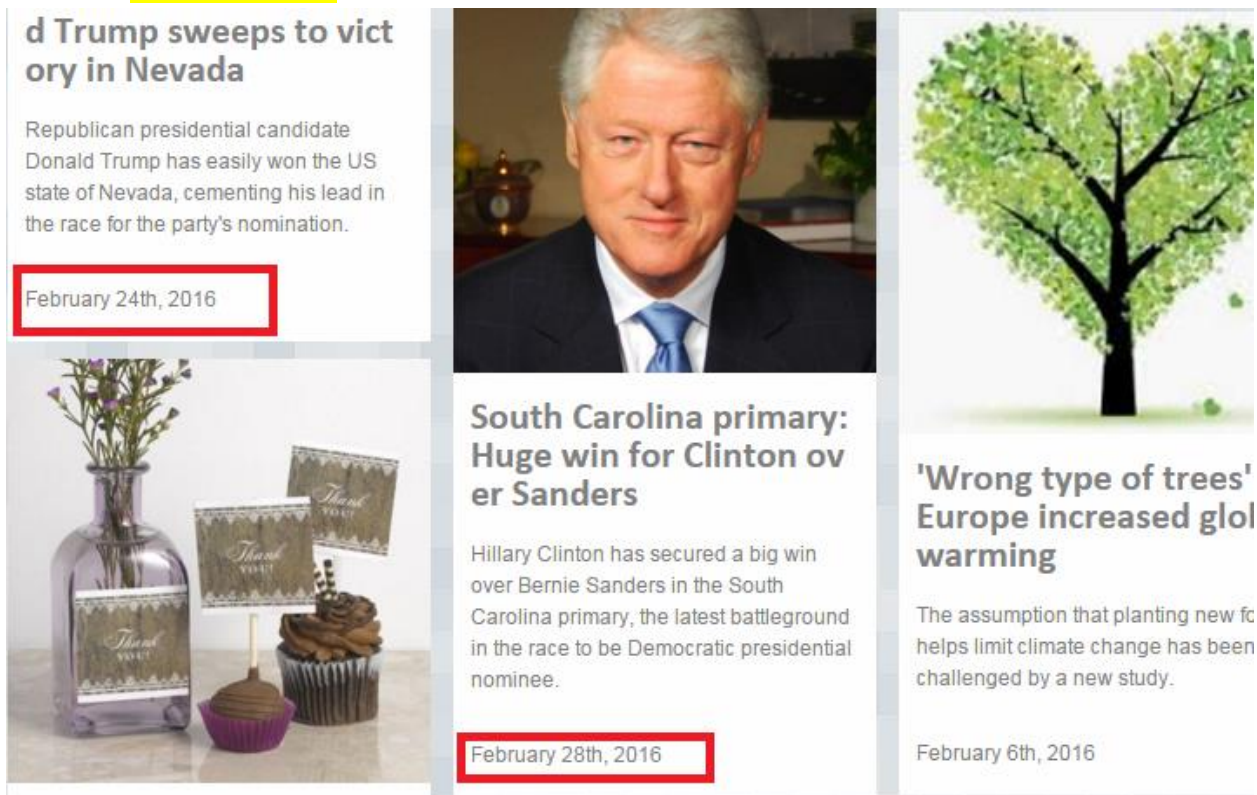
Fixed

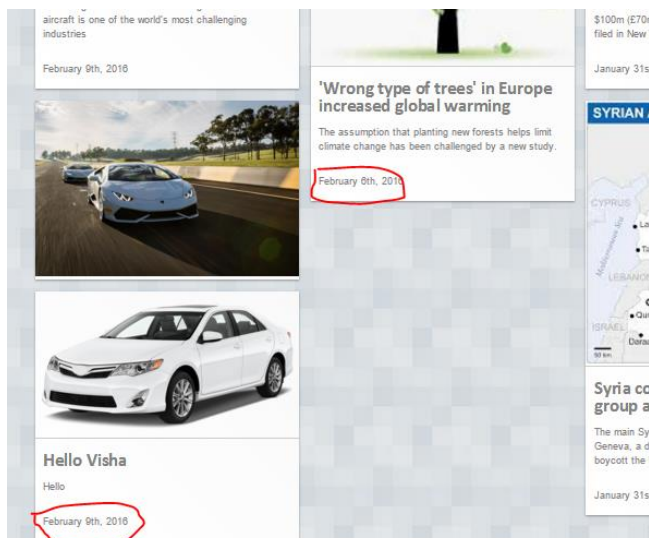
2. Any idea why there is a small alignment issue here?? <KV> Fixed



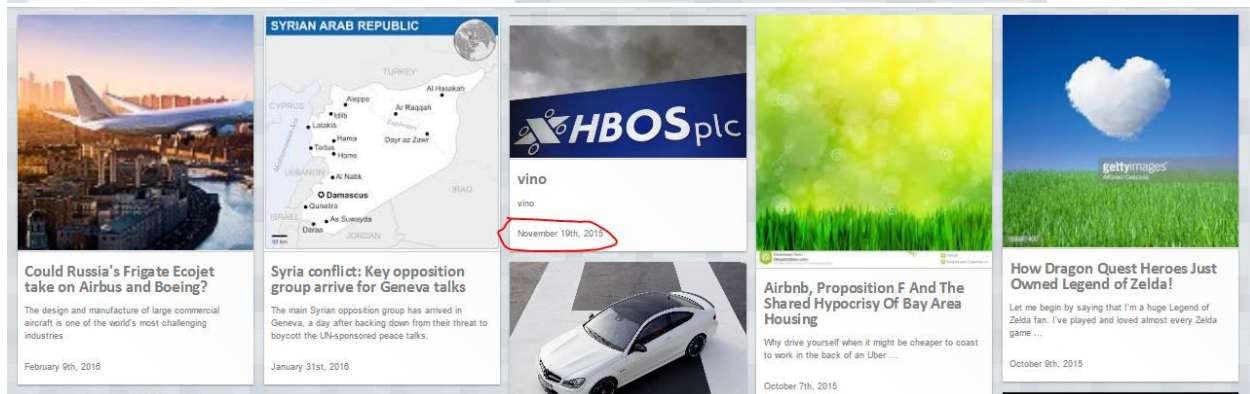
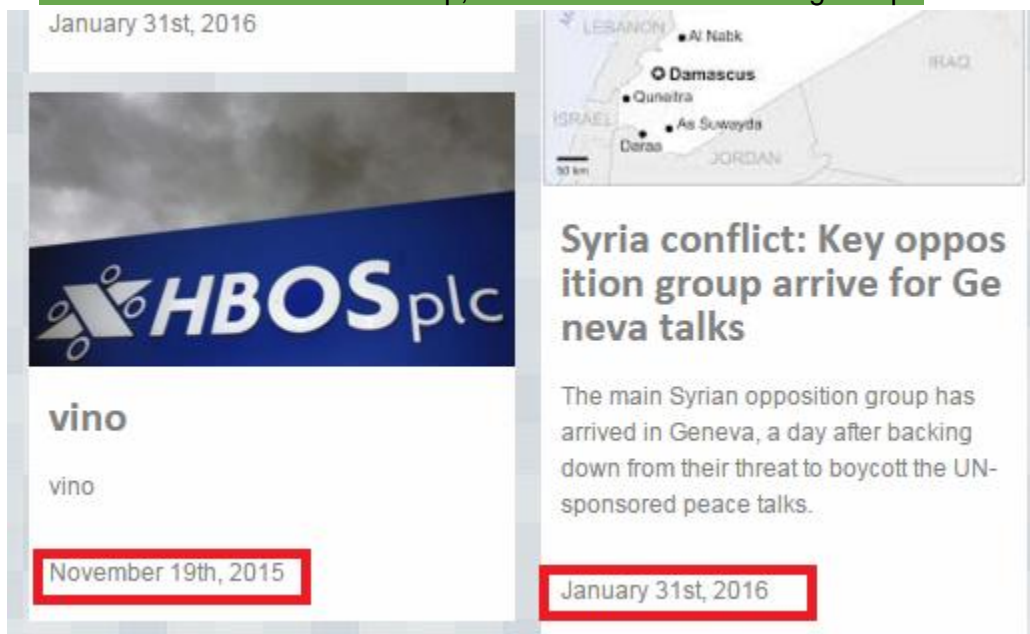
3. Basically the latest news should come to the top hence some old news are loading at the top.

Not fixed <KV> Not Fixed

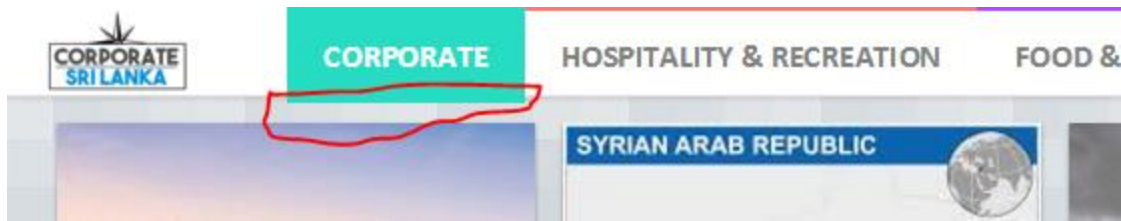




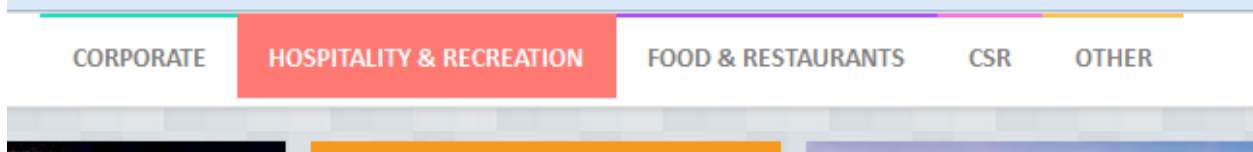
4. When i scroll down and scroll up, some old news are loading at top. Not fixed. <KV> Fixed




5. Machan do you think we can align it? Fixed <KV> Fixed



This issue is there in Mozilla as well. Fixed but appears in a different way.



6. Once a Tab is selected it should be color coded same as ZergNet

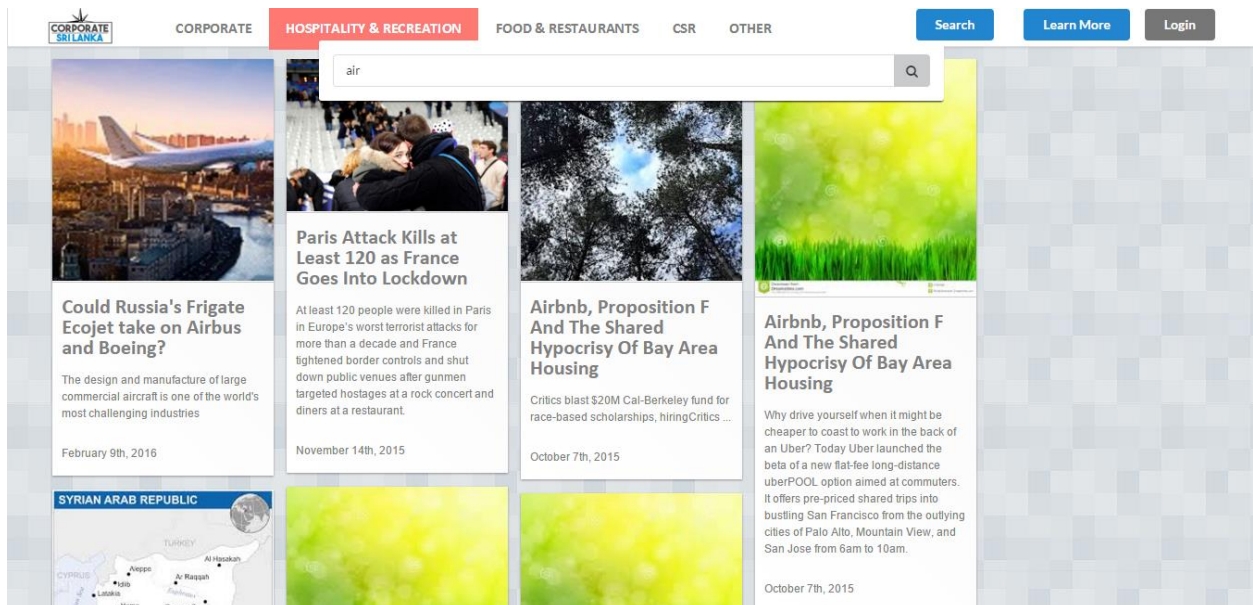


7. In Search, when I enter a keyword and enter "Enter" button on keyboard, it should get filtered.

Done <KV> Fixed

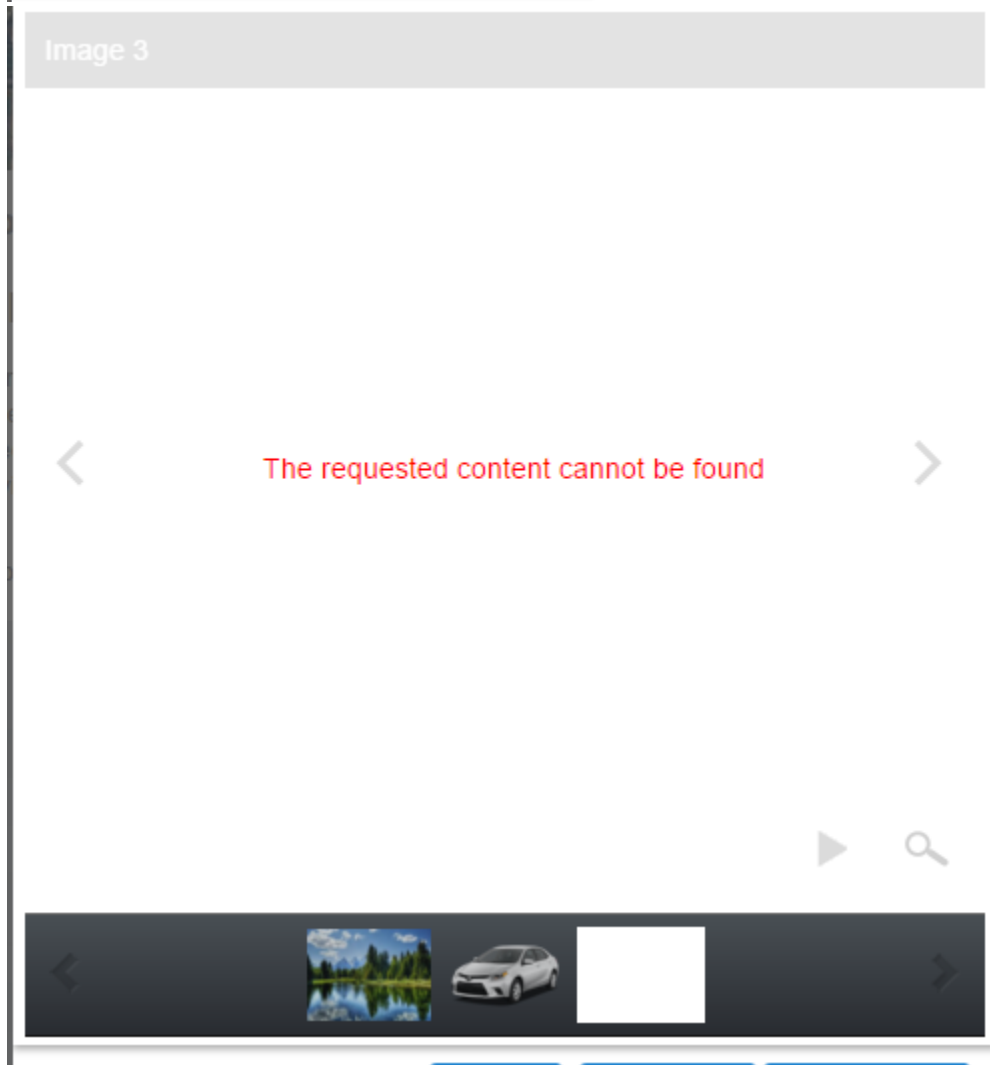
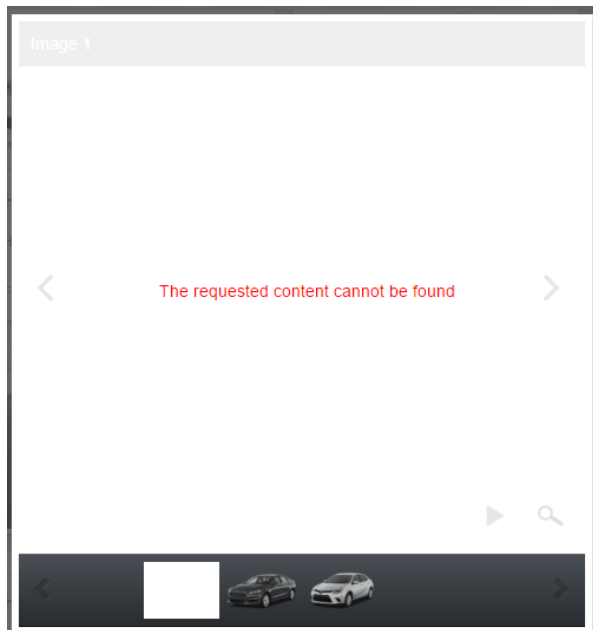
8. When I search for an article, I get the filtered list. When I scroll down entire articles load again. Though I scroll down only the filtered article should load. Done <KV> Fixed

9. When I search, any idea why articles are not loading on right side? Done <KV> Fixed



- When I searched a keyword and then when I went back to home page, and clicked on the search button, the previously searched keyword appears in the search field.

10. Any idea why I am getting the following issue? Done <KV> Not Fixed



11. Please change the font same as customer asked for. Kindly note that the formatting and etc should be done nicely. Paragraph, Space and etc should be aligned properly.

12. When I click outside of the Article, it should close.

13. In the Copy Link button pop up, can you hide the 'Prevent this box displaying" checkbox? because i clicked on that checkbox and saved now I am unable to copy any article.

- *Its an option which is there in chrome.*

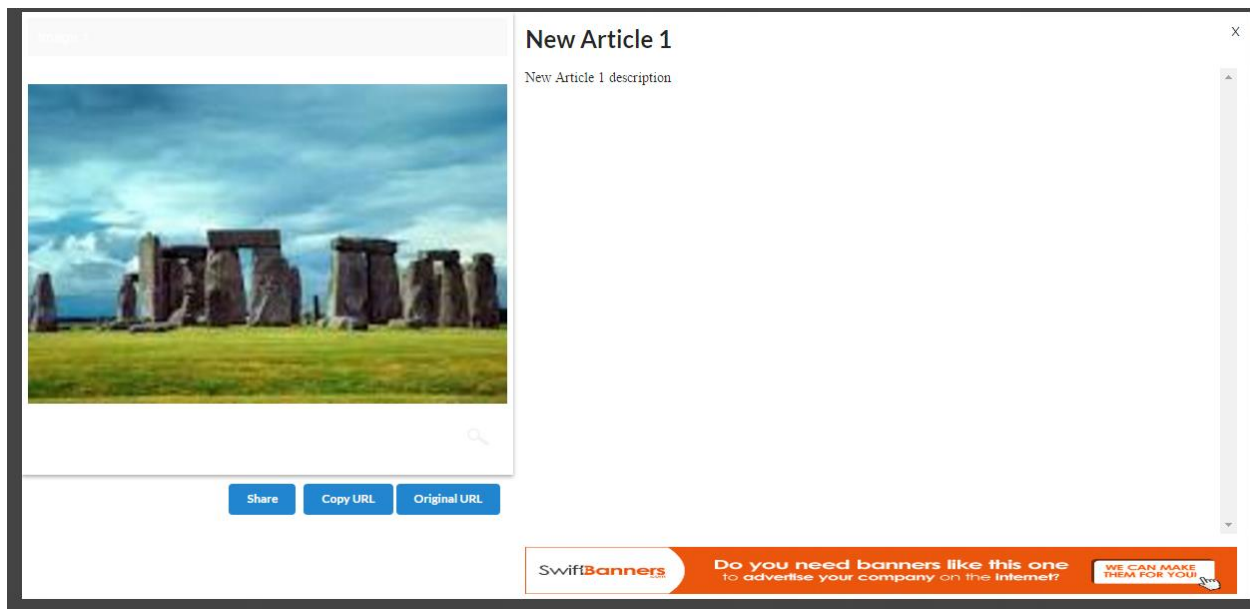
14. When I Copy and Article and paste it on Facebook, it is displaying as follows where it should display the copied article. I believe we discussed about this earlier.

- *Have discussed about it with you. It won't work with the current structure. <KV> As I explained earlier this cannot be compromised since these are the main revenue generator for the Website by sending traffic. We need to support it somehow.*



15. The Share option should be changed as discussed.

16. For some articles, the alignments are not displaying properly. (Please refer the space buttons 3 buttons)

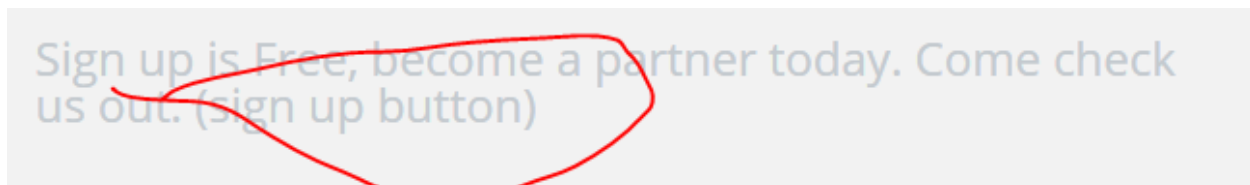


17. This page is not responsive.

<http://ajax.vivawebhost.com/~loudhorn/index.php/auth/learnMore>

- Cannot have the same structure if we make it responsive since it's not there in Zergnet as well. Can just add the details. Please get the feedback from customer and let me know

18. As discussed we need to add Sign Up button in the Header and also in the content.



19. Footer should be changed to Loud Horn Marketing with 2016. <KV> Fixed

20. The following should be always highlighted. <KV> Fixed

Most of the time great articles, news or content have a very short life span. Well that because it's not in the right place. We are dedicated to promoting your great content, whether it be a product launch, event, a new restaurant, hotel or you just want to talk about your organization's exciting new future plans. When great things happen and want to be told, it deserves the right attention and the reach.

Our job is to promote your great news or content to a greater audience of eager readers who want much organized and easily accessible data, in this fast paced and busy world. Simply accessible on the mobile, tablet or PC and you get to say more, with better interaction.

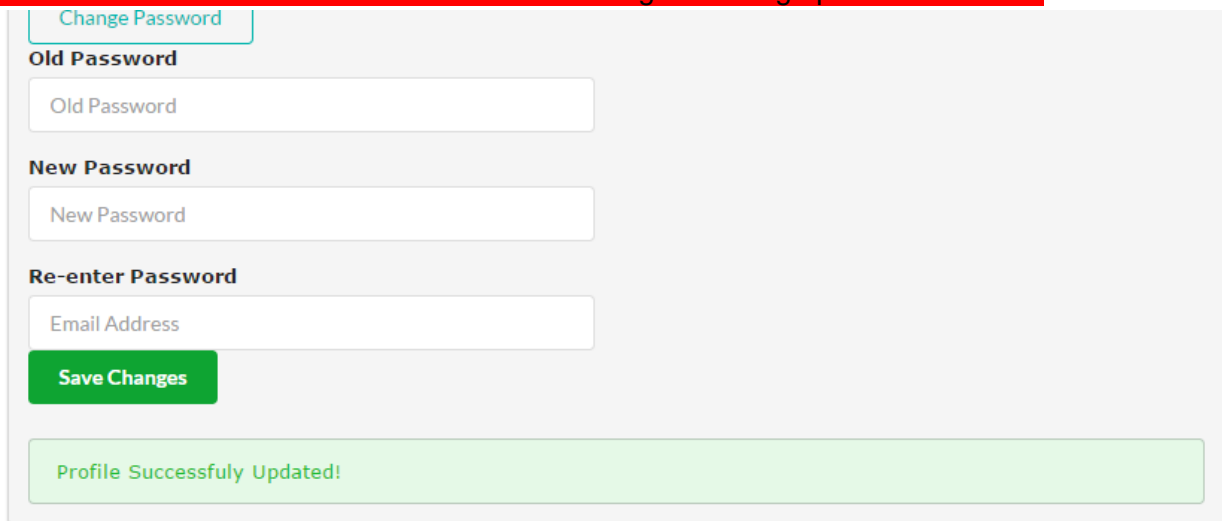
Admin - Subscribers

21. Export to Excel is not working. <KV> Fixed

Admin - User Profile.

22. In the Admin User Profile there is an image icon hence I cannot change images. <KV> Smart Decision :)

23. Admin - User Profile - Change password - Validation Error notes did not come. <KV> Not Done because still I can Save without click entering the change password details.



The screenshot shows a web form for changing a password. At the top, there is a tab labeled "Change Password". Below the tab, the form is divided into three sections: "Old Password" with a text input field, "New Password" with a text input field, and "Re-enter Password" with a text input field. Below these fields is a green button labeled "Save Changes". At the bottom of the form, there is a green message box that says "Profile Successfully Updated!".

Admin - Advertisement

24. Click on Ad. Without editing click on Save. It is going to PHP Error note. <KV> Fixed

A PHP Error was encountered

Severity: Notice

Message: Undefined offset: 1

Filename: controllers/article.php

Line Number: 180

A PHP Error was encountered

Severity: Notice

Message: Undefined offset: 1

Filename: controllers/article.php

Line Number: 196

A PHP Error was encountered

Severity: Warning

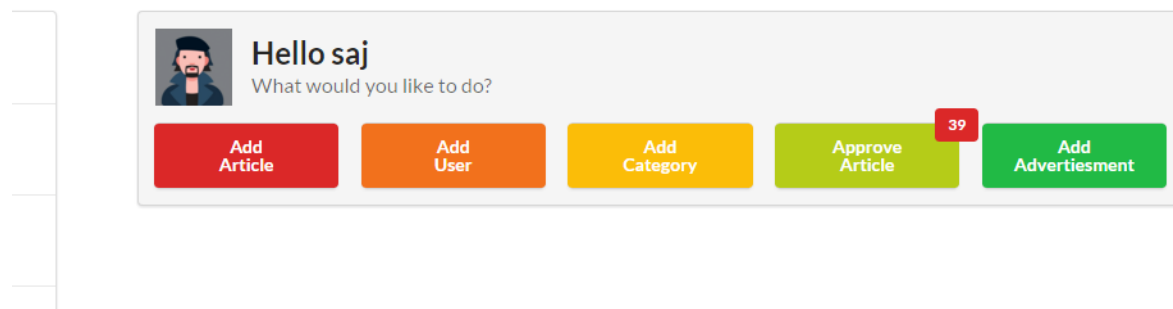
Message: Cannot modify header information - headers already sent by (output started at /home/loudhorn/public_html/system/core/Exceptions.php:185)

Filename: helpers/url_helper.php

Line Number: 542

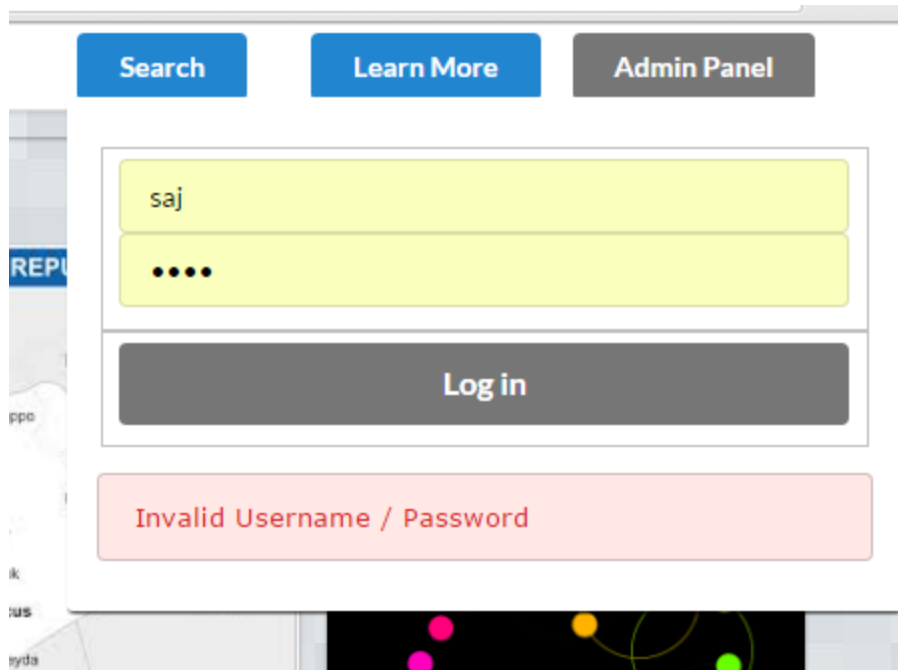
26. There is no place to Add A New Ads.

there is. in the home page -> add advertisement <KV> Something is not right here.I added two ads and it is not displaying anywhere.

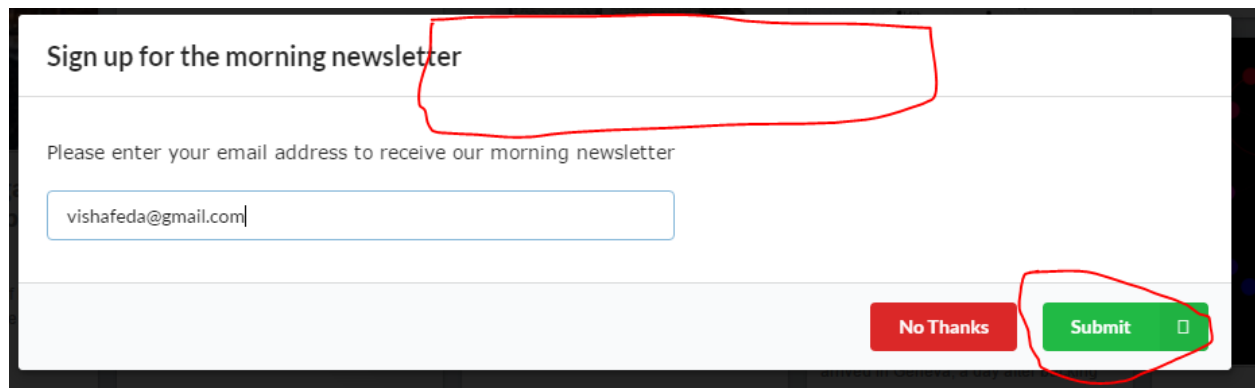


25. I just deleted few ads and now I cannot see few Ads on the home page. I can remember you explained me once how this works. Can you explain again please so i can tell it to the customer.

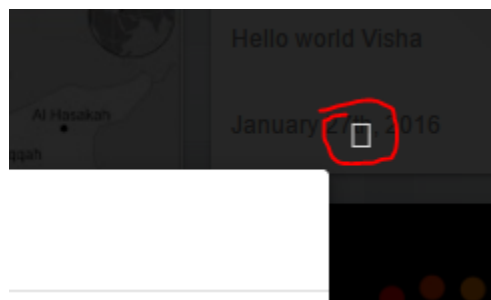
26. I went to Edit Ads, Changed the 1st Add to Airtel and click on Confirmed. It logged me out from the system and now though it shows Admin Panel, it is not letting me to get in back. <KV> Not fixed as explained earlier.



27. SignUp for the newsletter, shall we add the logo and Submit button in Blue color? Please remove the unwanted box after the Submit button. "No Thanks" we do not need a button i guess. We can just put a small close link with No Thanks below the submit button. **<KV> Not fixed.**



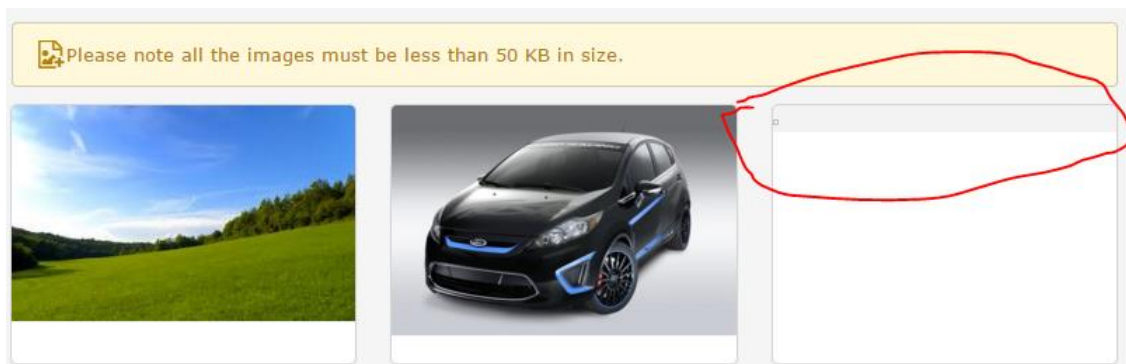
28. Newsletter Close button is not displayed correctly.



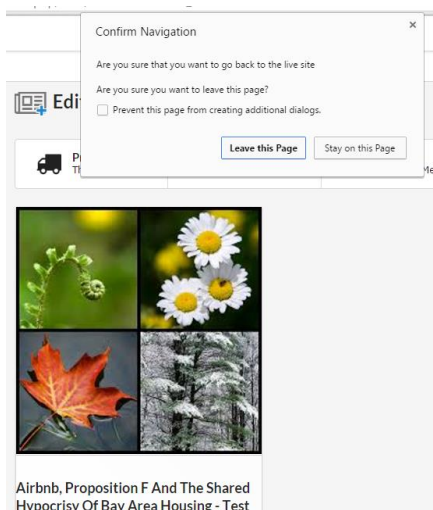
29. In the Learn More page, when i click on Login, it is leading to the normal news page. It should show the username and password section and should let the customer to login from there. <KV> i logged into the system - Went to Home Page - Clicked on Lead More - Stil it shows Login in the Leaern More page eventhough I already logged in.

30. In the Admin, Categories, It is not displaying the article count.

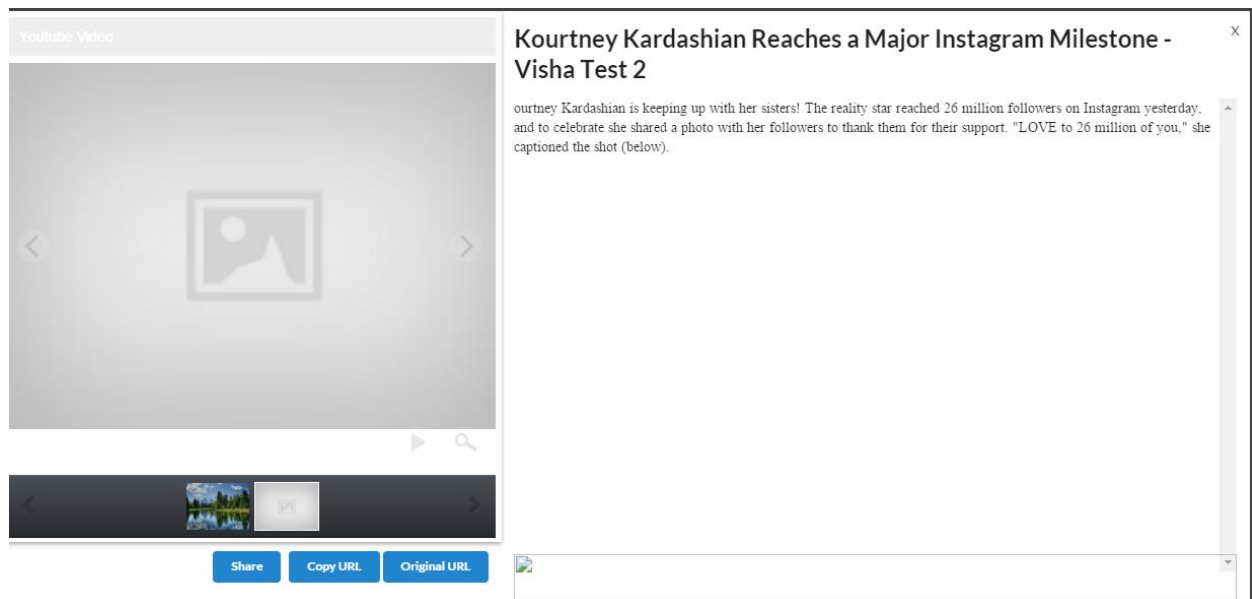
31. Admin -> Articles -> Edit Articles. The image upload button is not loading properly. <KV> In the edit section, we are have to select the Category again. It should load from previous creation.



32. Admin - Articles - Edit. Once i click on Save, why is shows this box? It should show only the Thank you note.



33. Admin - Articles - Edit.--> Priview, it always show a image which was not uploaded. <KV> Fixed



34. For the rejected, pending approval & approved vehicle, the user should be able to edit the article. I edited a rejected article and clicked on Save. I expect the article to go to Pending Approval Again. Please when it is rejected, i need to make it ok again and should be able to send it to the admin.

35. When an article is rejected, the user should get alert with the reason. Good if we display that in the Articles section.

36. What is Blocked Article?

37. Admin - User - Change Password is not working. It is a bit confusion because i tried to change Kugan user's password. I got the email hence it is not letting me to get in. It always show User Name / Password Incorrect. This is resolved after discussing with Sajith.

38. Normal User - Only the admin should be able to view the Subscribers list. (Tested User - Kugan)

39. For the normal user, when an article got rejected, he should be able to know the reason.

- It's not possible since we are not saving the reason in the database. The initial requirement was just to send an email which we have already done.

Articles

Q Search

Username: Published After: Published Before:

Status: Category:

Title	Creator	Category	Date	Remove	Edit	Status
Snapchat's new 'official stories'	Kugan		2015-11-14 01:13:56	<input type="button" value="x"/>	<input type="button" value="edit"/>	Rejected

Add Article

40. The Error note says Square hence Height and Width are different sizes. **<KV> Fixed**

Image needs to be a square Height: 130px | Width: 290

41. The Thumbnail, Title & News Text here are mandatory hence i am being able to click on proceed. **<KV> Fixed**

Image needs to be a square Height: 130px | Width: 290

Title *

Max Word Count :- 200

News Text Here.. *

A short meaningful title.

A short description to be shown as a preview. Please limit the number of characters to 200.

42. "You" should be "your" **<KV> Fixed**

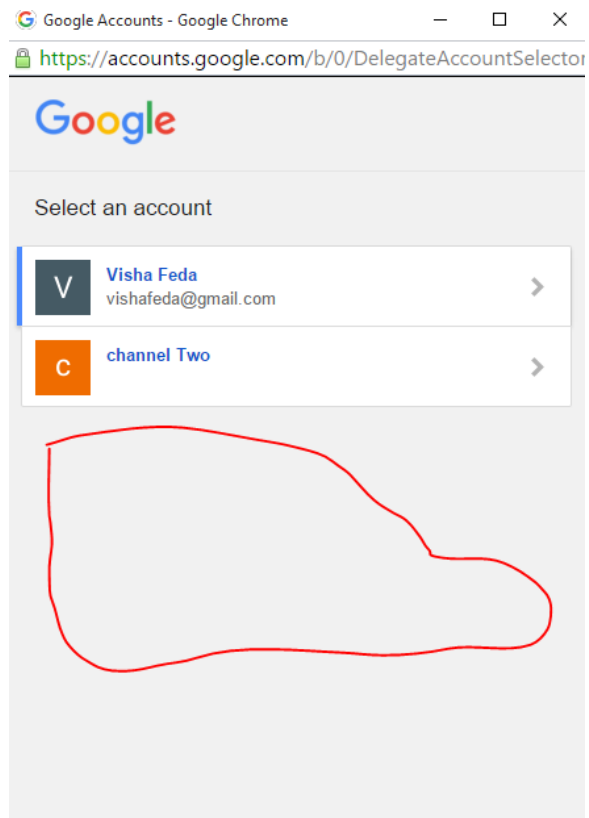
CSR

A suitable category for the domain of you article.

43. "URI" should be "URL" **<KV> Fixed**

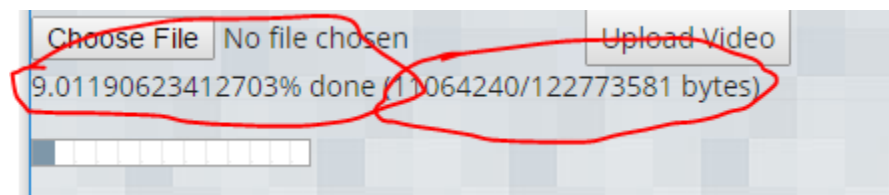


44. Can we remove the unwanted space here?



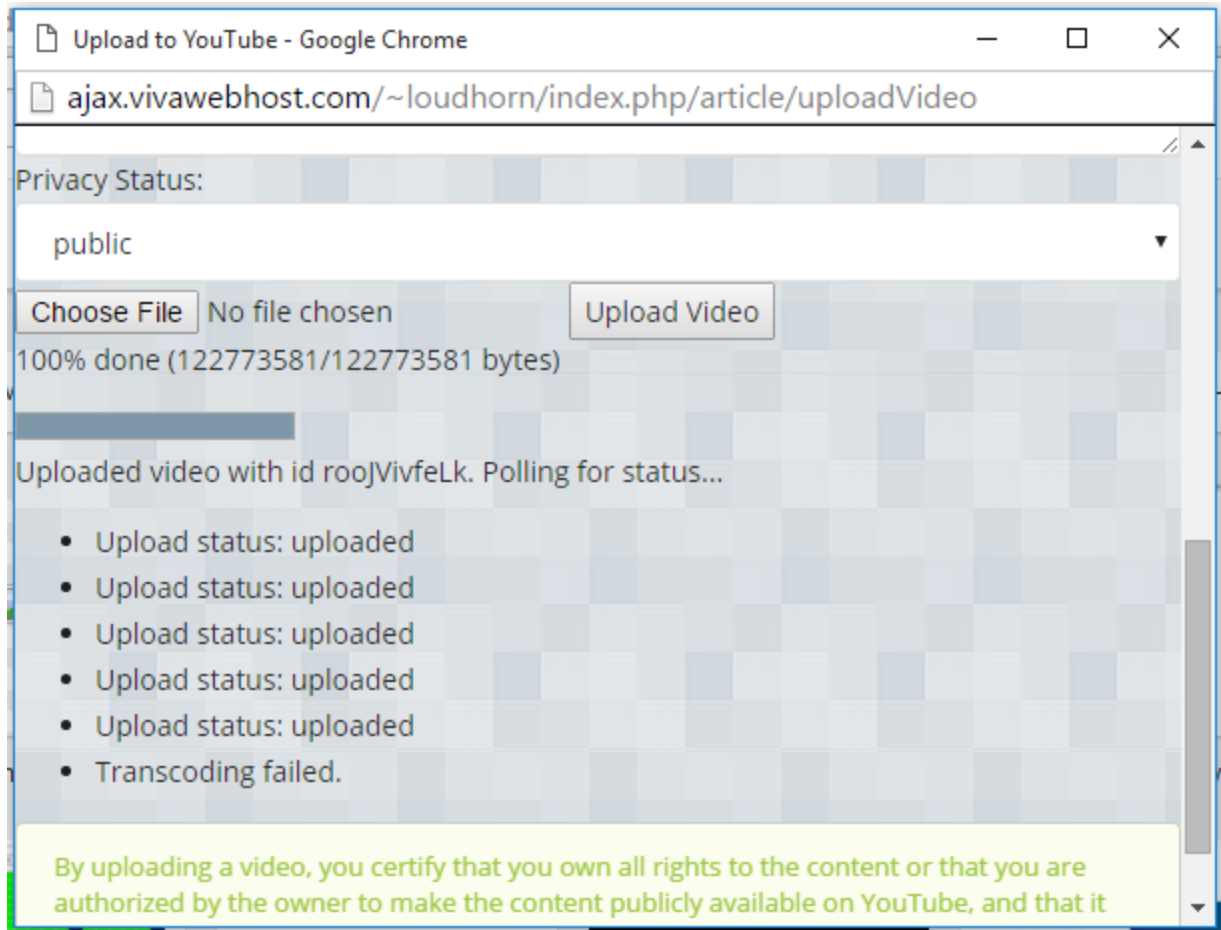
this is a standard Google screen. We cannot change that

45. Shall we display only two decimal for percentage and Video in MB without showing bytes)



46. Not sure why I get these issues while uploading a Video. it should be user friendly. If the upload is Success, it should display Success or failer. There should be a Submit button.

- Upload video is same as submit. When you press on the upload video, the will get uploaded to youtube.



47. Preview - Eventhough I did not add any images, it shows like following,

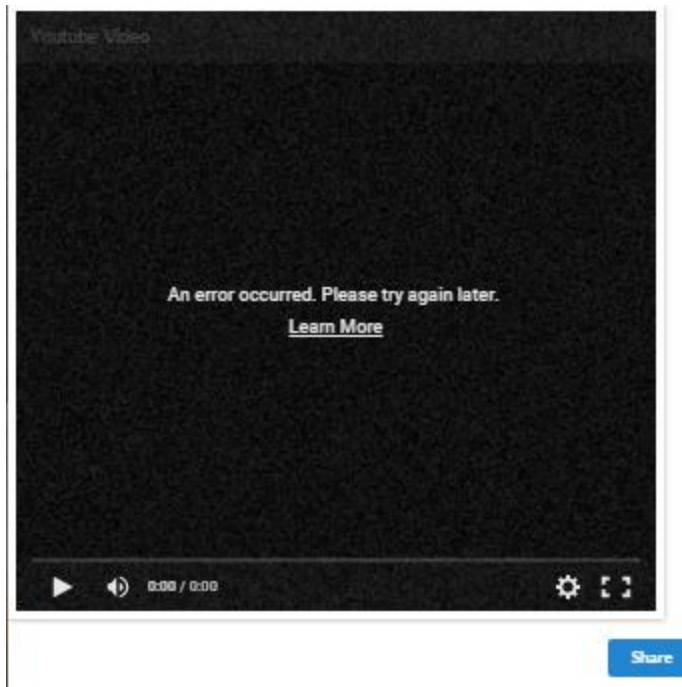


48. PNG images are not coming properly. Please refer the above image.

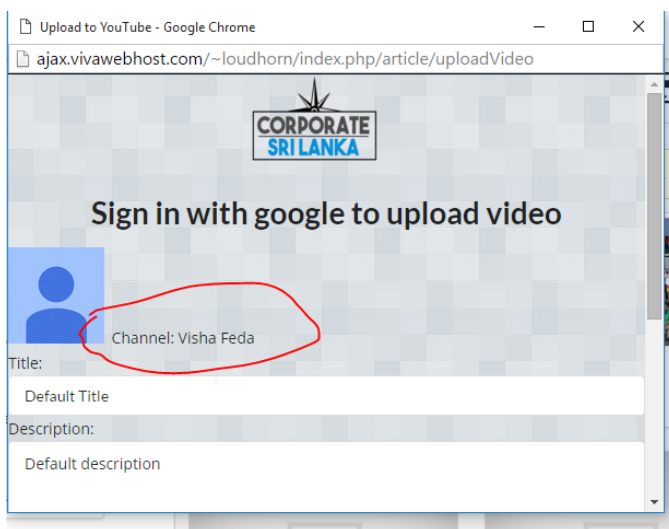
49. I uploaded an article with a Video but it is not really showing properly in the front end. I tried it many times and most of the time it failed. please tell me how to exact upload an image and what sizes and format we need to use. Because it is difficult to tell each and every client that you must use this size and this type images which is not really user friendly. People will stop publishing articles.



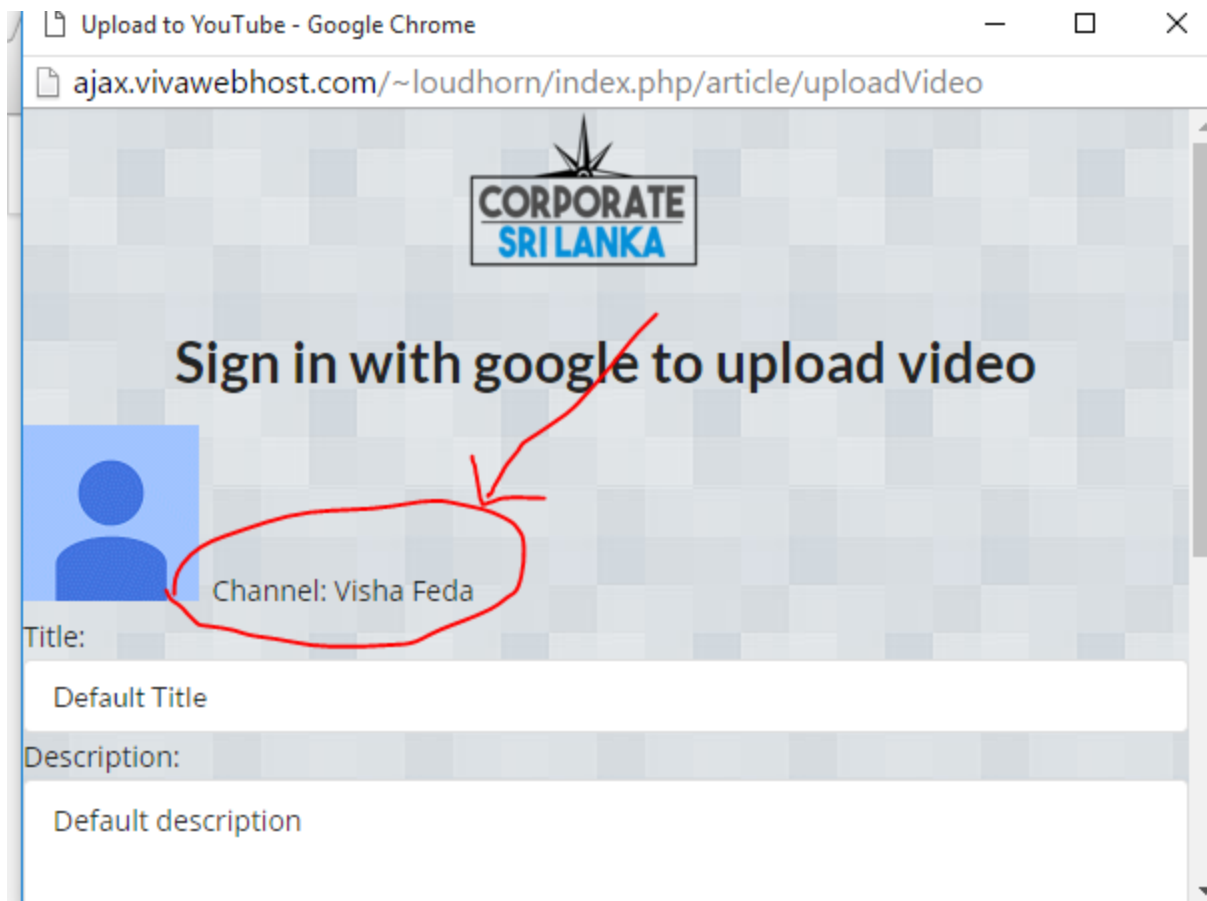
50. I uploaded some PNG images and Videos but those are not loading :(



51. Only the 1st time it asked which Channel I need to add Video. Second time it goes to my personal channel even though i selected LHM channel earlier.



Earlier days it asked me about which Channel and now it leading to Visha Feda one directly.



52. YouTube upload, are we following the below API?

Link - https://developers.google.com/youtube/2.0/developers_guide_protocol_uploading_videos

The YouTube Data API provides two methods for uploading videos to YouTube. A newly uploaded video will be included in a user's [uploaded videos feed](#) a few minutes after the upload completes and YouTube finishes processing the video. In addition, a newly uploaded video will typically be included in search results a couple of hours after the upload completes and YouTube finishes processing the video. However, this delay may be longer during periods of heavy API server loads.

- [Browser-based uploading](#) allows you to accept video uploads from your users without having to handle, host or proxy the actual video files. You should choose a browser-based uploading process if you do not want to host or store the uploaded video files.
- [Direct uploading](#) allows you to add videos that are in your video library to YouTube. You should choose a direct-upload implementation if you want to host or store videos uploaded through your site and also add those videos to YouTube. In a direct-uploading scenario, when a user uploads a video through your site, the video will be sent to your servers. Your application will subsequently send an API request to upload the video from your server to YouTube.

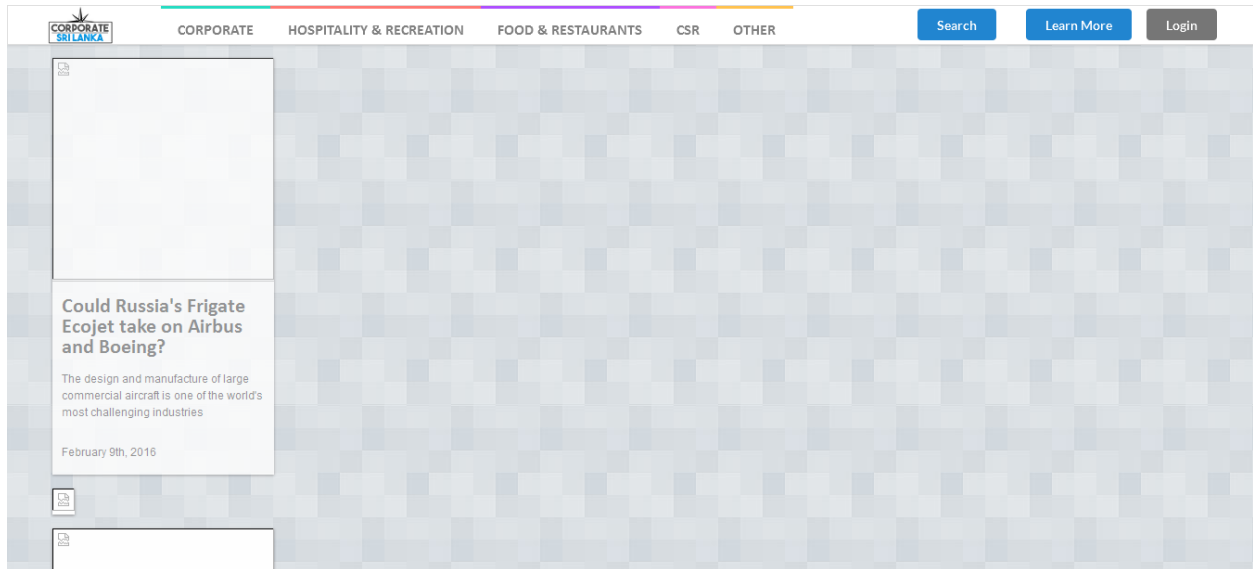
The API also supports a [direct, resumable uploading process](#), which can be restarted from the point of interruption if the connection between your application and YouTube is lost at any point during the uploading process.

In addition to choosing an uploading method, you must also choose the [authentication scheme](#) appropriate for your application. The following sections provide additional information about the video uploading process:

53. Edit Article → Go to other tabs(customer plans not to publish it) → Click on Add Article, still the old edit article is coming. If customer change the tab it should show a warning and get vanish. Should not come again while trying to add a new article :)

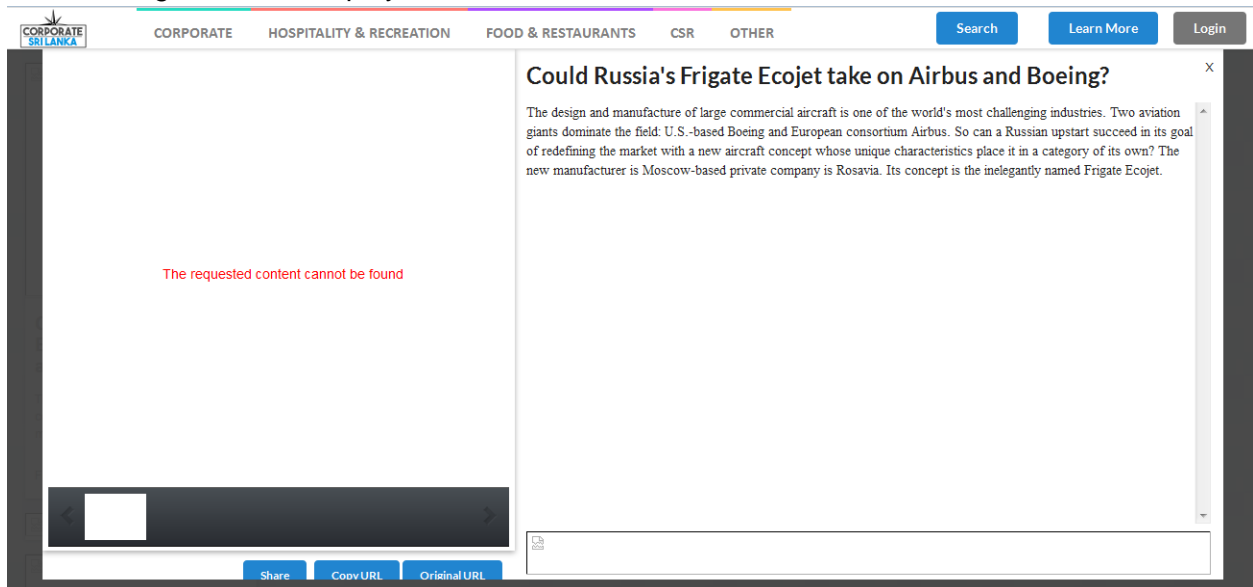
Mozilla

1. The home page appears as follow in Mozilla



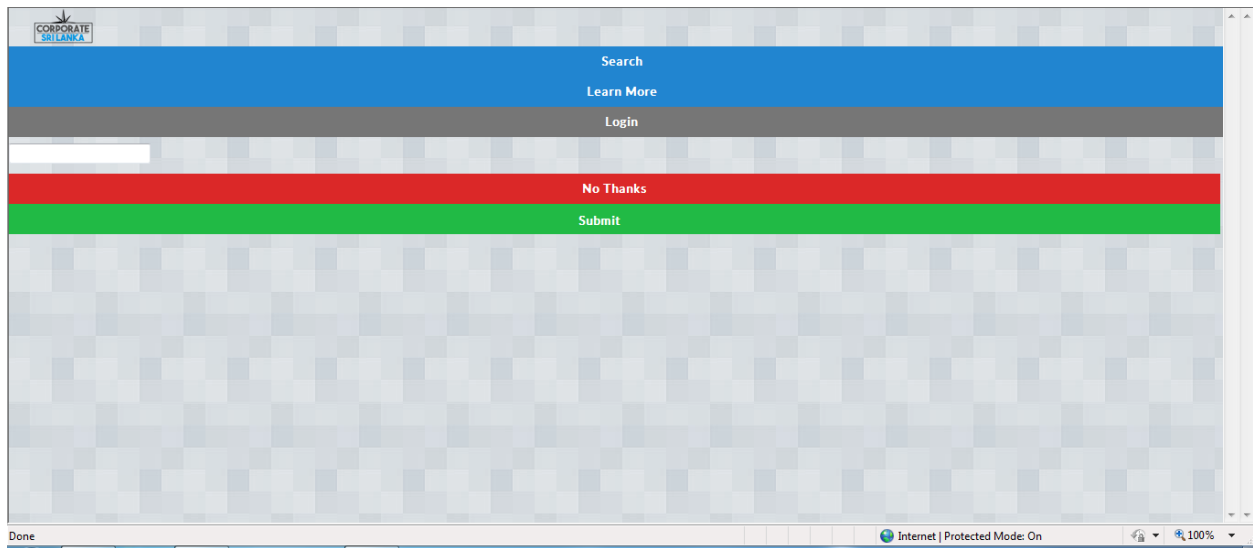
Article not displayed properly.

2. The images are not displayed in the detail view screen.

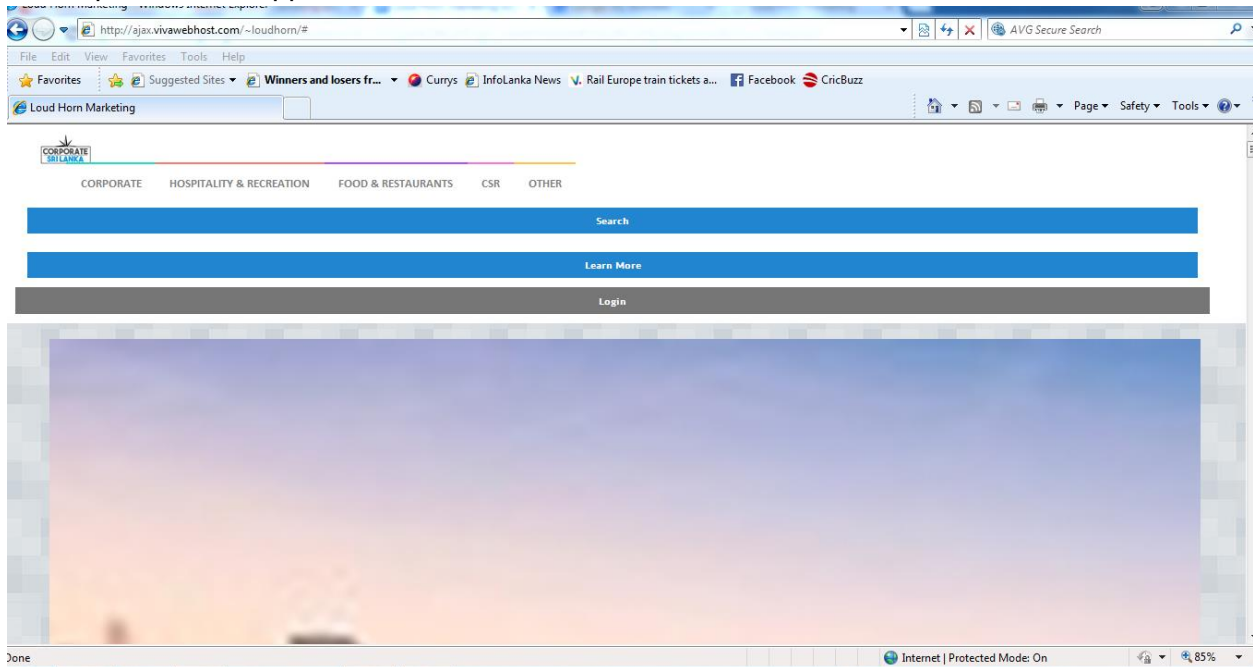


IE (version 8)

1. Home page appear as follow.



In compatible view appears as follow,



In the Edge it is not letting me to scrolldown after i select and close an article. Also Alignment issues also coming.

