







FLÜTTETRAVERSIERE


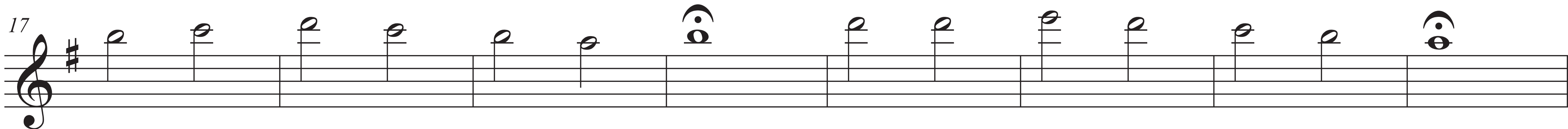
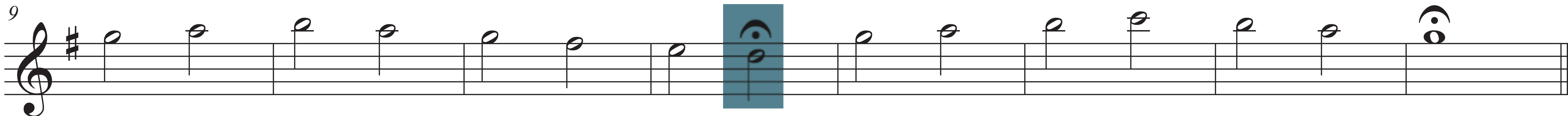





Undeclared Robert Schumann



SOL LA SOL LA SOL FA# MI RÉ SOL LA SI DO LA SOL
















































































































Ré


SOL

Ré

SOL



4^eème étape





















































Si

SOL





Click here to begin this step!

Si

Re'

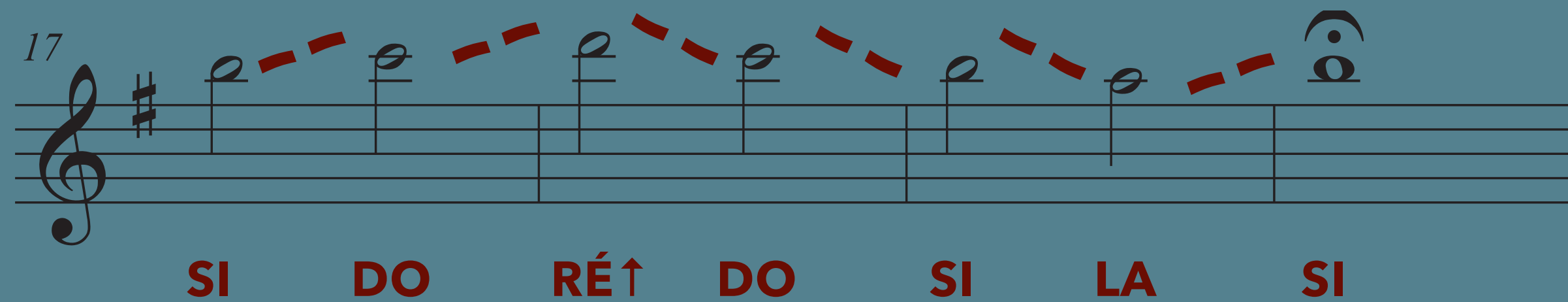
MAUVAISE RÉPONSE

4^{ème} étape

Si



Ré



[Clique ici pour recommencer au début de cette étape !](#)

4^{ème} étape

SOL LA SI LA SOL FA# MI Ré SOL LA SI DO SI LA Sol

SOL LA SI LA SOL FA# MI Ré SOL LA SI DO SI LA Sol

SI ? Do Sol

4^{ème} étape

The image displays a musical score for a flute exercise, divided into three staves. Each staff begins with a treble clef, a key signature of one sharp (F#), and a common time signature (C). The notes are connected by dashed red lines, indicating a continuous melodic line. Below each staff, the corresponding solfège syllables are written in dark red. Large yellow notes with cartoon faces are placed above or below the staves to highlight specific notes.

Staff 1: SOL LA SI LA SOL FA# MI **Ré** SOL LA SI DO SI LA **Sol**

Staff 2: SOL LA SI LA SOL FA# MI **Ré** SOL LA SI DO SI LA **Sol**

Staff 3: SI DO **RÉ↑** DO SI LA **Si**