

SUPERFAN

*INTERACTIVE
EXPERIENCE*



BRAINSTORM

come up with three different ideas of themes + interactive features



Idea 1: Decades of Fashion

Theme *A windows background with like four folders each named a different decade with interactivity when you click it a different style of clothing from that decade appears or maybe the best piece of a certain designer during those years.*

Interactive JS Feature #1

Text for the folders

Interactive JS Feature #2

Sounds



Idea 2: fast food

Theme

Ordering screen where you can customize your food

Interactive JS Feature #1

Song is played when interacting with a div

Interactive JS Feature #2

Divs slowly bounce from bigger and smaller when idle.



Idea 3: Cats

Theme

A Webpage featuring cute kitties that tell facts about themselves

Interactive JS Feature #1

*When you click on a picture of a cat it
meows*

Interactive JS Feature #2

Maybe the cats move?

EVALUATE

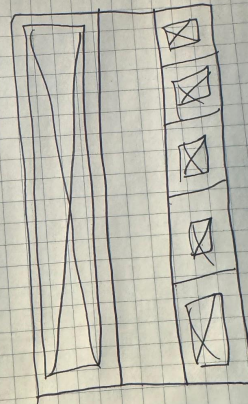
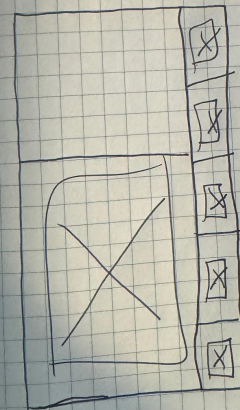
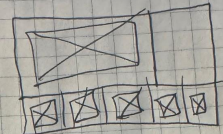
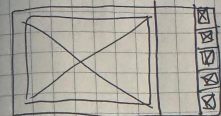
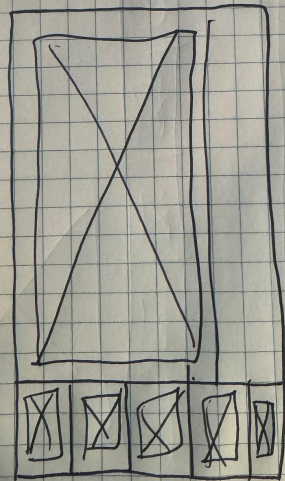
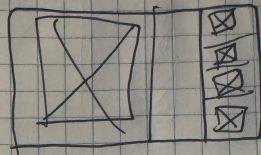
think about the good and bad for each idea then choose one

Pros/Cons of Each Idea:

	Pros	Cons
Idea 1:	Very interactive Probably resonates with many people A bit complex but simple at the same time	Might be hard to code
Idea 2:	Very funny and cool idea I already have something to reference and help me A lot of people would like it Many combinations	Already done before
Idea 3:	Very cute and funny Many people would be interested in it	Kind of repetitive Too simple

DESIGN

create three possible responsive designs for your chosen idea



MOCKUP

choose your final layout and create a digital mockup



BALENCIAGA



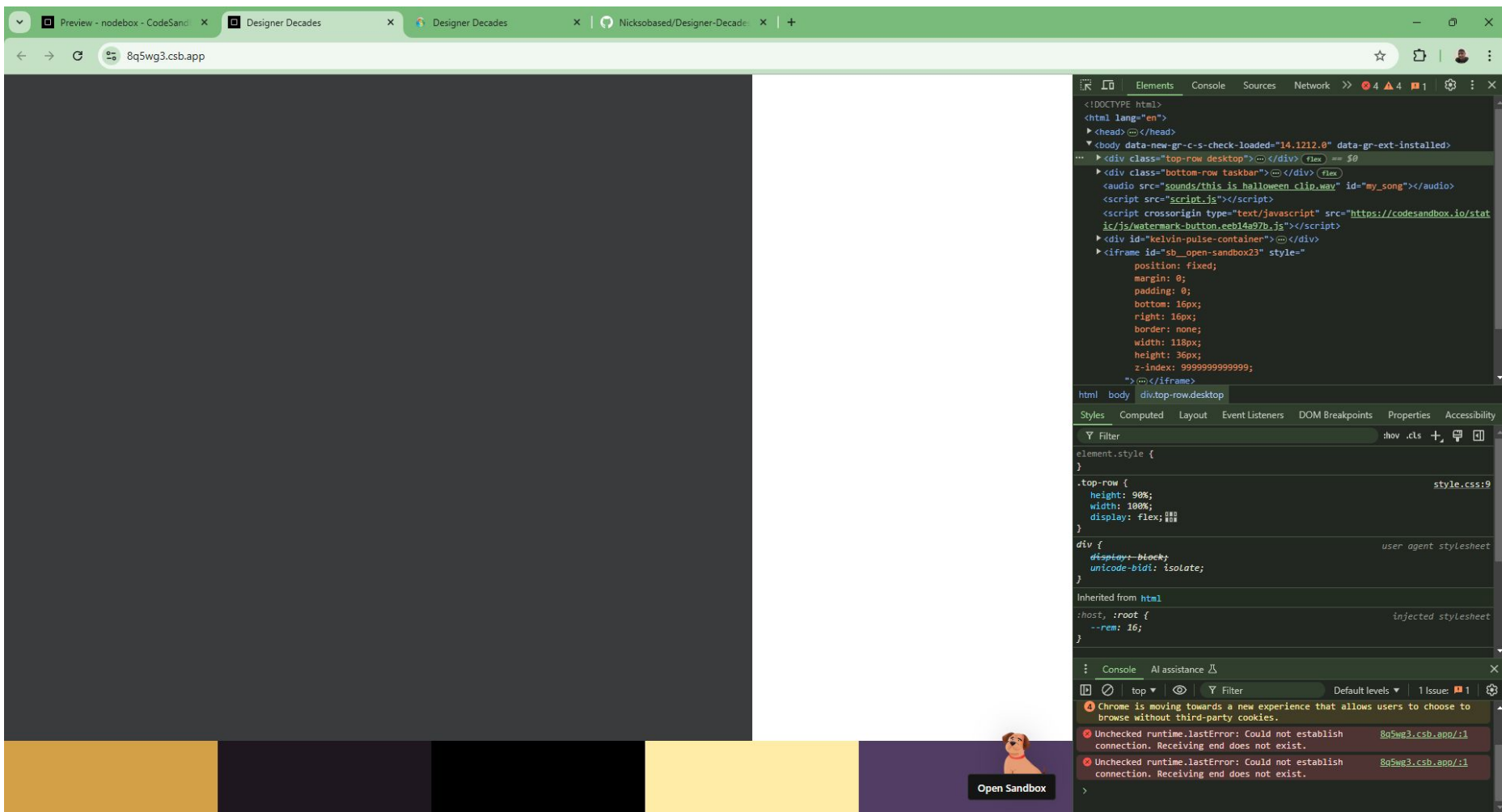
2000

wdawdandkuawdkuahdi
aduhwiudhaiudhwiudhaiu
dwhwaiudhaiudhawiuudh
awiudhiauhdiuawdhiauw
dhiauhdiauhdiuahdiuahd
iauhdiuahdaihdaiudhwiu
hdiauhdiaudhawiuudhayf
gwyuafgd78quged8u3g
wqi78lufrtg3W78UFRTG
2I89LURFG2I7UYTGRI78
LU2RG7832UR73R923Y



BUILD

create your desktop divs using html and css then make it responsive



Preview - nodebox - CodeSand x Designer Decades x Designer Decades x Nicksobased/Designer-Decade x +

8q5wg3.csb.app

Elements Console Sources Network Performance Memory Application Security Lighthouse Recorder Performance insights

```
<!DOCTYPE html>
<html lang="en">
  <head>
  </head>
  <body data-new-gr-c-s-check-loaded="14.1212.0" data-gr-ext-installed>
    <div class="top-row desktop">
    </div>
    <div class="bottom-row taskbar">
    </div>
    <audio src="sounds/this_is_halloween_clip.wav" id="my_song"></audio>
    <script src="script.js"></script>
    <script crossorigin type="text/javascript" src="https://codesandbox.io/static/js/watermark-button.eeb14a97b.js"></script>
    <div id="kelvin-pulse-container">
    </div>
    <iframe id="sb__open-sandbox23" style="
      position: fixed;
      margin: 0;
      padding: 0;
      bottom: 16px;
      right: 16px;
      border: none;
      width: 118px;
      height: 36px;
      z-index: 999999999999999;
    "></iframe>
  </body>
  <grammarly-desktop-integration data-grammarly-shadow-root="true">
  </grammarly-desktop-integration>
</html>
```

Styles Computed Layout Event Listeners

Filter :hov .cls + -

element.style {

media only screen and (max-width: 300px) {

.top-row {

display: block;

}

.top-row {

height: 90px;

width: 100px;

display: flex;

}

div {

display: block;

unicode-bidi: isolate;

}

Inherited from html

:host, :root {

--rem: 16px;

}

margin

border

padding

251x850.500

html body div.top-row.desktop

Console AI assistance

top Filter

Failed to load resource: the server responded with a status of 404 ()

codesandbox.io/api/v1/s/8q5wg3/phishing:1

Unchecked runtime.lastError: Could not establish connection. Receiving end does not exist.

Chrome is moving towards a new experience that allows users to choose to browse without third-party cookies.

Open Sandbox

CONTENT

insert all images and text into your site

Preview - nodebox - CodeSand...Designer Decades

codesandbox.io/p/sandbox/focused-glitter-myvqgj

CodeSandbox was updated!Feedback

Sandbox nicolas_najarro / Drafts / Designer Decades

VS CodeShareFork

EXPLORER

SANDBOX INFO

NODEBOX

images

sounds

index.html

package.json

sandbox.config.json

script.js

style.css

DEPENDENCIES

Search...

OUTLINE

CodeSandbox - Sandbox (Web)

index.html

Preview

index.html > html > body

2 <html lang="en">

8 <body>

22 <div id="mainCon

80 </body>

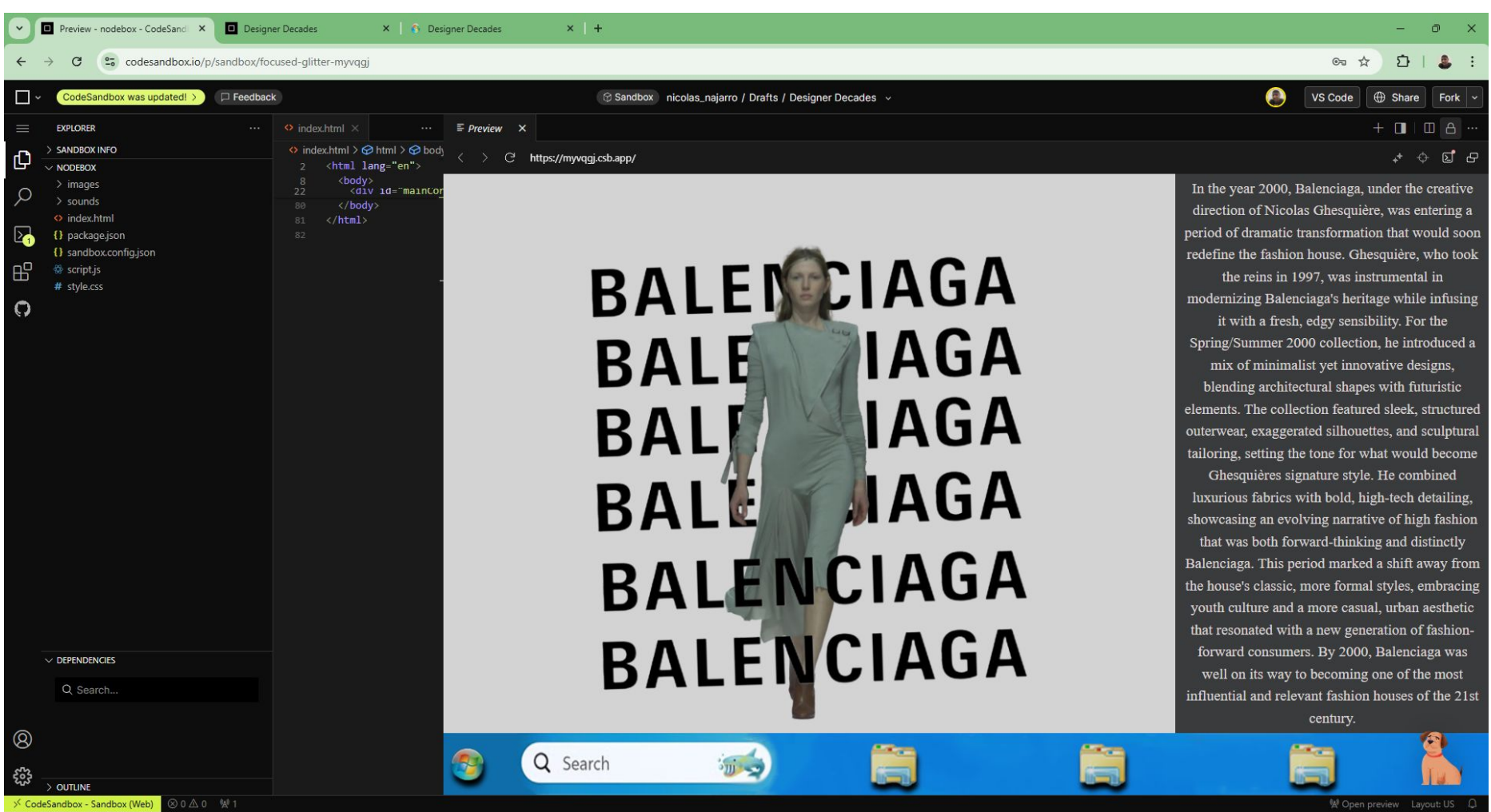
81 </html>

82

https://myvqgj.csb.app/

Search

Open previewLayout: US



index.html

```
<html lang="en">
  <body>
    <div id="main">
  </body>
</html>
```

https://myvqgj.csb.app/

BALENCIAGA
BALENCIAGA
BALENCIAGA
BALENCIAGA
BALENCIAGA
BALENCIAGA
BALENCIAGA

In the year 2000, Balenciaga, under the creative direction of Nicolas Ghesquière, was entering a period of dramatic transformation that would soon redefine the fashion house. Ghesquière, who took the reins in 1997, was instrumental in modernizing Balenciaga's heritage while infusing it with a fresh, edgy sensibility. For the Spring/Summer 2000 collection, he introduced a mix of minimalist yet innovative designs, blending architectural shapes with futuristic elements. The collection featured sleek, structured outerwear, exaggerated silhouettes, and sculptural tailoring, setting the tone for what would become Ghesquière's signature style. He combined luxurious fabrics with bold, high-tech detailing, showcasing an evolving narrative of high fashion that was both forward-thinking and distinctly Balenciaga. This period marked a shift away from the house's classic, more formal styles, embracing youth culture and a more casual, urban aesthetic that resonated with a new generation of fashion-forward consumers. By 2000, Balenciaga was well on its way to becoming one of the most influential and relevant fashion houses of the 21st century.

Search

JAVASCRIPT

add behavior to your page by inserting two pieces of javascript



ENHANCE UX

add in effects when the user hovers and clicks to make the page intuitive and fun



TEST + ITERATE

get feedback from users then make revisions to your user interface

