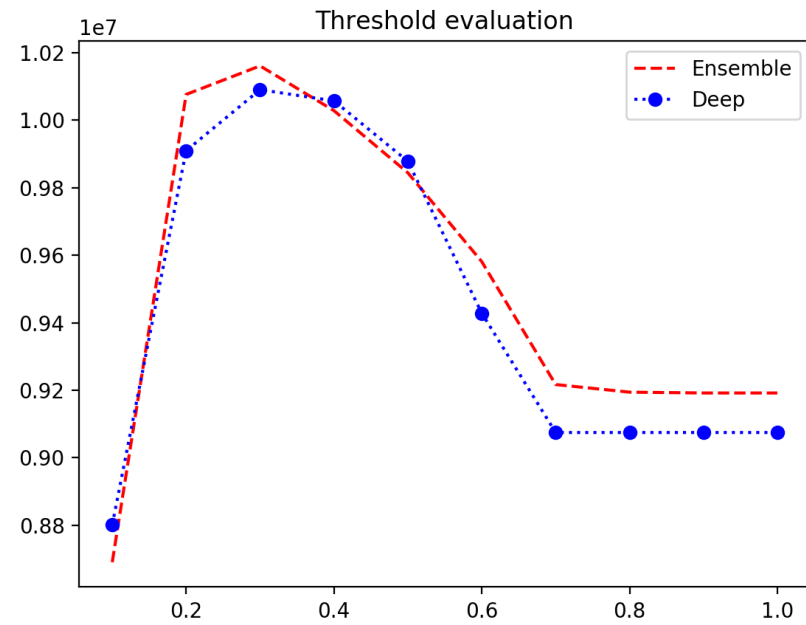


Rapport_Ensemble_Deep

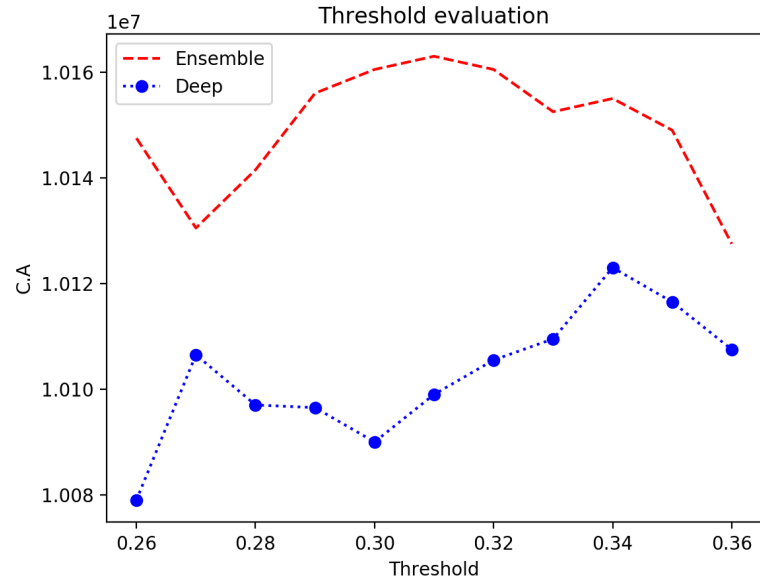
Resultat Ensemble		
Seuil Optimal	Precision	Resultat
0.31	0.93	10163000

Resultat Deepnet		
Seuil Optimal	Precision	resultat
0.34	0.93	10123000

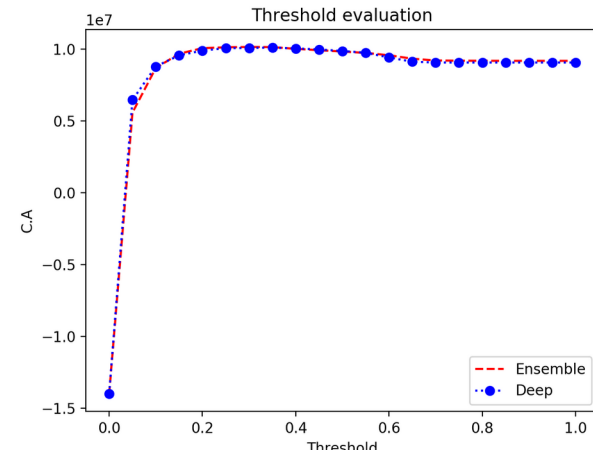
Seuil 0-1
Frac 0,1 →



Seuil 0,26 – 0,36 Frac 0,01 ||



Seuil 0-1
Frac 0,05 →



Rapport_Ensemble_Deep

Matrice avec seuil optimal 0,3

Matrice ensemble

TP	FN	TN	FP
759.0	1177.0	27135.0	929.0
cout TP	cout FN	cout TN	cout FP
0.0	-2942500.0	13567500.0	-464500.0

Matrice Deepnet

TP	FN	TN	FP
808.0	1167.0	27020.0	1005.0
cout TP	cout FN	cout TN	cout FP
0.0	-2917500.0	13510000.0	-502500.0

Positif Negatif evaluation

