

Executive Dashboard

Market

Alle

Category

Alle


Order Date

Alle

Sales

\$12,15 Mio.

Sales YoY
▲ 51,6%



Profit

\$1,41 Mio.

Profit YoY
▲ 52,1%



Profit Margin %

11,62 %

Profit Margin YoY
▲ 0,3%



AOV

\$481,98


AOV YoY
▼ -0,6%



Orders

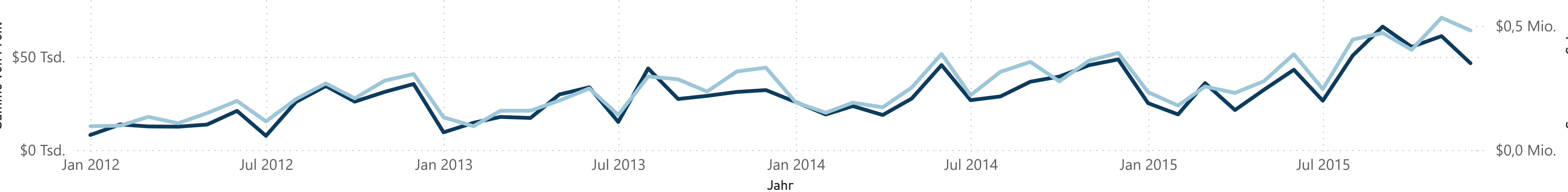
171,643 Tsd.

Orders YoY
▲ 51,5%

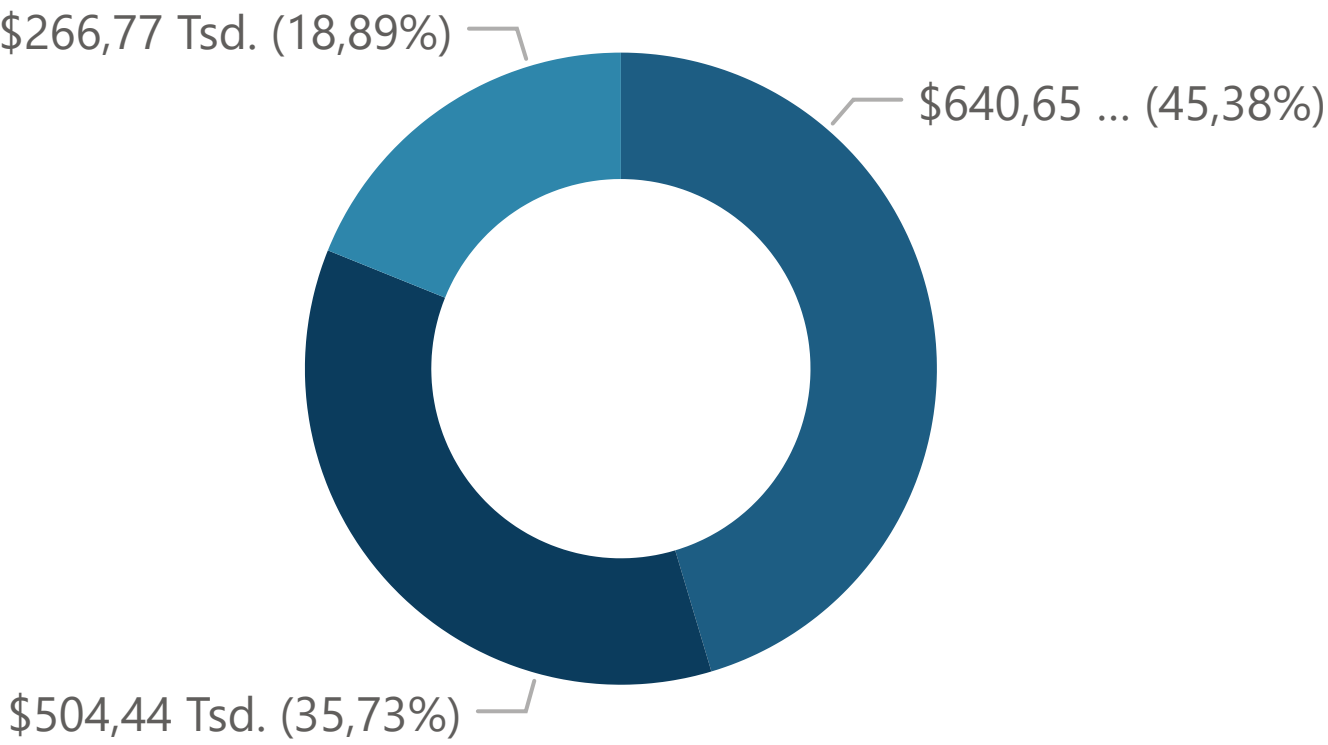


Sales and Profit over time

● Summe von Profit ● Summe von Sales



Category Profit



Category

- Technology
- Office Supplies
- Furniture

Market Profit over time

Market ● Africa ● Asia Pacific ● Europe ● LATAM ● USCA

