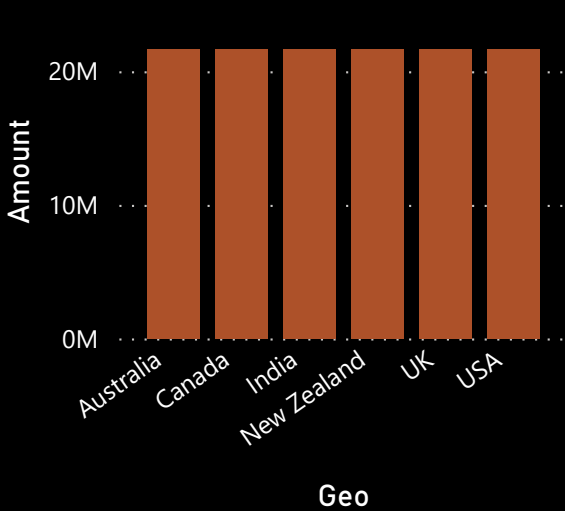


Sales Performance Dashboard

Amount by Geo










Amount by Team



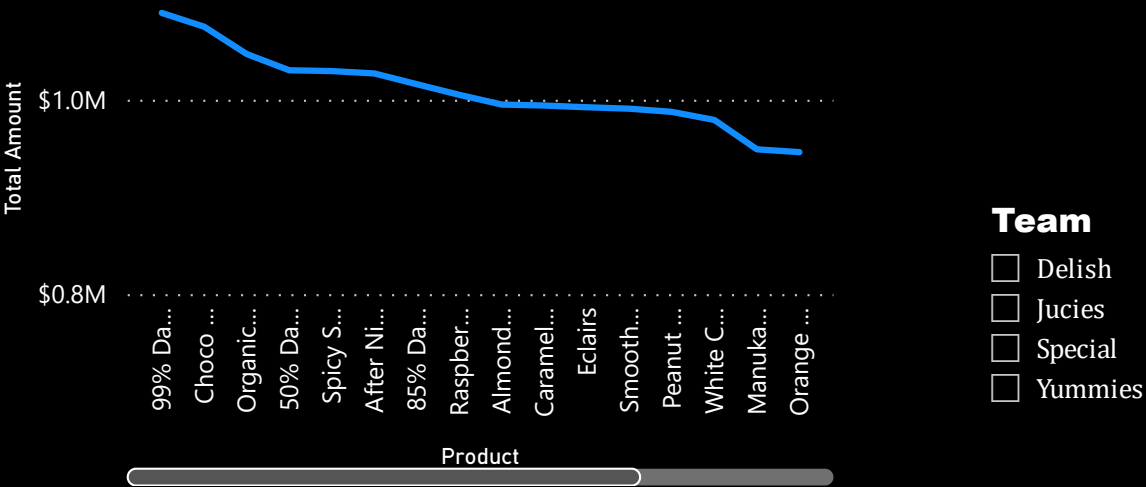
Sales person
Andria Kimpton
Barr Faughny
Beverie Moffet
Brien Boise
Camilla Castle
Ches Bonnell
Curtice Advani
Dennison Crosswaite
Dotty Strutley
Gigi Bohling
Gunar Cockshoot
Husein Augar



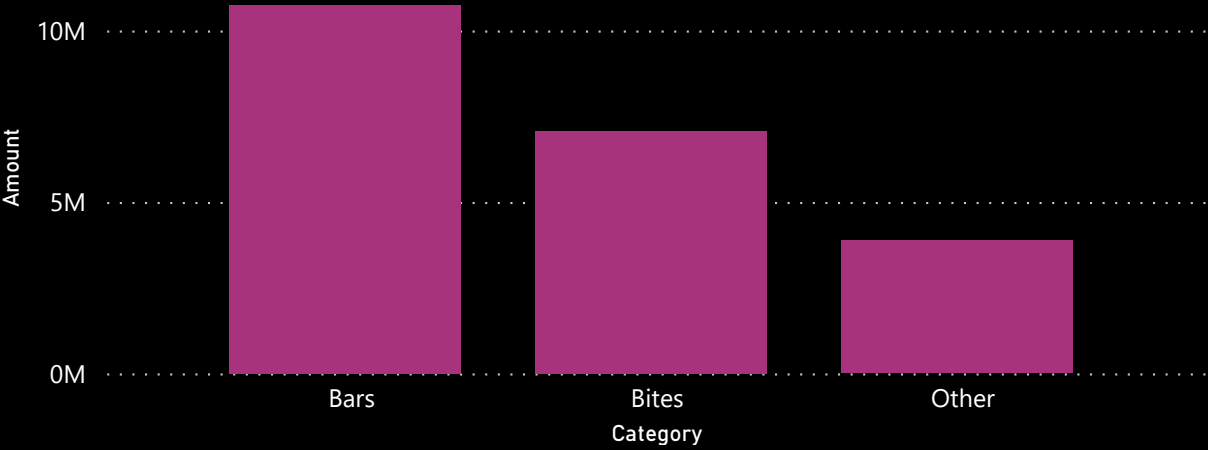
Sales Performance Dashboard

Sales Person	Picture	Total Amount	Total Boxes	Amount per boxes
Husein Augar		\$7,79,044	47894	\$16.27
Marney O'Brien		\$7,97,629	48556	\$16.43
Curtice Advani		\$7,79,422	49372	\$15.79
Kaine Padly		\$8,28,058	49781	\$16.63
Jan Morforth		\$7,80,038	49846	\$15.65
Camilla Castle		\$7,98,868	50022	\$15.97
Van Tuxwell		\$8,63,079	50650	\$17.04

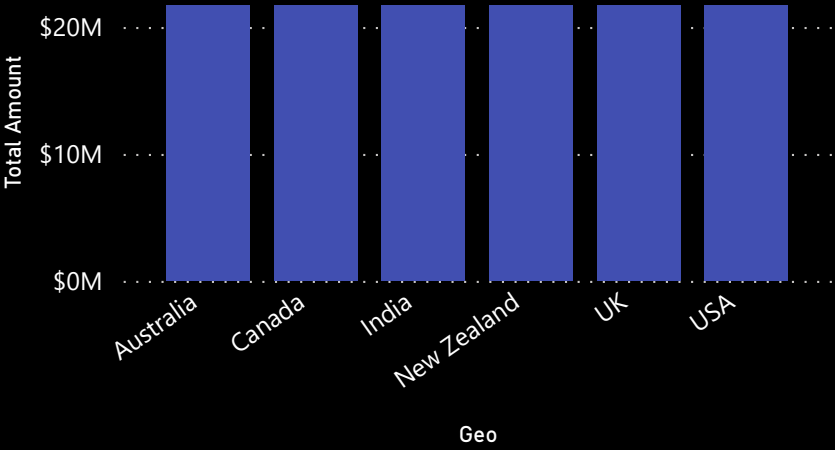
Total Amount by Product



Category Performance

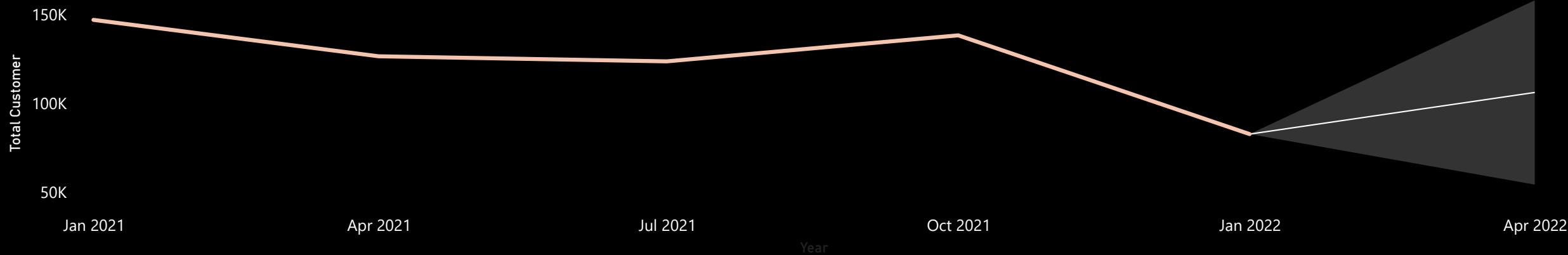


Geographical Performance



Sales Forecasting

Total Customer by Year and Quarter



Total Amount by Year and Quarter

