


HR Analytics



Build visuals with your data

Select or drag fields from the Data pane onto the report canvas.



HR Analytics Dashboard

Education

Associates Degree

Bachelor's Degree

Doctoral Degree

High School

Master's Degree

Attrition

31

Total Employees

170

Attrition Rate

18.24%

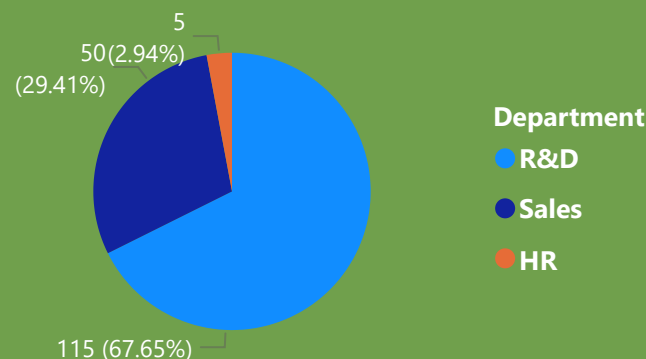
Active Employees

139

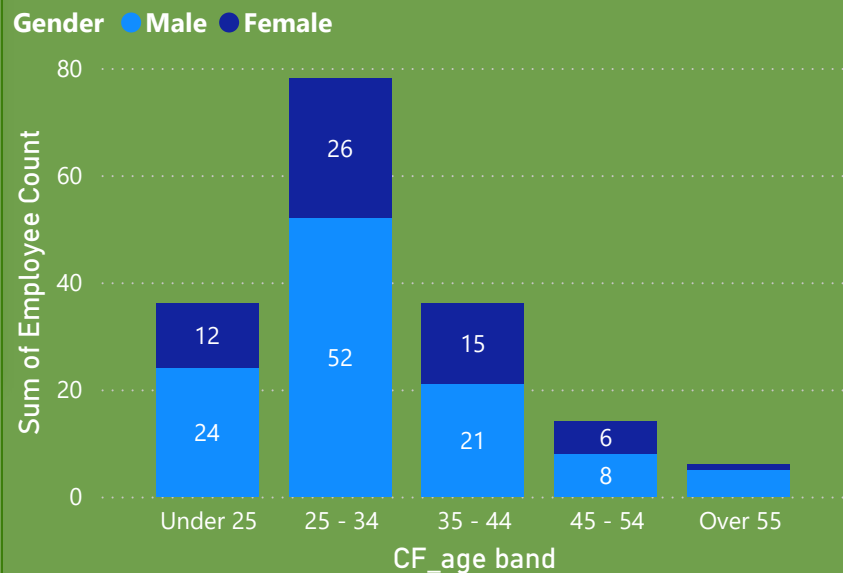
Average Age

32

Department By Attrition



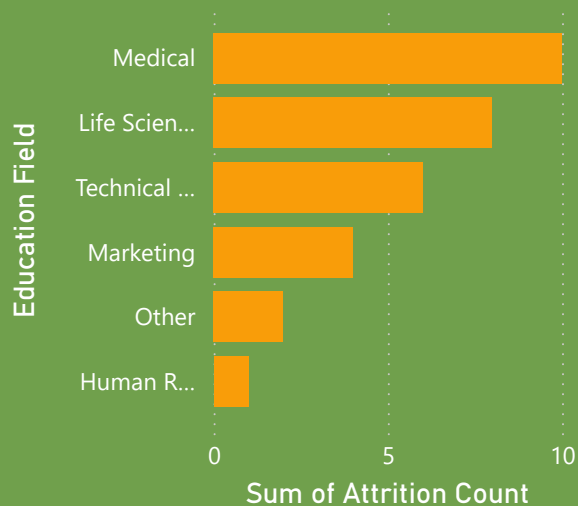
No of Employees By Age Group



Job Satisfaction Rating

Job Role	1	2	3	4	Total
Research Scientist	8	4	9	16	37
Laboratory Technician	7	4	9	15	35
Sales Executive	4	4	8	11	27
Sales Representative	6	6	6	2	20
Healthcare Representative	3	1	6	5	15
Manufacturing Director	2	3	7	3	15
Manager	2		6	1	9
Research Director		3	2	2	7
Human Resources		1	3	1	5
Total	32	26	56	56	170

Education Field wise Attrition

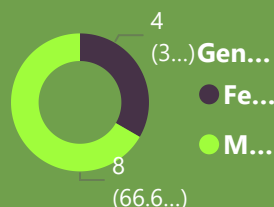


Attrition Rate by gender For Different Age Groups

Under 25



25-34



35-44



45-54



Above 55

