

Credit Card Transaction

Revenue

56.5M

Total Interest

8.0M

Amount

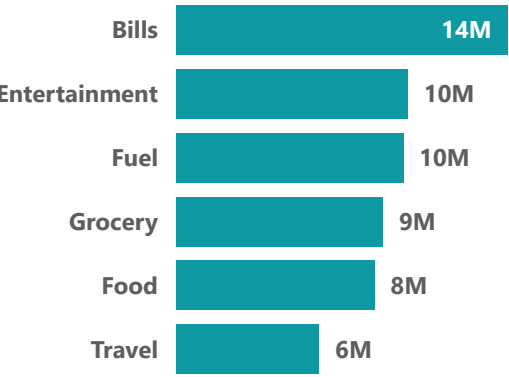
45.5M

Count

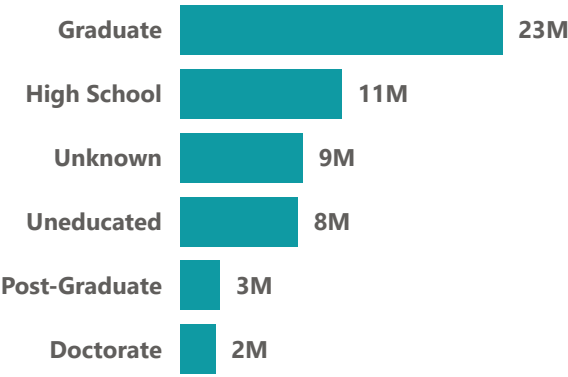
667.2K

Card_Category	Sum of Revenue	Sum of Total_Trans_Amt	Sum of Interest_Earned
Blue	47188612	37840749	6614173
Gold	2533682	2091362	384755
Platinum	1135608	953314	161629
Silver	5659109	4647596	821923
Total	56517011	45533021	7982480

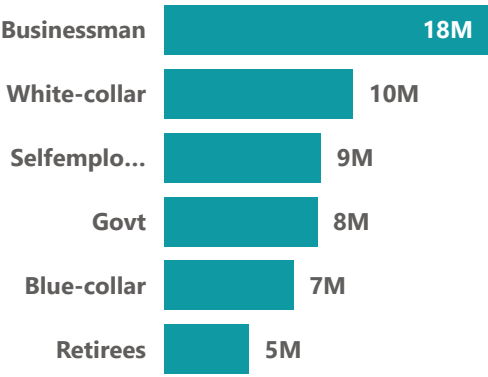
Revenue by Exp_Type



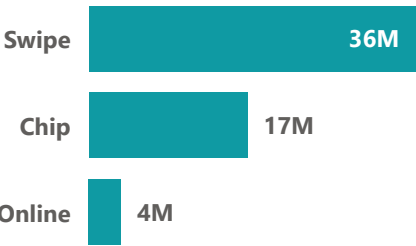
Revenue by Edu. Level



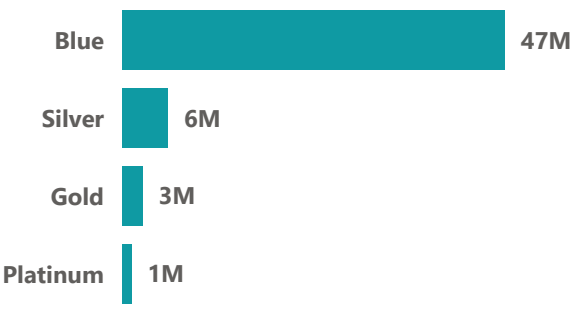
Revenue by Job_Type



Revenue by Use_Chip_Type



Revenue by Card_Type



Card_Category

Gold

Silver

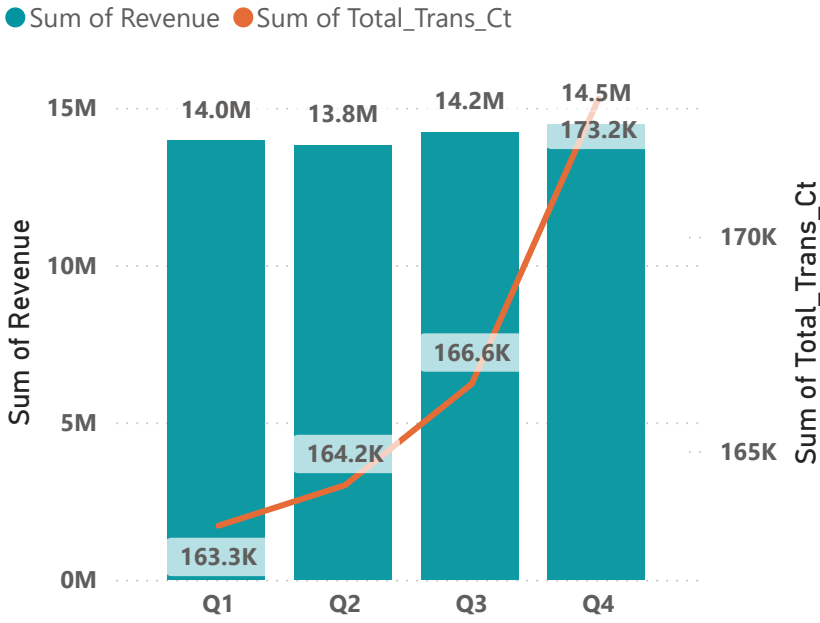
Blue

Platinum

Week_Start_Date

All

QTR Revenue and total trans count



Credit Card Customer Report

Revenue

56.5M

Total Interest

8.0M

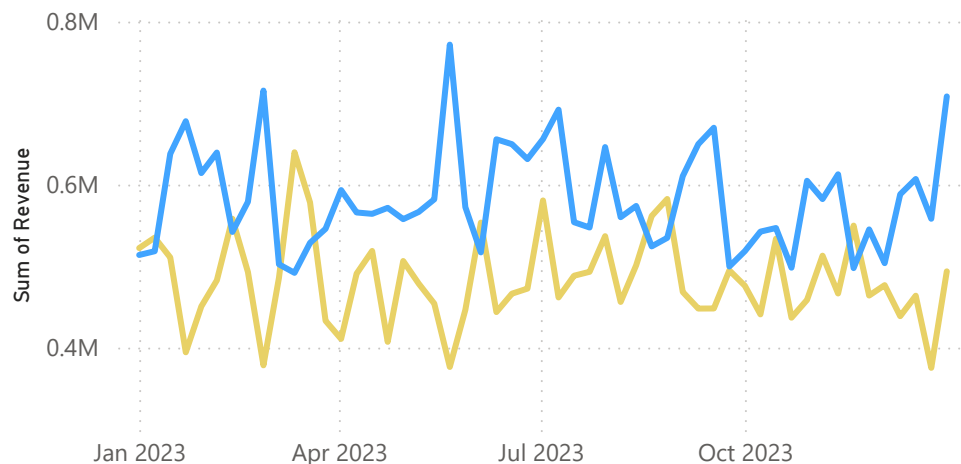
Amount

587.6M

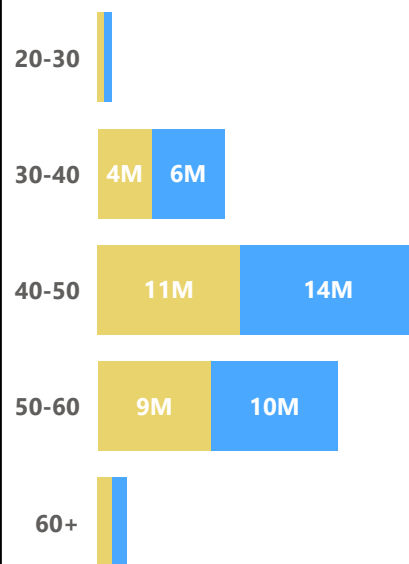
Count

3.2

Revenue by Week



Revenue by Age Group



Card_Category

Gold

Silver

Blue

Platinum

Week_Start_Date

All

M

31M

F

26M

Q4

Q3

Q2

Q1

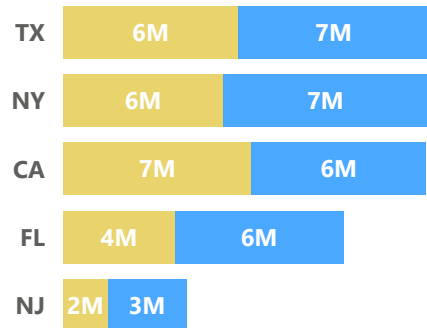
Swipe

Online

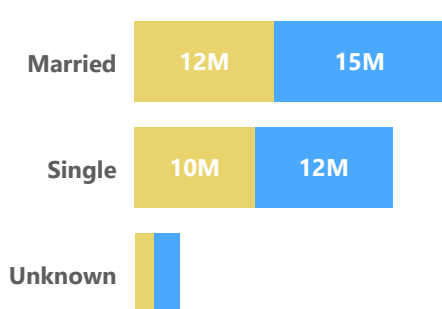
Chip

Customer_Job	Sum of Revenue	Sum of Income	Sum of Interest_Earned
Blue-collar	7040606	73516911	967751
Businessman	17697472	190350431	2584604
Govt	8335534	90834727	1182231
Retirees	4617448	49619308	641692
Selfemployed	8542826	77659931	1141510
White-collar	10283124	105618475	1464691
Total	56517011	587599783	7982480

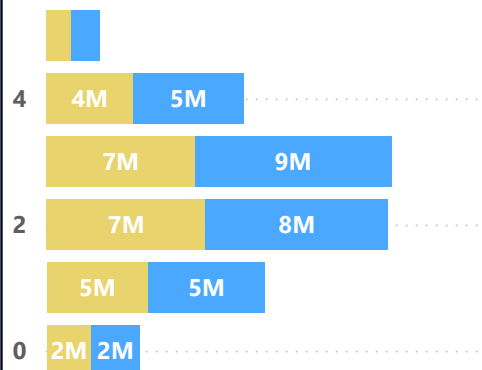
Top 5 State



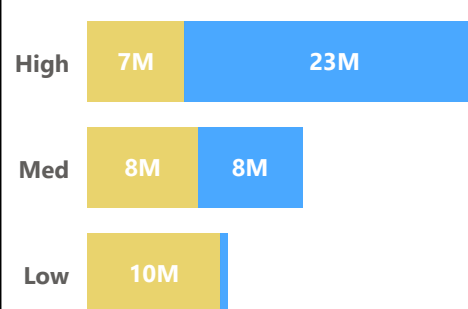
Revenue By Marital Status



Revenue by Dependent Type



Revenue by Income Grpoup



Revenue by Exp_Type

