



# Crypto Analysis Suite

Análisis profesional del mercado de criptomonedas • 1000 criptomonedas

Total: 1000

Cargando: No





















Filtrados: 1000

- Resumen
- Heatmap
- Heatmap Clásico
- Sectores
- Estadísticas
- Análisis IA
- Simulador
- Reportes

☐ Excluir stablecoins

1000 criptomonedas mostradas

 Descargar CSV (1000 filas)

SELECT	# ▲	NAME	PRICE	1H %	24H %	7D %	MARKET CAP	VOLUME (24H)	7D TREND
<input type="checkbox"/>	2	 <b>ETH</b> Ethereum 2588,76 -0.11% 2.77% 6.27% \$312.59B \$9.64B 							
<input type="checkbox"/>	3	 <b>USDT</b> Tether 1,00 -0.01% -0.01% -0.01% \$158.64B \$32.62B 							
<input type="checkbox"/>	4	 <b>XRP</b> XRP 0,2,28 -0.03% 2.66% 3.86% \$134.39B \$2.10B 							
<input type="checkbox"/>	5	 <b>BNB</b> BNB 663,64 0.06% 1.20% 2.27% \$96.81B \$417.75M 							
<input type="checkbox"/>	6	 <b>SOL</b> Solana 152,80 -0.05% 3.54% 0.66% \$81.75B \$2.92B 							
<input type="checkbox"/>	7	 <b>USDC</b> USDC 0,999859 -0.00% -0.00% 0.00% \$62.22B \$4.19B 							
<input type="checkbox"/>	8	 <b>TRX</b> TRON 0,286305 0.12% 1.00% 3.87% \$27.14B \$294.24M 							
<input type="checkbox"/>	9	 <b>DOGE</b> Dogecoin 0,172842 0.20% 5.11% 4.98% \$25.91B \$1.23B 							
<input type="checkbox"/>	10	 <b>STETH</b> Lido Staked Ether \$2587,22 0.02% 2.69% 6.24% \$23.54B \$7.36M 							
<input type="checkbox"/>	13	 <b>HYPE</b> Hyperliquid \$39,95 0.50% 2.31% 3.72% \$13.33B \$152.76M 							

## Análisis con IA

 Analizar Mercado