

Global Air Pollution(1990-2020):PM2.5,CO2 &Greenhouse Gas Trends

11.41M

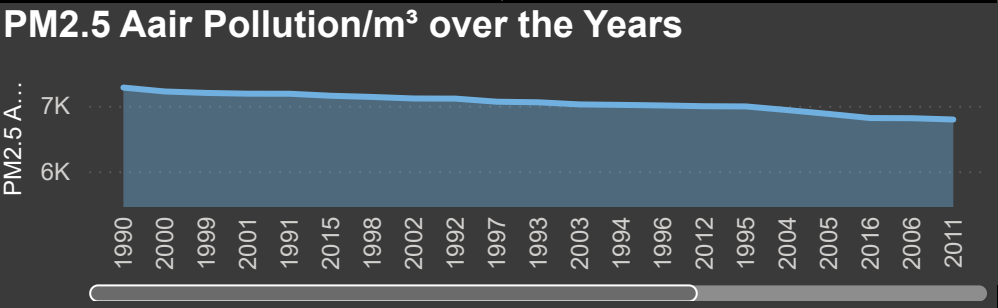
Sum of GreenHouse Emissions (Mt)

7.92M

Sum of CO2 Emissions (Mt)

212.81K

Sum of PM2.5 air pollutiong/m³)



Year

☐ 1990

☐ 1991

☐ 1992

☐ 1993

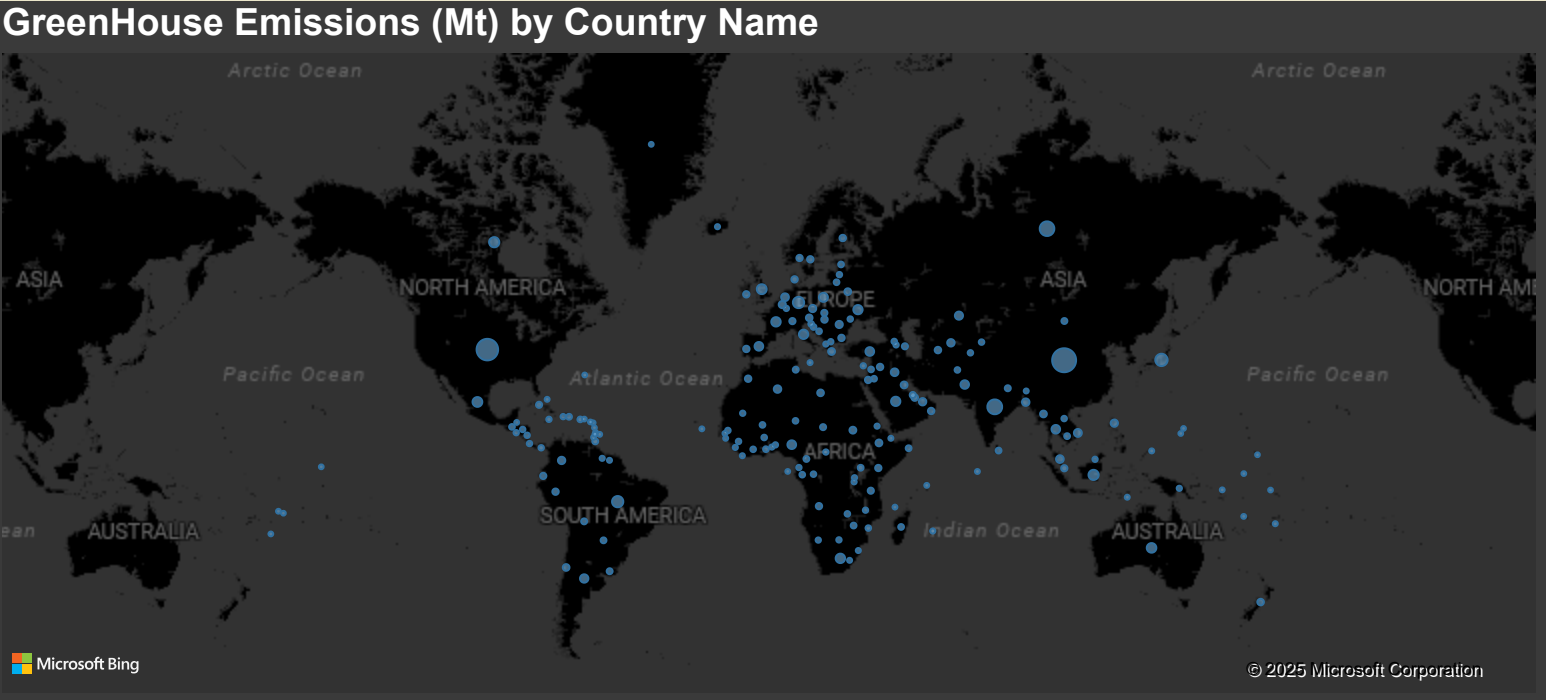
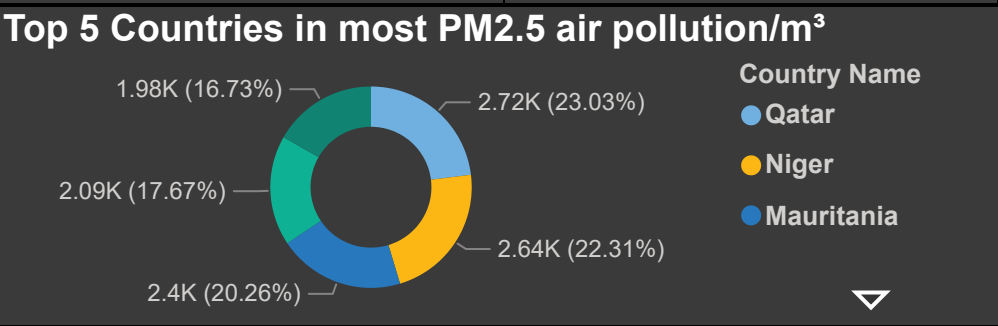
Country Name

☐ Afghanistan

☐ Africa Eastern and Southern

☐ Africa Western and Central

☐ Albania



Country Name	Sum of CO2 Emissions (Mt)	Sum of PM2.5 air pollutiong/m³)	Sum of GreenHouse Emission
Afghanistan	128.79	1,970.58	5
Africa Eastern and Southern	15,738.34	824.99	35,0
Africa Western and Central	5,037.57	1,750.18	20,9
Albania	122.46	653.98	2
Algeria	3,514.92	785.55	5,5
Total	79,17,183.06	2,12,812.34	1,14,07,5

