

Credid Card Transaction Report

Revenue

55M

Total interest

7.8M

Amount

45M

Count

656K

Card Category	Sum of Revenue	Sum of Interest Earned	Sum of Total Trans Amt
Platinum	11,35,608.05	1,61,629.05	953314
Gold	24,54,072.16	3,73,784.16	2024078
Silver	55,86,332.28	8,12,081.28	4586746
Blue	4,61,39,397.74	64,95,887.74	36957875
Total	5,53,15,410.23	78,43,382.23	44522013

Q2

Q3

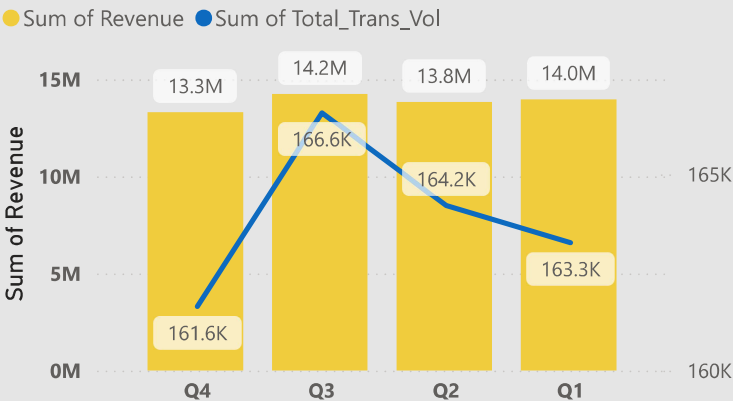
Q1

Q4

Week_Start_Date

All

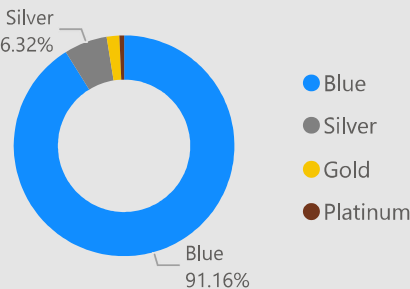
QTR revenue and total transaction count



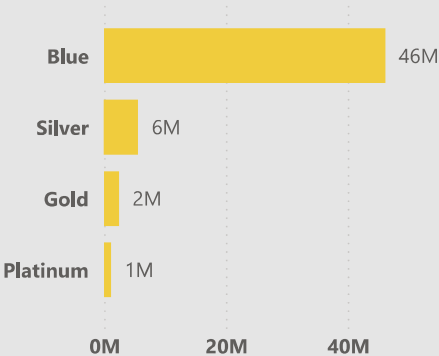
F

M

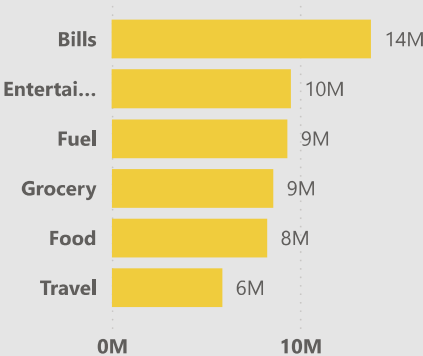
Total Cards Count



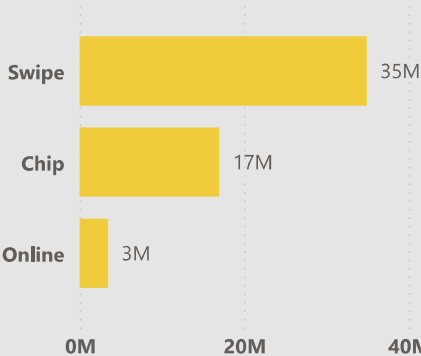
Sum of Revenue by Card Category



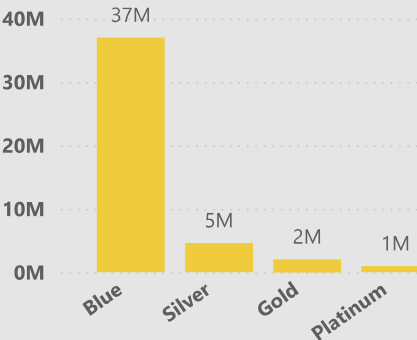
Sum of Revenue by Expenditure Type



Sum of Revenue by Use Chip



Total Transaction by card category



Credid Card Customer Report

Revenue

55M

Total interest

7.8M

Income

576M

CSS

3

Q2

Q3

Q1

Q4

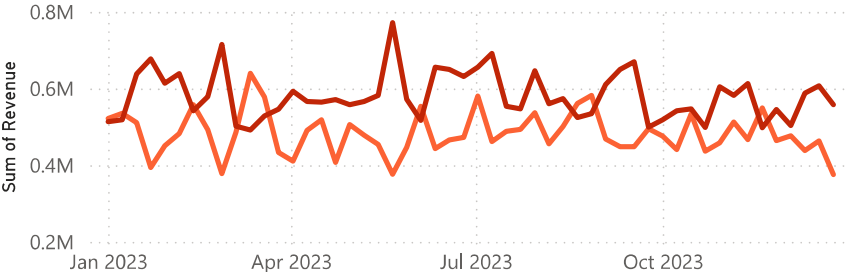
Week_Start_Date

All



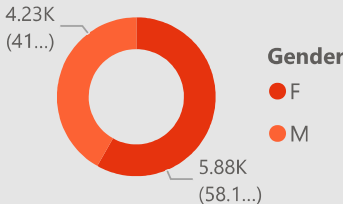
Revenue by Week

Gender ● F ● M



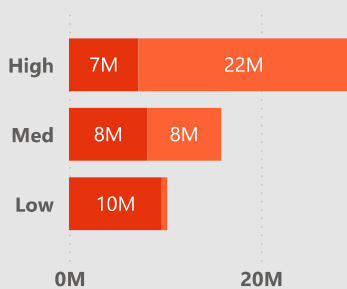
Customer Job	Sum of Revenue	Sum of Income	Sum of Interest Earned
Retirees	45,35,184.24	48675030	6,30,359.24
Blue-collar	69,04,278.57	72262158	9,52,800.57
Selfemployed	82,61,757.81	75313288	11,19,741.81
Govt	81,11,701.37	88773989	11,60,016.37
White-collar	1,01,14,655.93	103930055	14,41,073.93
Businessman	1,73,87,832.31	186959919	25,39,390.31
Total	5,53,15,410.23	575914439	78,43,382.23

Count of House Owner by Gender



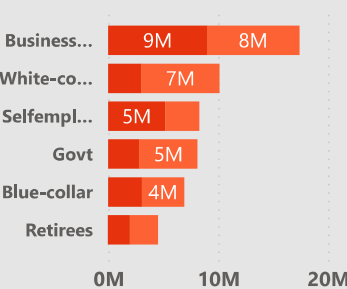
Sum of Revenue by Card Category

Gender ● F ● M



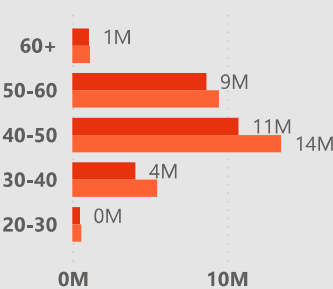
Sum of Revenue by Customer_Job and Gender

Gender ● F ● M



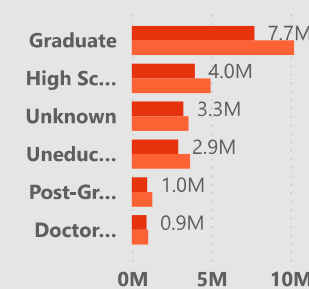
Sum of Revenue by Expenditure Type

Gender ● F ● M



Sum of Revenue by Education level

Gender ● F ● M



Sum of Revenue by Expenditure Type

Gender ● F ● M

