



OLA



Overall



Vehicle Type



Revenue



Cancellation



Ratings

Date

01-07-2024



30-07-2024



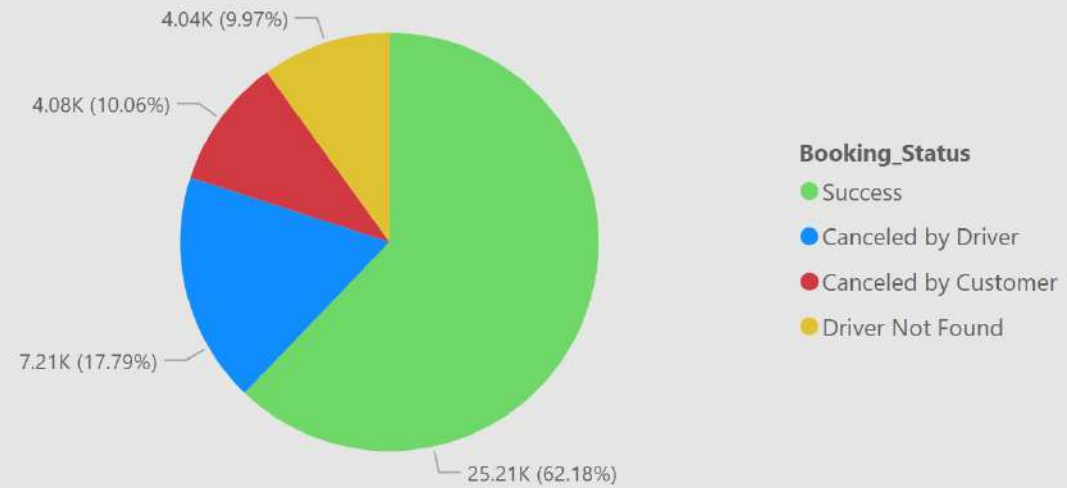
Booking ID

40.54K

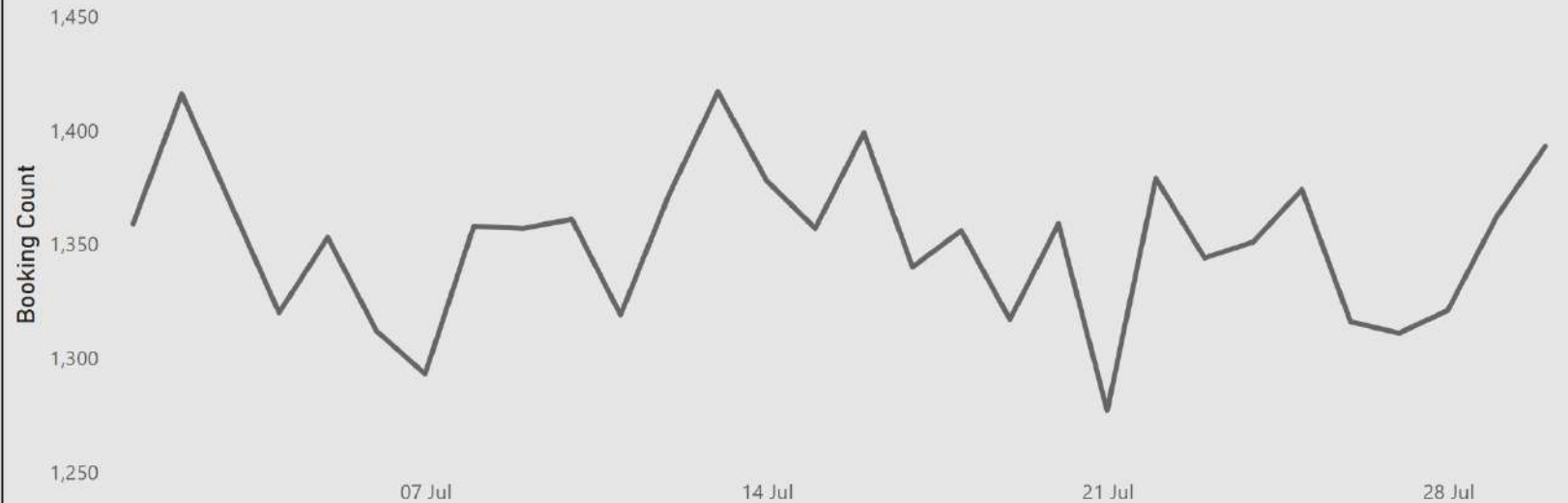
Avg Customer Rating

3.99

Booking Status



Ride Volume Overtime



Overall

Vehicle Type

Revenue

Cancellation

Ratings





Overall



Vehicle Type



Revenue



Cancellation



Ratings

01-07-2024



30-07-2024



Vehicle Type	Total Booking Value	Success Booking Value	Avg. Distance Travelled	Total Distance Travelled
 Prime Sedan	3.28M	2.05M	15.66	91.00K
 Prime SUV	3.17M	1.95M	15.30	89.69K
 Prime Plus	3.11M	1.91M	15.22	86.44K
 Mini	3.08M	1.91M	15.50	87.42K
 Auto	3.13M	1.97M	6.21	35.92K
 Bike	3.20M	2.00M	15.77	93.32K
 E-Bike	3.21M	1.97M	15.74	92.58K



Overall

Vehicle Type

Revenue

Cancellation

Ratings





OLA



Overall



Vehicle Type



Revenue

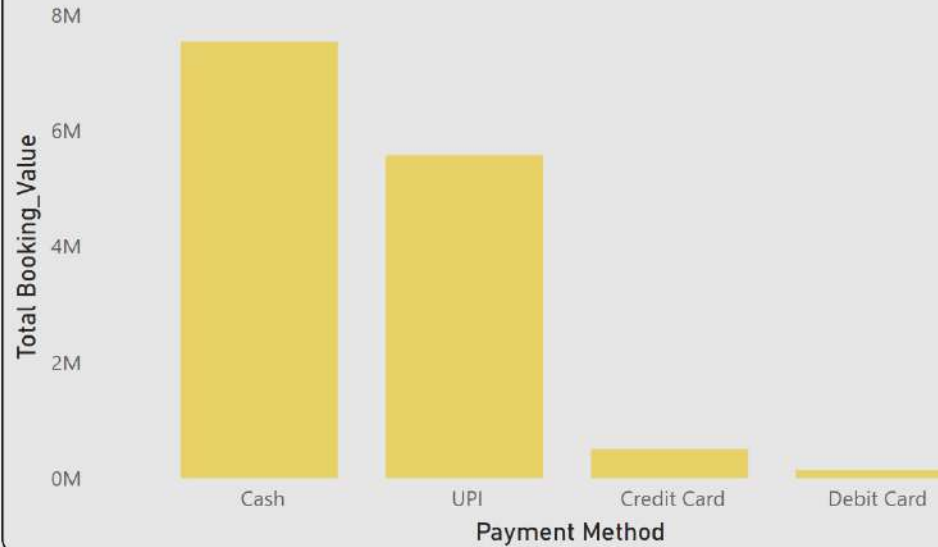


Cancellation



Ratings

Revenue By Payment Method



Date

01-07-2024



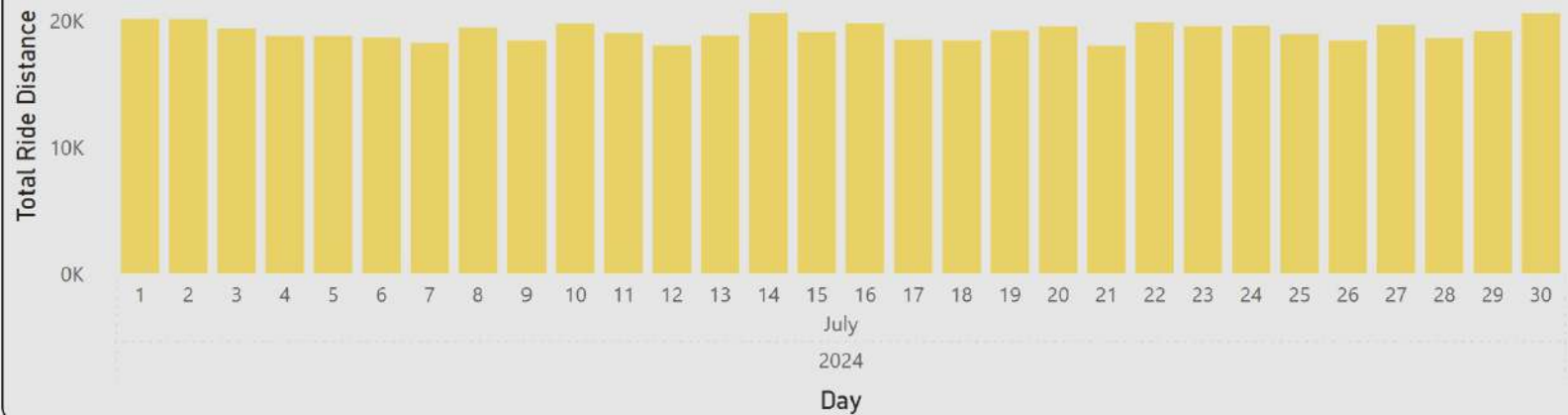
30-07-2024



Top 5 Customer

Customer ID	Sum Of Booking_Value
CID159493	3748
CID219102	3783
CID688426	3760
CID792698	4457
CID836942	3757
Total	19505

Ride Distance Per Day



Overall

Vehicle Type

Revenue ^x

Cancellation

Ratings





Overall



Vehicle Type



Revenue



Cancellation



Ratings

Date

01-07-2024

30-07-2024

Total Bookings

40.54K

Success Bookings

25.21K

Total Cancelled Bookings

11.29K

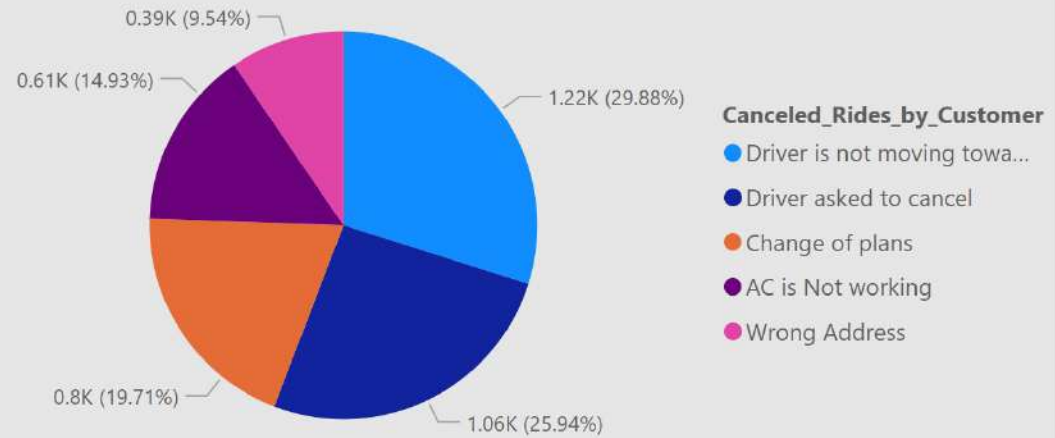
Success rate in %

62.19

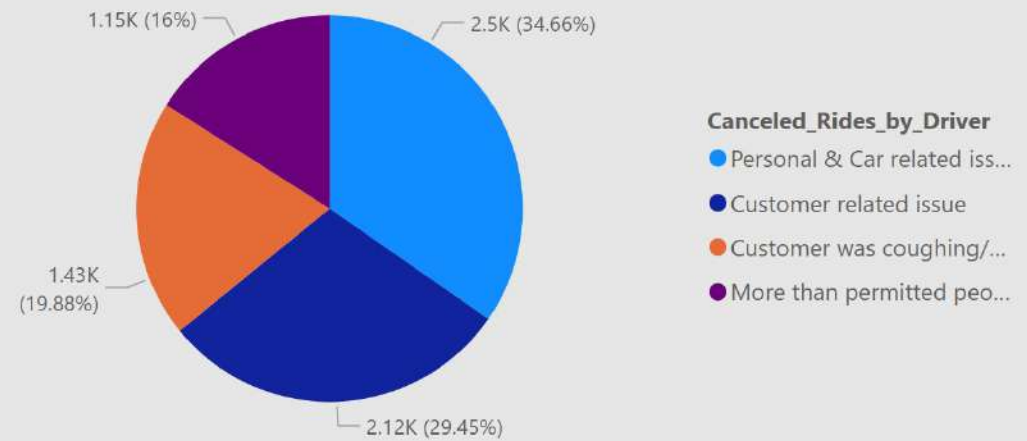
Cancellation rate in %

27.85

Canceled Rides By Customer



Canceled Rides By Driver



Overall

Vehicle Type

Revenue

Cancellation

Ratings





OLA



Overall



Vehicle Type



Revenue



Cancellation



Ratings

Prime Sedan	Prime SUV	Prime Plus	Mini	Auto	Bike	E-Bike
3.99	3.99	4.00	4.01	4.00	3.98	3.99

Prime Sedan	Prime SUV	Prime Plus	Mini	Auto	Bike	E-Bike
4.00	4.00	4.01	3.99	3.99	3.98	4.02



Overall

Vehicle Type

Revenue

Cancellation

Ratings

