



# HOSPITAL EMERGENCY ROOM DASHBOARD

MONTHLY VIEW

Feb 2023

Year

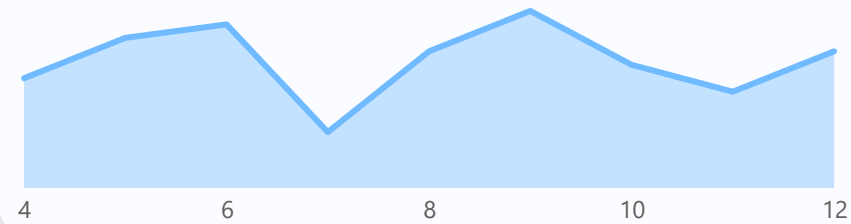
2023

Month Name

Feb

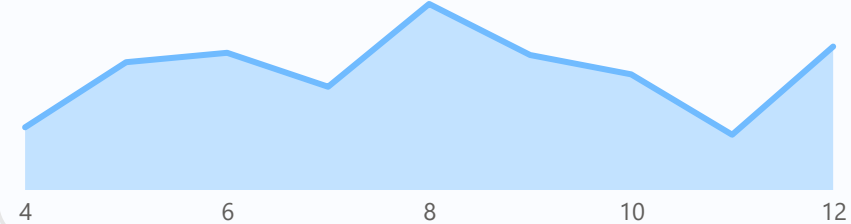
No. of Patients

129



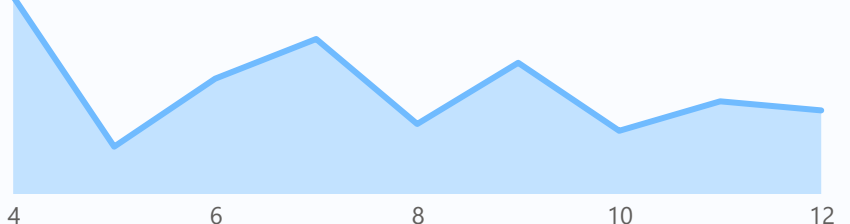
Avg Wait Time

33.8 Min



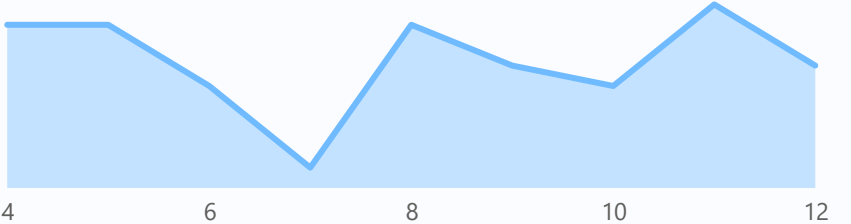
Patient Satisfaction Score

4.90



No. of Patients Referred

56



Monthly View

Consolidated View

Patient Details

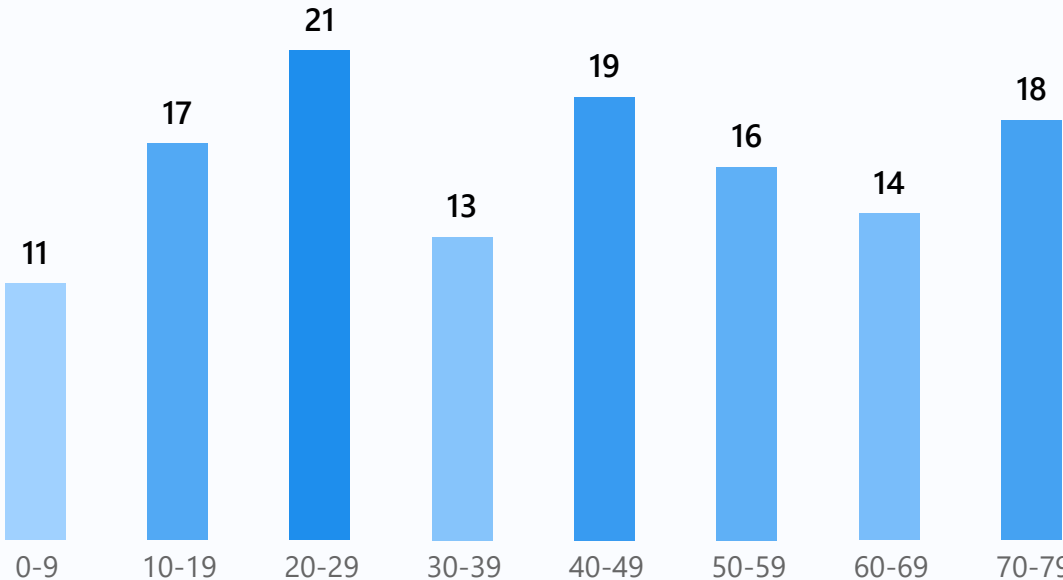
Key Takeaways

Patient Admission Status

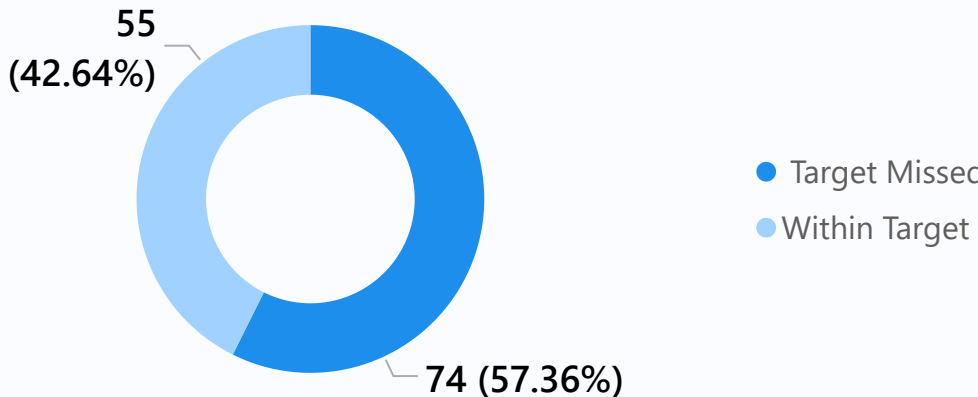
Admission Satus	Patients	% of Patients
Not Admitted	65	50.39%
Admitted	64	49.61%



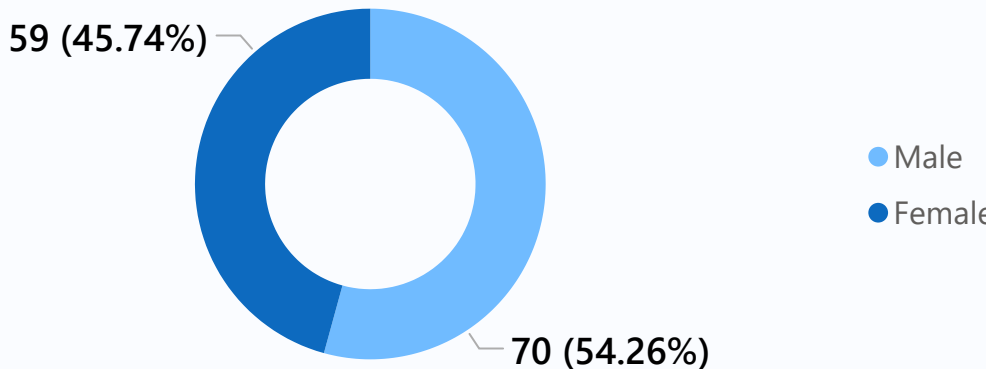
No of Patients by Age Group



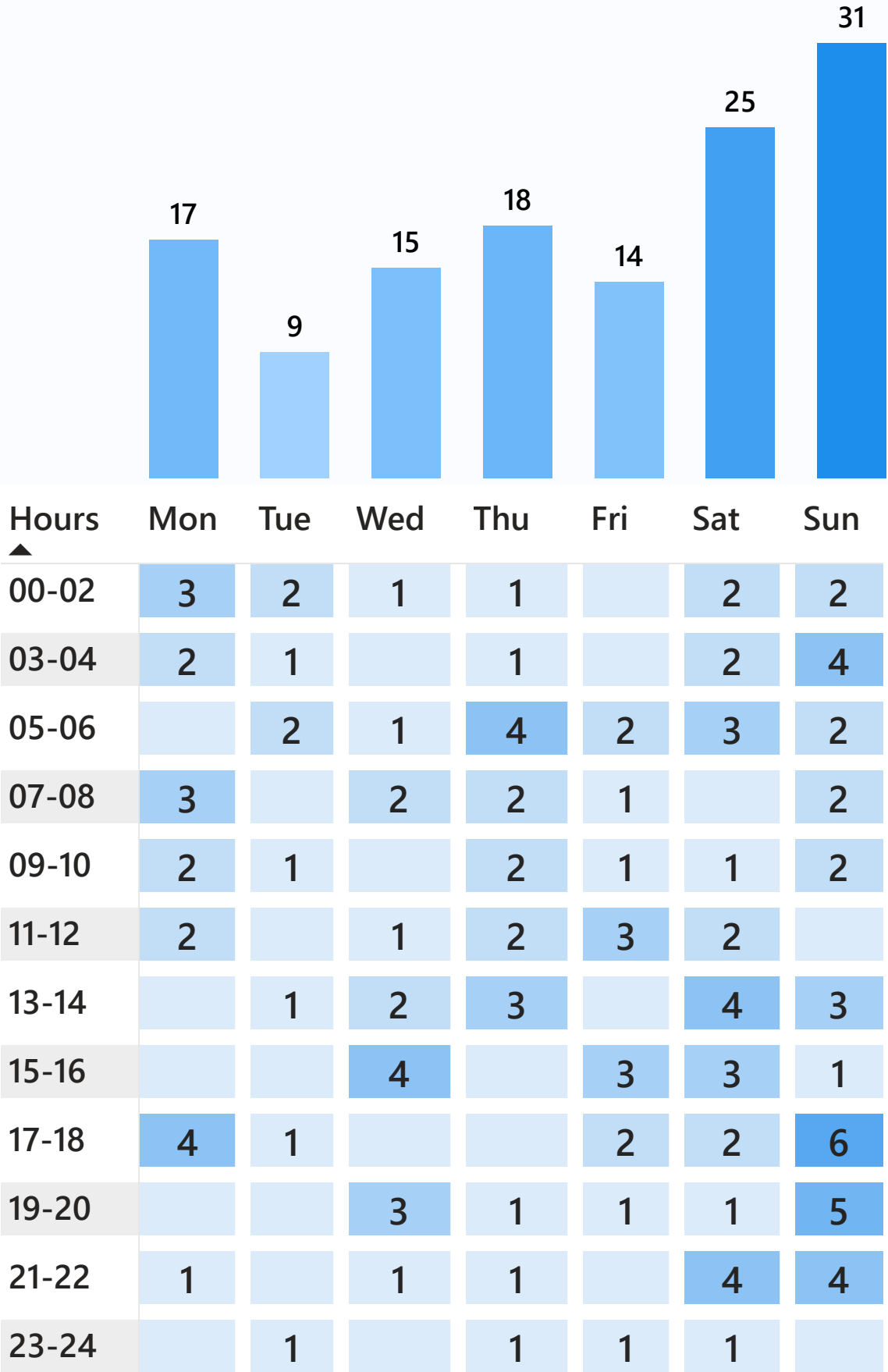
% of Patients Seen Within 30 Min



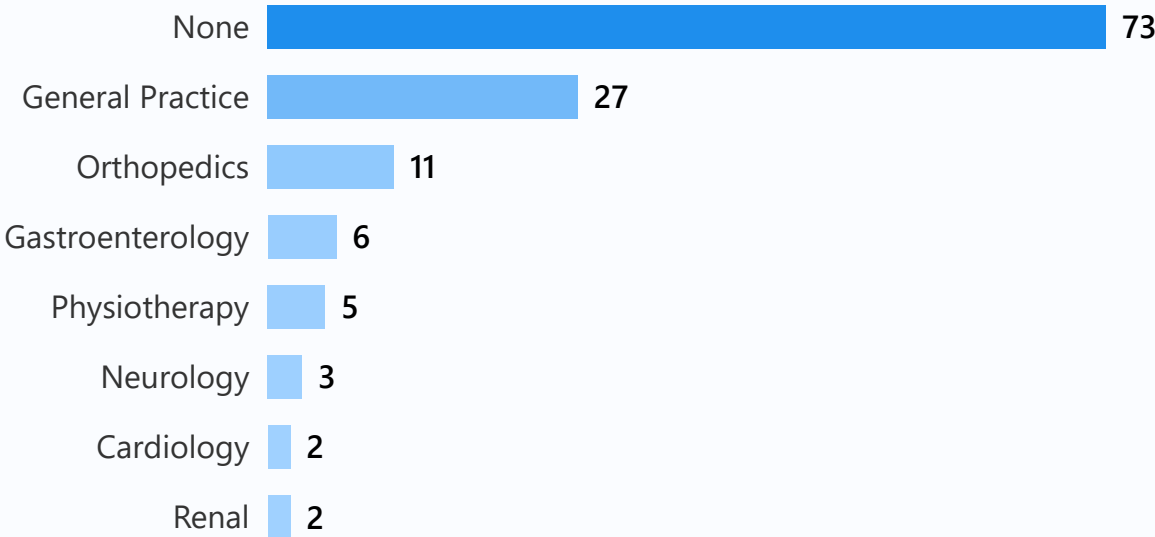
% of Patients By Gender



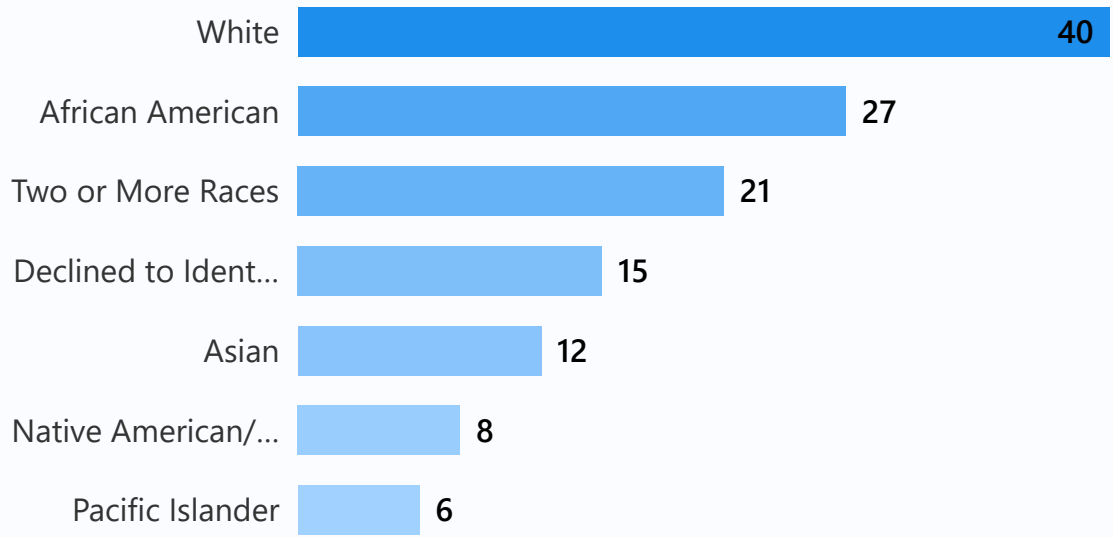
No of Patients by Day & Hour



No of Patients by Department Referral



No of Patients by Race





# HOSPITAL EMERGENCY ROOM DASHBOARD

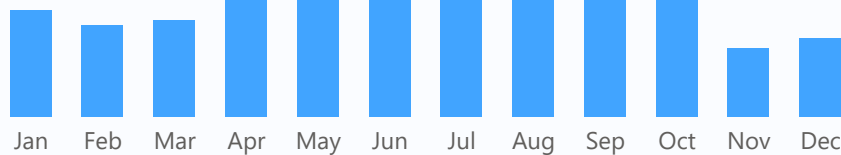
CONSOLIDAED VIEW

1/4/2023

10/30/2024

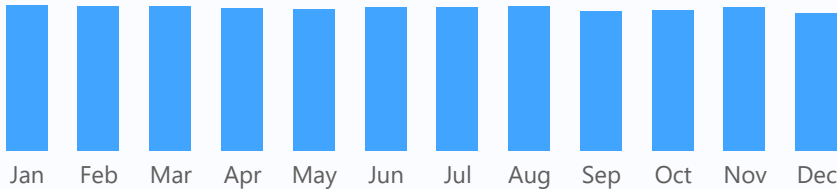
No. of Patients

8892



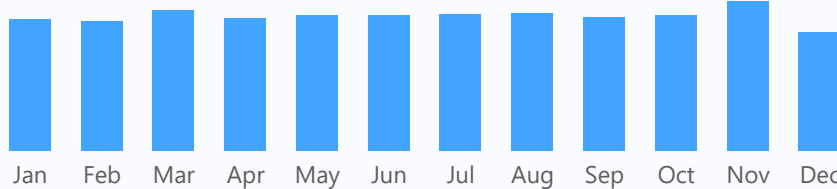
Avg Wait Time

35.2 Min



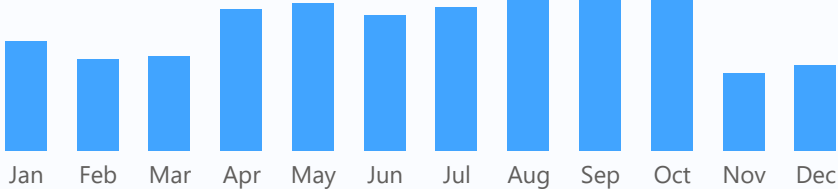
Patient Satisfaction Score

4.99



No. of Patients Referred

3692



Monthly View

Consolidated View

Patient Details

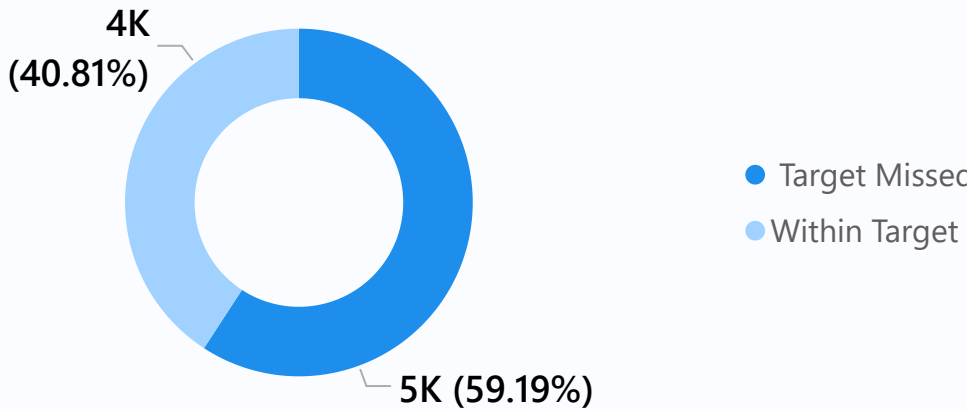
Key Takeaways

Patient Admission Status

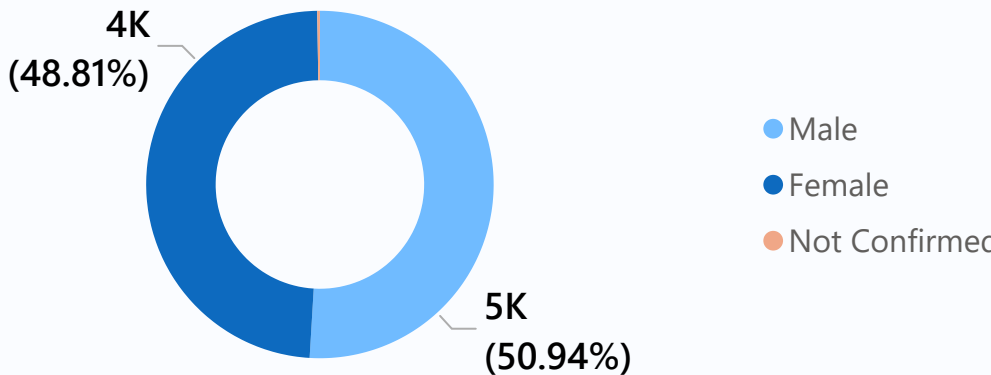
Admission Satus	Patients	% of Patients
Not Admitted	4449	50.03%
Admitted	4443	49.97%



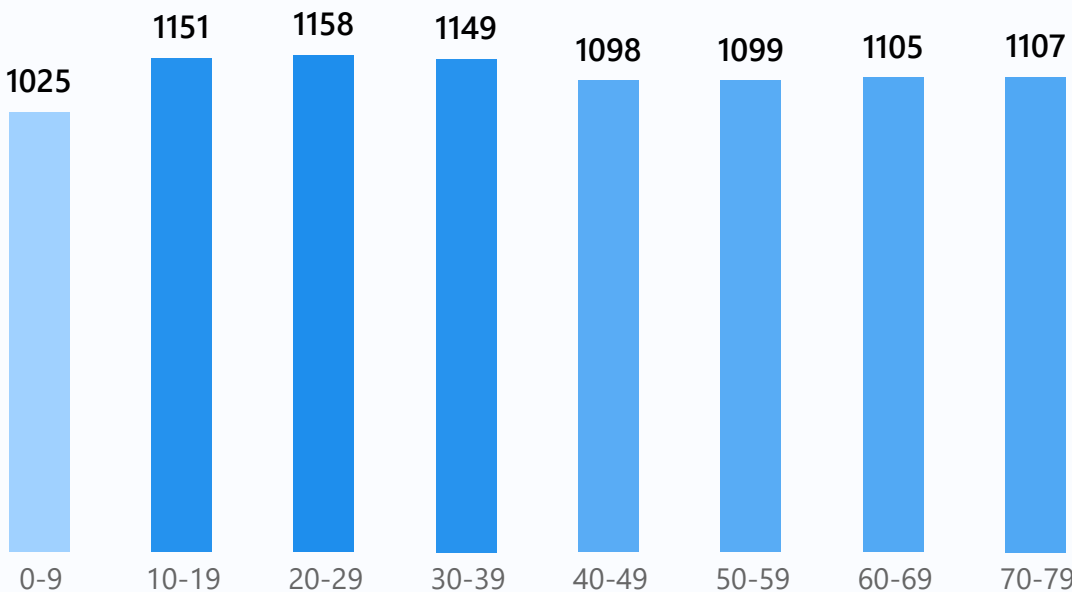
% of Patients Seen Within 30 Min



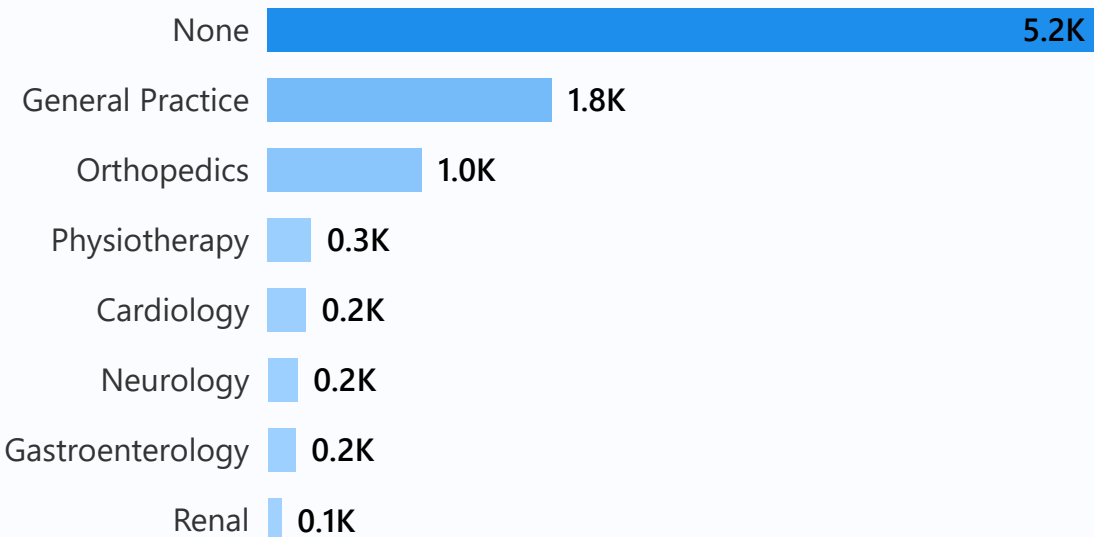
% of Patients By Gender



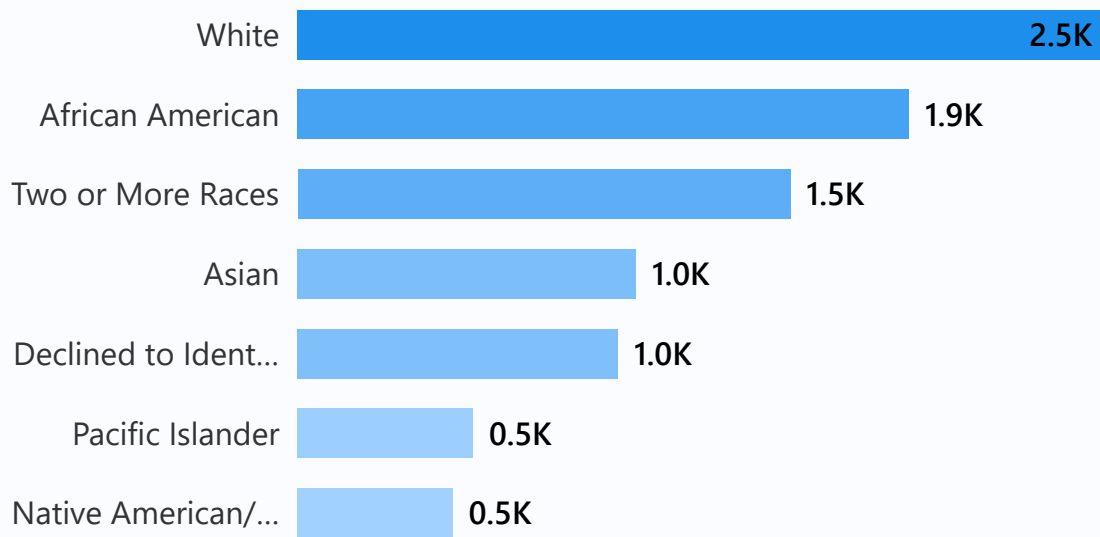
No of Patients by Age Group



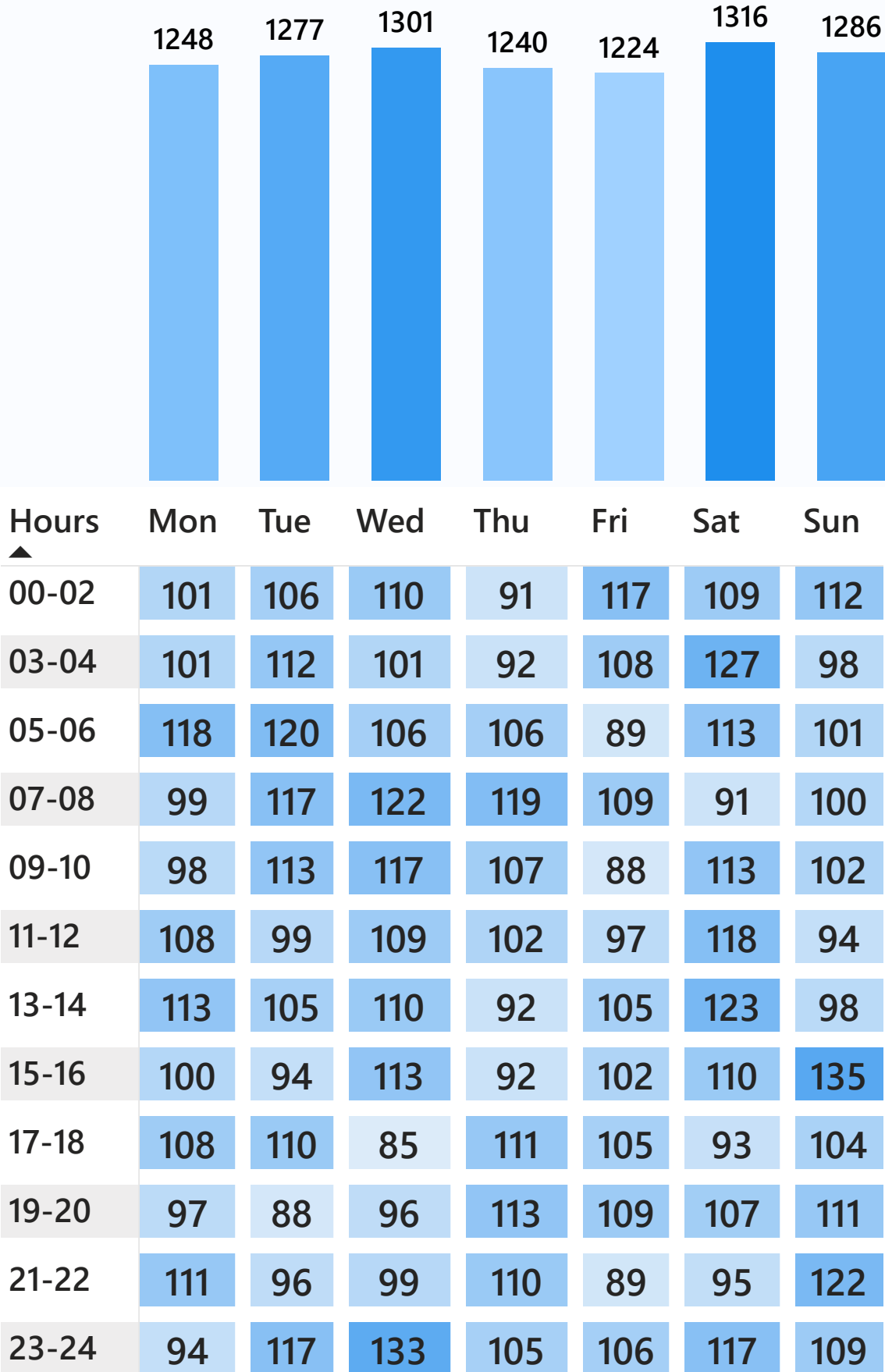
No of Patients by Department Referral



No of Patients by Race



No of Patients by Day & Hour



# HOSPITAL EMERGENCY ROOM DASHBOARD

## PATIENT DETAILS

1/4/2023



10/30/2024



Patient Id	Patient Name	Patient Gender	Patient Age	Patient Admin Date	Patient Race	Patient Waittime	Department Referral	Admission Satus
100-04-3993	M St Ange	Female	29	Tuesday, April 04, 2023	White	16	None	Not Admitted
100-17-5081	V Flicker	Male	67	Sunday, January 14, 2024	African American	60	None	Not Admitted
100-21-9648	W Marran	Female	39	Wednesday, January 17, 2024	Pacific Islander	22	None	Admitted
100-34-6753	B Paulus	Male	43	Monday, May 13, 2024	Pacific Islander	25	General Practice	Admitted
100-34-9587	U Lamburn	Male	20	Thursday, January 04, 2024	Declined to Identify	24	Neurology	Not Admitted
100-40-2709	O Cammack	Male	77	Monday, August 05, 2024	White	48	None	Not Admitted
100-66-0896	I Prickett	Male	2	Tuesday, March 26, 2024	African American	23	Orthopedics	Admitted
100-66-8222	F Mullane	Female	65	Saturday, December 23, 2023	Asian	17	General Practice	Not Admitted
100-67-1276	S Hallbird	Male	55	Saturday, March 11, 2023	White	11	Orthopedics	Admitted
100-70-0071	R Downham	Male	38	Sunday, January 14, 2024	African American	57	None	Not Admitted
100-72-5705	N Dudny	Female	60	Wednesday, June 19, 2024	African American	45	None	Admitted
100-74-3943	M Hallard	Female	3	Sunday, September 17, 2023	White	14	None	Admitted
100-74-5636	A Warwicker	Female	47	Tuesday, August 13, 2024	Declined to Identify	25	None	Not Admitted
100-79-0109	P Ulyatt	Female	19	Tuesday, February 27, 2024	Pacific Islander	36	Neurology	Admitted
100-81-9769	Y Moncaster	Male	28	Tuesday, September 03, 2024	White	59	None	Admitted
100-84-7203	K Ybarra	Female	37	Tuesday, June 13, 2023	White	55	None	Not Admitted
101-08-8798	L Willeson	Female	72	Wednesday, July 31, 2024	Two or More Races	48	None	Admitted
101-13-4808	V Gowdridge	Female	30	Tuesday, April 25, 2023	Declined to Identify	30	None	Admitted
101-35-3930	W Andreotti	Female	30	Wednesday, January 24, 2024	White	25	None	Admitted
101-35-7039	T Ganter	Male	26	Friday, August 02, 2024	White	56	General Practice	Admitted
101-38-5868	J Saddington	Male	14	Saturday, August 10, 2024	White	20	None	Admitted
101-50-7359	D Sabey	Female	50	Friday, October 13, 2023	White	56	None	Admitted
101-56-3319	M Kilduff	Female	44	Thursday, August 10, 2023	Asian	55	None	Admitted
101-60-5189	G Georger	Female	45	Monday, April 08, 2024	White	43	None	Not Admitted
101-63-3628	P Quest	Male	38	Saturday, July 29, 2023	Two or More Races	53	None	Not Admitted
101-66-4553	R Odd	Female	14	Saturday, March 30, 2024	Two or More Races	57	General Practice	Admitted
101-85-4810	R McBoyle	Female	74	Saturday, July 08, 2023	White	55	None	Admitted

Monthly View

Consolidated View

Patient Details

Key Takeaways



# HOSPITAL EMERGENCY ROOM DASHBOARD

## KEY TAKEAWAYS

### Descriptive Analysis (Jan 2023-Dec 2024)

The emergency room dataset, covering a period of 24 months, records of 9,216 unique patients.

#### Patient Wait Time & Satisfaction:

The average wait time was around **35 minutes**, showing room for improvement in managing patient flow. Patient satisfaction scored an average of **4.99 out of 10**, indicating moderate satisfaction and areas to enhance the patient experience.

#### Department Referrals:

A significant number of patients (5200) did not required referrals. Among those referred, the most common were **General Purpose (1840 cases)** and Orthopedics (995 Cases), followed by physiotherapy (276 Cases) and Cardiology (248 Cases).

#### Peak busy periods:

The busiest day were **Saturdays (1316 patients)**, Wednesdays (1301 Patients), and Sundays (1286 Patients). The busiest hours were 11AM, 7 PM, 01 PM, and 11 PM indicating need of ample staffing during these periods.

#### Patient Demographics:

Age Groups: Adults **(20-29 Years)** formed a large group **(1158 Patients)**, followed by young adults (10-19 Years) with 1151 Patients. Other significant groups included adults and middle aged as well (40-50 Years).

#### Race Distribution:

The largest racial group was **White (2571)**, followed by African American (1951), multi racial (1557), and Asian (1060) patients. A significant number of patients (1030) declined to identify their race.

#### Admission Patterns:

Nearly half of the patients **(4443) were admitted**, while the rest **(4449) were treated and released**.

#### Summary:

The data highlights high patient volumes, moderate satisfaction levels, and frequent referrals to General Practice and Orthopedics. The busiest times are on weekends and during late-night to early-morning hours. The patient population is diverse in terms of age and race, and admissions are almost equal to discharges. These insights can help improve staffing, resource allocation, and patient care in the emergency room.

Monthly View

Consolidated View

Patient Details

Key Takeaways