

# Credit Card Transaction Report

Revenue

55M

Interest Rate

8M

Amount

45M

Count

656K

Q4

Q3

Q2

Q1

Week\_Start\_Date

All

Low

Med

High

Silver

Blue

Gold

Platinum

F

M

Card_Category	Sum of Revenue	Sum of Total_Trans_Amt	Sum of Interest_Earned
---------------	----------------	------------------------	------------------------

Blue	4,61,39,397.74	36957875	64,95,887.74
------	----------------	----------	--------------

Gold	24,54,072.16	2024078	3,73,784.16
------	--------------	---------	-------------

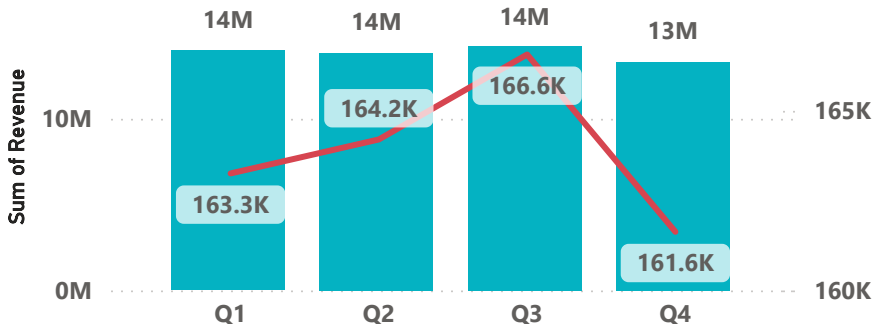
Platinum	11,35,608.05	953314	1,61,629.05
----------	--------------	--------	-------------

Silver	55,86,332.28	4586746	8,12,081.28
--------	--------------	---------	-------------

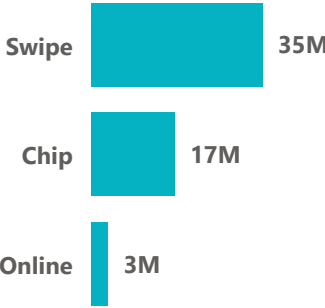
Total	5,53,15,410.23	44522013	78,43,382.23
-------	----------------	----------	--------------

Qtr Revenue and Total Trans Count

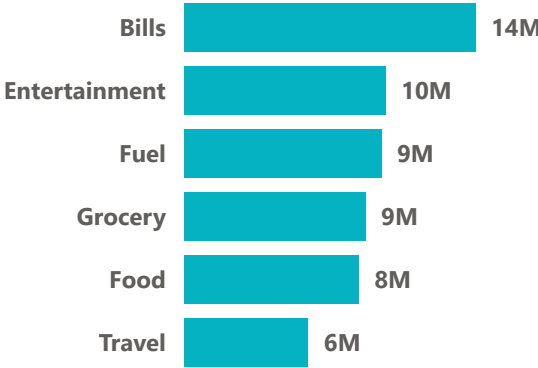
Sum of Revenue Sum of Total\_Trans\_Ct



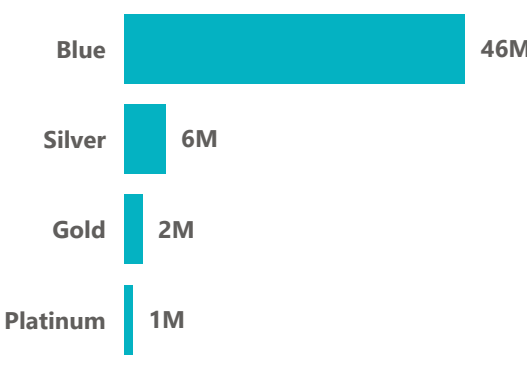
Revenue by Use



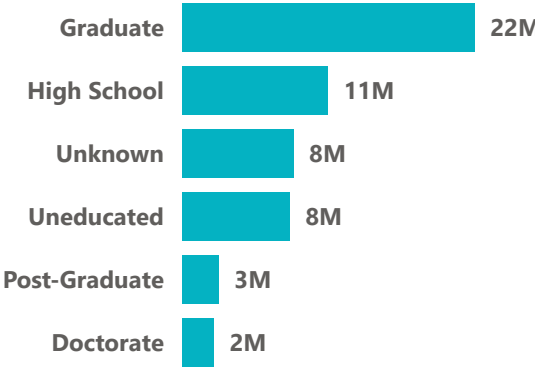
Revenue by Exp Type



Revenue by Card Category



Revenue by Education Level



Revenue by Customer Job

