

Hotel Reviews – Overview

Total Reviews

515212

Total Hotels

1492

Avg Reviewer Score

8.4

Expectation Gap

-0.1

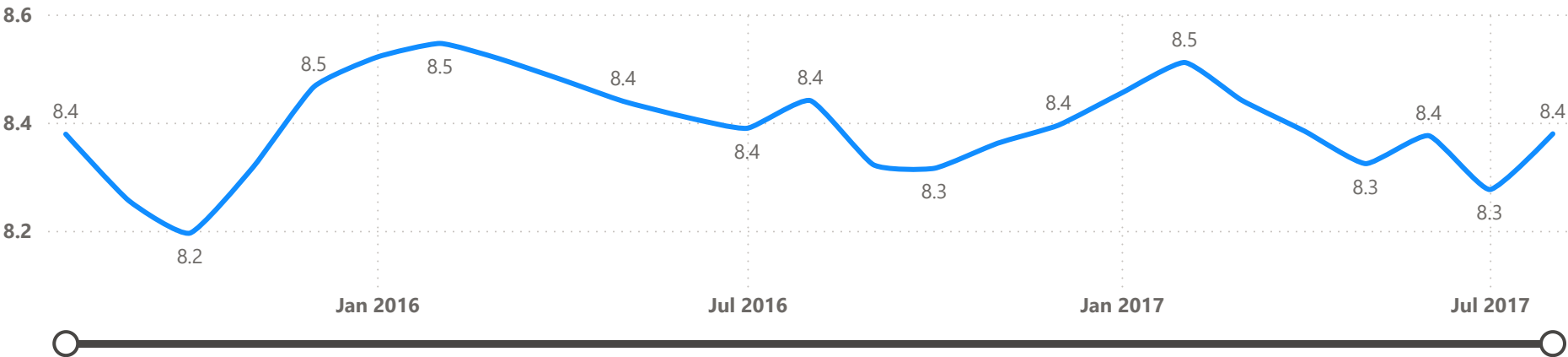
Year

> ☐ 2015

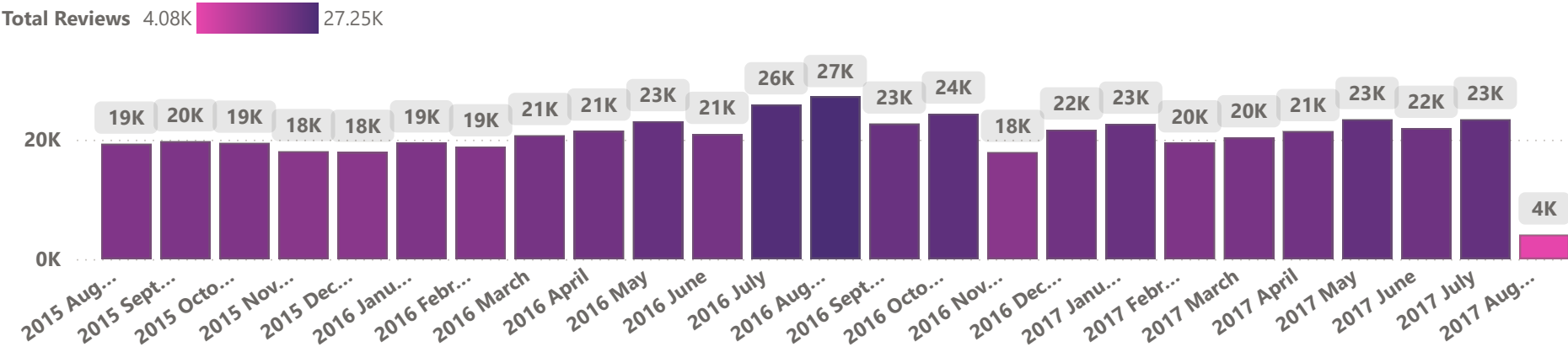
> ☐ 2016

> ☐ 2017

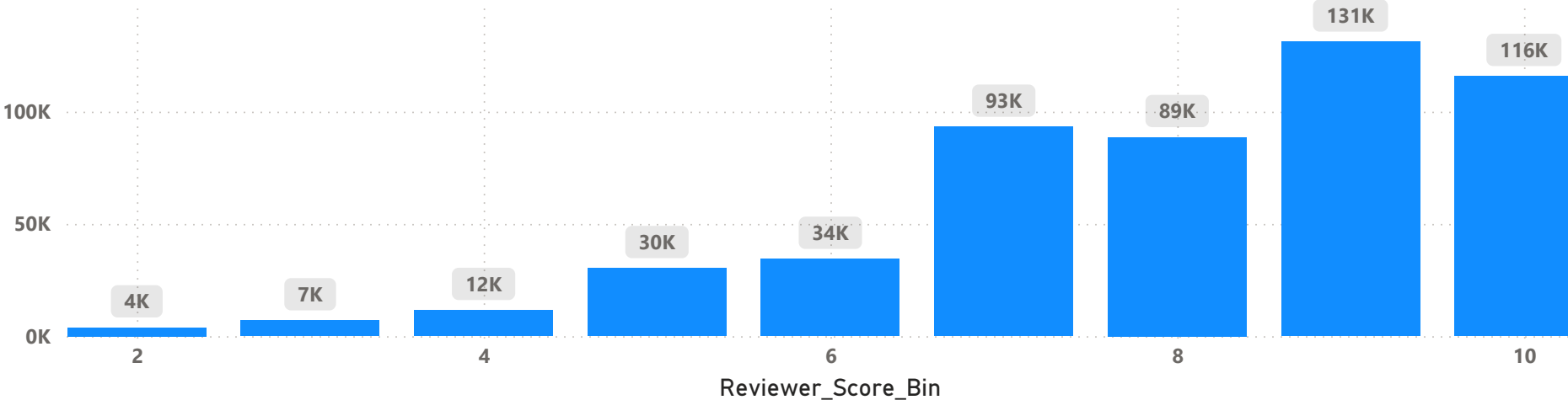
Avg Reviewer Score Over Time



Review Volume Over Time



Distribution of Reviewer Scores



Hotel Name

Search

☐ Select all

☐ 11 Cadogan Gardens

☐ 1K Hotel

☐ 25hours Hotel beim Museums...

☐ 41

☐ 45 Park Lane Dorchester Colle...

☐ 88 Studios

☐ 9Hotel Republique



Hotel Performance & Risk Analysis

Positive Reviews %

83.2%

Negative Reviews %

4.3%

Critical Risk Hotels

15

Inconsistent Hotels

47

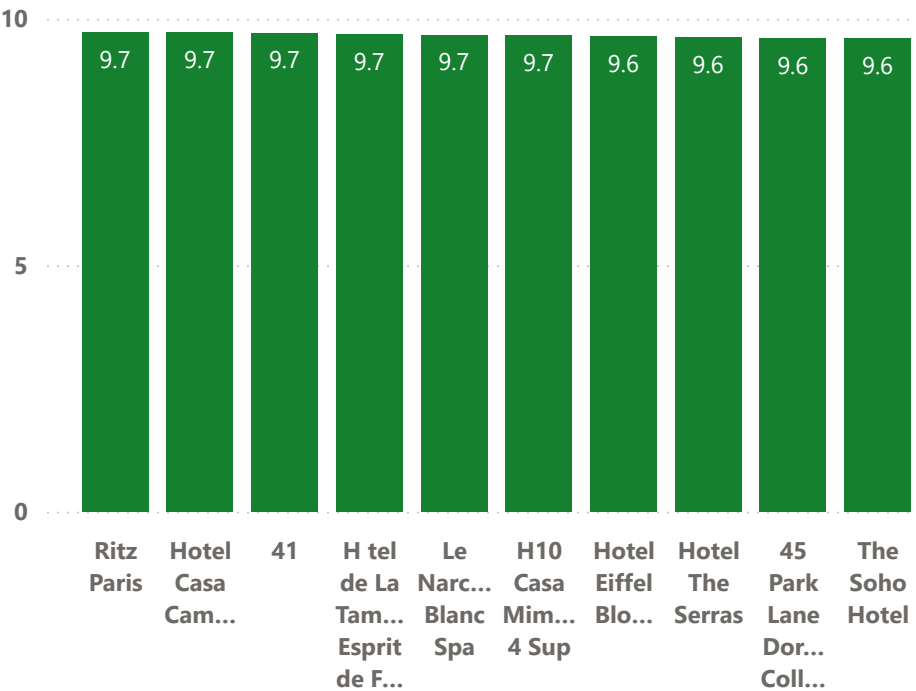
Year

> ☐ 2015

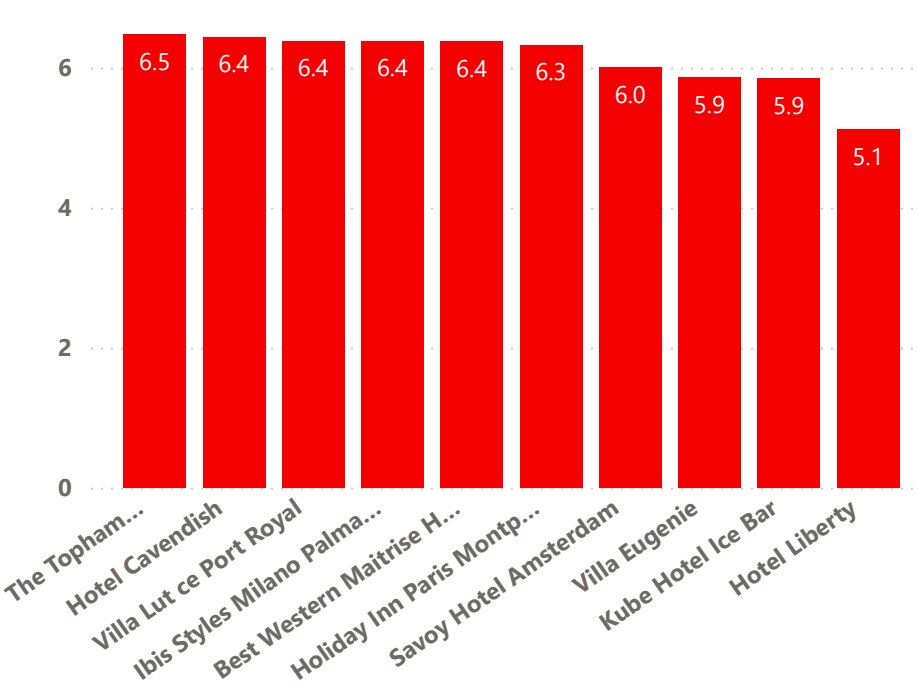
> ☐ 2016

> ☐ 2017

Top 10 Hotels by Avg Reviewer Score



Bottom 10 Hotels by Avg Reviewer Score



Hotel Name

Search

☐ Select all

☐ 11 Cadogan Gardens

☐ 1K Hotel

☐ 25hours Hotel beim Muse...

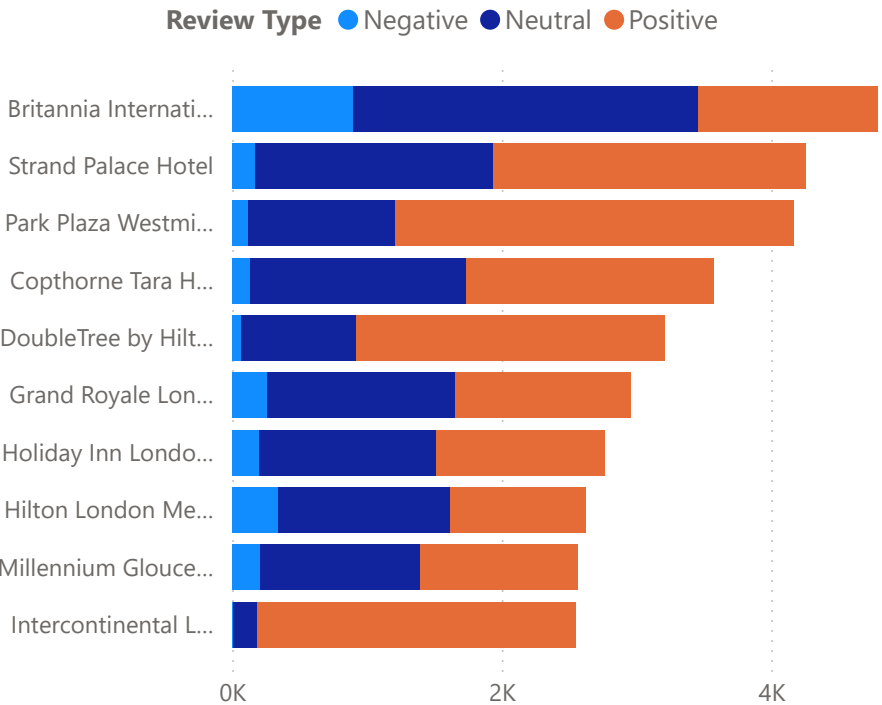
☐ 41

☐ 45 Park Lane Dorchester C...

☐ 88 Studios

☐ 9Hotel Republique


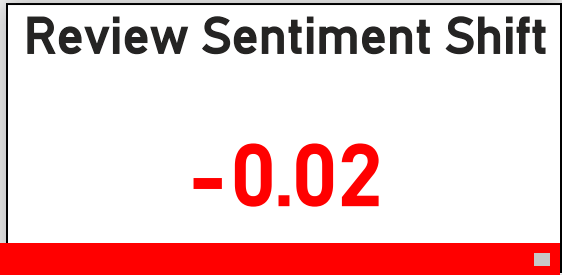
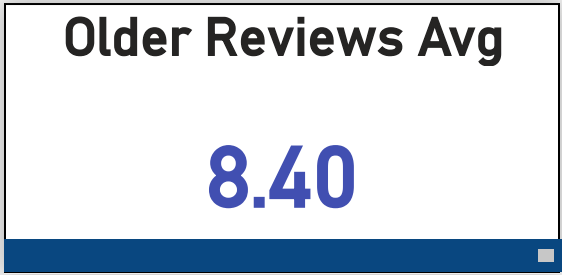
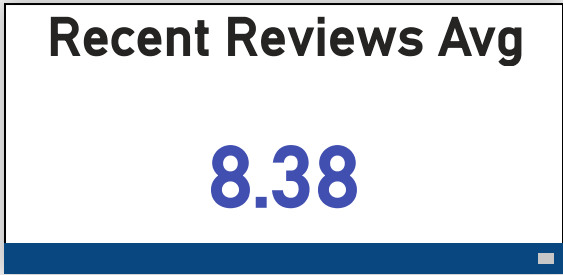
Review Mix by Hotel



Critical Risk Hotels

Hotel_Name	Avg Reviewer Score	Negative Reviews %	Score Std Dev
The Tophams Hotel	6.5	27.2%	2.11
Savoy Hotel Amsterdam	6.0	32.1%	1.99
Park Lane Mews Hotel	6.9	17.1%	1.91
Mokinba Hotels King	7.0	13.8%	1.92
London Elizabeth Hotel	7.0	15.7%	1.91
IH Hotels Milano Lorenteggio	6.7	19.6%	1.97
Idea Hotel Milano San Siro	6.6	22.1%	2.08
Hyatt Regency Paris Etoile	6.8	21.3%	2.11
Hotel Cavendish	6.4	22.6%	1.99
Total	6.7	20.3%	2.03

Guest Experience, Trends & Behavior Analysis



Year

☐ 2015

☐ 2016

☐ 2017

Hotel Name

☐ Select all

☐ 11 Cadogan Gardens

☐ 1K Hotel

☐ 25hours Hotel beim ...

☐ 41

☐ 45 Park Lane Dorches...

☐ 88 Studios

☐ 9Hotel Republique

